







SOLUTIONS FOR THE INTERNET OF THINGS

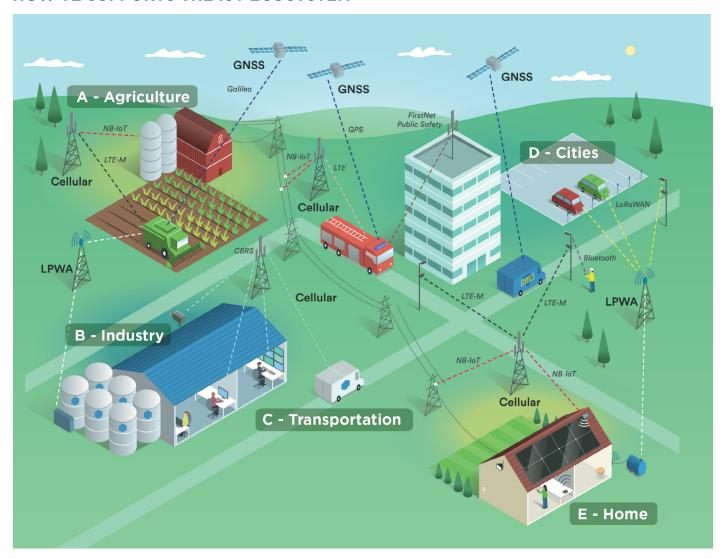
Quick Reference Guide

Engineering a more connected future of everything with a broad portfolio of industry-leading antennas and connectors, supporting multi-frequency applications for some of today's most ambitious IoT designs

THE INTERNET OF THINGS: CONNECTING THE FUTURE OF EVERYTHING

In every industry and in every application, wireless connectivity is the business-critical upgrade driving the world's cutting edge products and services. In retail, smart metering, remote monitoring, transportation, public safety, and everything in between, getting data to the cloud and enabling sense and control on the ground is critical to satisfying customer demand and enabling smarter products that produce previously-impossible results. The right IoT solutions are critical to robust, cutting-edge next generation products that perform reliably in the field. TE Connectivity's (TE) expanded line of antennas and connectors are enabling new possibilities, driving us towards a more connected future of everything.

HOW TE SUPPORTS THE IOT ECOSYSTEM



A - AGRICULTURE

- Smart Farming
- Smart Tracking
- Environmental Monitoring

B - INDUSTRY

- Warehouse Automation
- Mobile Robotics
- Inventory Management

C-TRANSPORTATION

- Fleet Telematics
- Public Safety
- Electric Vehicle Charging

D - CITIES

- Smart Buildings
- Smart Health
- <u>Smart Surveillance</u> Connected Home

E - HOME

- Smart Meters
- Home Security

TE RF IMPLEMENTATION SUPPORT

TE has designed, produced, sold, and shipped over 1 billion antennas globally and is one of the largest suppliers of IoT antennas in the world. TE can provide advanced antenna solutions for most wireless devices, with many combinations to address customer required features. Our antenna designs can accommodate a broad range of frequency bands for operation on network in both regional and global markets.

- Customer project baseline evaluation
- Tuning of standard antenna solution
- · Custom specific antenna solution
- Throughput, efficiency, and coexistence optimization
- · Active and passive antenna performance
- · Radiation pattern/SAR optimization
- · Design for manufacturing
- World-class fully-integrated manufacturing capabilities



MEETING THE COMPONENT REQUIREMENTS OF IOT END DEVICES

TE offers products and expertise to help meet challenging and varied requirements. As TE evolves existing products and develops new ones to support the Internet of Things, we consider:



Durability

- Mating Cycles
- · Reliable/Tested
- High Efficiency



Modular Designs

- Footprint/Position Range
- · Density Options
- Mounting/Mating Options
- Connector and Cable Options



High Data Rate, Bandwidth, and Power

- Widest Single Range Connectors
- Various Connector Power Options
- Efficient and Reliable Antennas in Multiple Frequencies



Miniaturization

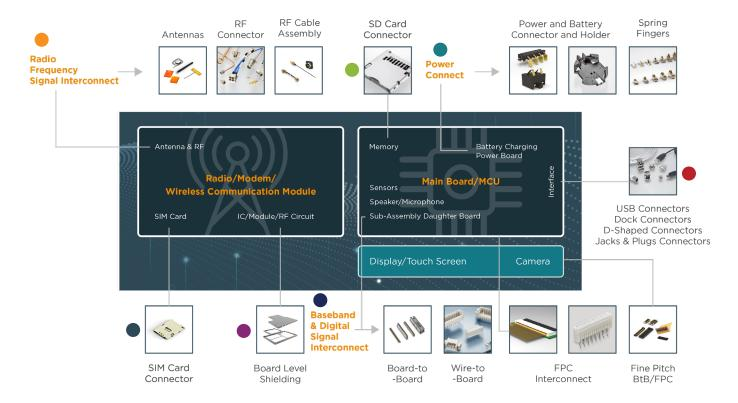
- Fine Pitch & Low-Profile Connectors
- Scalable & Light-Weight
- Custom Designed or Off the Shelf Antennas



EMI/Grounding

- · Customizable & Scalable
- Your Operator in Mind with a Wide Working Range
- Antennas with On and Off-Ground Options

TE COMPONENTS SUPPORTING IOT END DEVICES



Radio Frequency Signal Interconnect

- Bluetooth Antennas
- <u>Cellular Antennas</u>
- ISM, LPWAN, LoRa Antennas
- GPS, GNSS Antennas
- Outdoor Antennas
- Public Safety Antennas
- RFID Antennas
- Vehicle Antennas
- Wi-Fi Antennas
- Custom Antenna Designs
- RF Connectors
- Micro Coaxial Connectors & Cable Assembles

SIM Card

- SIM Card Connector
- IC/Module/RF Circuit
 - Board Level Shielding

Power Connect

- Power and Battery Connector & Holder
- Spring Fingers

Memory

• SD Card Connector

Baseband & Digital Signal Interconnect

- Board-to-Board Connectors
- Wire-to-Board Connectors
- FPC Interconnect
- Fine Pitch Board-to-Board/ Board-to-FPC

Interface

- Dock Connectors
- <u>D-Shaped Connectors</u>
- Jacks & Plugs Connectors
- USB Connectors

EXAMPLE TE COMPONENTS SUPPORTING IOT END DEVICES



Low Profile Omni Antennas

- 5G PHANTOM antenna
- Global cellular coverage
- IP67
- Ground plane independent
- Rugged, robust construction

Indoor/Outdoor Blade Omni Antennas

- 4G/5G
- 617-7125 MHz
- IP67 and non-rated configurations
- Ruggedized to support high shock, vibration, and humidity
- Hinged/swivel connection

Trigger Multiport Antennas

- 3G/4G/5G/ISM/CBRS, Wi-Fi, GNSS
- Ideal for vehicle under-dash locations
- Multiple port configurations
- Improved signal received power and quality
- IP67

VIEW OUR FULL PORTFOLIO OF ANTENNA SOLUTIONS >

TE SOLUTIONS FOR THE INTERNET OF THINGS

Across industries, TE Connectivity provides safe, sustainable, and efficient connector and antenna solutions along with implementation and optimization services to enable a more connected world. The Internet of Things links end devices and access points to everyday settings and tasks that help individuals, businesses, and potentially whole societies live in a smarter and more comfortable way. Below are just a few IoT products from our extensive portfolio.

For the full selection, visit www.te.com/iot

RF CONNECTORS

FEATURES

- Transmit analog signals while minimizing RF signal losses
- Available in small sizes, with tight tolerance electrical characteristics
- Rugged materials manufactured to withstand high use in harsh environments
- Includes MIL-standard connectors qualified for M39012. M55339, M83517

ORDERING INFORMATION

Description	Max Frequency	Part Number
Right Angle Through Hole SMA Jack	18 GHz	5-1814400-2
Right Angle Cable Mount SMB Plug for RG174/RG188/RG316 Cable	4 GHz	414002-2
Right Angle Through Hole BNC Jack with Bulkhead	4 GHz	<u>5415025-1</u>



MICRO COAXIAL CONNECTORS AND CABLES

FEATURES

- Suited for applications requiring high density and reliability in a reduced size
- Excellent RF performance up to 6 GHz
- Wide range of coaxial cable connector configurations

Description	Max Frequency	Part Number
UMCC Gen I Receptacle	9 GHz	2337019-1
RF Switch	11 GHz	2081956-1
SMA to UMCC Gen I Cable Assembly 100 mm length	9 GHz	2016692-2




INTERNAL/EMBEDDED ANTENNAS

FEATURES

- Cellular 5G NR, LPWA/mMTC, NB-IoT, LTE-M, LoRaWAN, Sigfox, WLAN/Wi-Fi, 2.4 GHz ISM, Bluetooth, GNSS L1+L2+L5, UWB, and more
- Different antenna mounts including: surface mount, through-hole mount, adhesive mount, connector mount
- More than 300 standard internal antenna SKUs available for fast sample testing
- Custom solutions available with high-performance, low-profile options to address customer needs

ORDERING INFORMATION

Description	Part Number
FPC Adhesive Antenna, 617-7125 MHz, Cellular, GNSS, Wi-Fi 6E	2108921-2
Wi-Fi 6E Triple Band on Board Antenna	<u>2118908-2</u>
GNSS Ceramic Patch Antenna	<u>2108844-1</u>



EXTERNAL ANTENNAS

FEATURES

- Batons, blades, whips, pucks, panels, domes, yagis, vehicle fins, ceiling mounts, and more form factors available
- Cellular, Wi-Fi, Bluetooth, ISM, LoRaWAN, GNSS, and many more frequencies available
- High reliability: high performance, rugged packages with extensive environmental testing
- Various connector options available for broad compatibility

ORDERING INFORMATION

Description	Part Number
5G Outdoor Swivel Blade Dipole, 617-7125 MHz, IP67, SMA male	DBA6171C3-BSMAM
5G Capitalize PHANTOM, no ground plane required, 617-7125 MHz, IP67, Type N female	FTRA6171M6PBN-001
Broadband Panel-Mount Puck, ground plane independent, 410-5925MHz, SMA male	ANT-5GW-SPS1-1



EASILY FIND THE ANTENNA THAT FITS YOUR NEED WITH OUR NEW ANTENNA SELECTOR



CUSTOM ANTENNAS

FEATURES

- Options for customization of off the shelf products including: connector, cable, frequency, etc.
- Laser direct structuring (LDS) antennas can be designed around existing components or structures to save space in the device and still provide a 3D antenna for enhanced performance
- Customer logo printed/embossed on antenna





Looking for a custom antenna solution or expert support in finding the right antenna for your design?

SUBMIT A REQUEST NOW

FPC CONNECTORS

FEATURES

- Highly suited for miniaturized applications
- Allows for cable routing that can bend and twist
- · No tooling required
- Variety of centerline spacing options

ORDERING INFORMATION

Description	Pin Count	Part Number
Back flip / Dual contact .5 mm	10	<u>1-2328702-0</u>
Back flip .3 mm	13	<u>1-2328724-3</u>
Front flip .25 mm	14	1-2040832-4



AMPLIMITE D-SUB CONNECTORS

FEATURES

- Designed to offer robust connection in a wide range of applications
- Board-to-board and cable-to-board connector variants
- Low profile allows high density contacts needed in IoT applications
- Available in shielded variants

Description	Pin Count	Part Number
Receptacle, Board-to-Board	25	<u>2-5747708-0</u>
Receptacle, Cable-to-Board	68	5786555-7
Plug, Cable-to-Cable	9	205204-4



WIRE-TO-BOARD CONNECTORS (AMP CT, AMP MINI CT, AMP MICRO CT CONNECTORS)

FEATURES

- 2 kinds of termination methods: IDC, Crimp
- Discrete wire interconnect
- Circuits range from 2-25 single row, 8-40 dual row

ORDERING INFORMATION

Description	Pin Count	Part Number
2.0mm AMT CT T/H Vertical Box Header (8 Position)	8	<u>292132-8</u>
1.5mm AMP Mini CT SMT Inverted Thru-Board Assembly (6 Position)	6	2106091-5
1.2mm AMP Micro CT Header Assembly (4 Position)	4	2355091-4



HIGH PERFORMANCE INTERCONNECTS (HPI)

FEATURES

- Addresses the needs of low-profile applications that require a reliable, secure wire-to-board signal or low-power connection
- Locking feature strengthens the mating connection and comes with tactile click feedback when mating
- Cost-effective, industry standard design

ORDERING INFORMATION

Description	Position	Part Number
1mm Locking HPI Housing	4	2367198-4
2mm Right Angle HPI Header	6	<u>440055-6</u>
2mm Vertical HPI Header	4	<u>1775470-4</u>



MODULAR JACK CONNECTORS

FEATURES

- Engineered to make secure input/output connections
- Compact, one-piece construction, with preloaded contacts, providing a space-saving, quick-to-install solution

Description	Category	Part Number
RJ45 Connector	CAT 5	<u>6116075-1</u>
RJ point five Connector	CAT 5e	<u>2170129-1</u>
RJ45 Connector	CAT 6	<u>5556416-1</u>



RIBBON CONNECTORS

FEATURES

- Offers quicker, sturdy connections without stripping or prepping wires
- Used to make transition between ribbon cable and PCB circuitry
- Available with mass termination capabilities and several centerline options

ORDERING INFORMATION

Description	Polarization	Part Number
Cable attached 10 position	Center	<u>5499922-1</u>
Board attached 16 position	Dual	<u>5103308-5</u>
Wire-to-board 26 position	Free	<u>1-746610-6</u>




SIM CARD CONNECTORS

FEATURES

- · Optimized for reliability
- Pre-loaded contacts and spherical contact points improve normal force
- Design freedom, with many products scalable in height within the same form factor

ORDERING INFORMATION

Description	Polarization	Part Number
Mini SIM card connector (2FF)	Push-push	<u>1981959-1</u>
Micro SIM card connector (3FF)	Push-pull	<u>2199337-5</u>
Nano SIM (4FF)	Push-pull	2336582-1



SPRING FINGERS

FEATURES

- Used for grounding between a device and PCB
- Provides shielding for anything that can cause vibrations within a device (motors, speakers, microphones)
- Cost-effective solution, requiring limited space

Description	Uncompressed Height	Part Number
Ultra-Small, C-Clip	1.15 mm	2329497-2
High Current, Pre-loaded, C-Clip	2.4 mm	2286211-3
Uncompressed Height, C-Clip	5 mm	440423-1




COIN BATTERY HOLDERS

FEATURES

- Helps improve button battery assembly process
- Easier to use, providing sturdy connection between battery & PCB
- Wide range of applications

ORDERING INFORMATION

Description	PCB mount direction	Diameter	Part Number
Coin battery holder for CR2032	Horizontal	20 mm	796136-1
Coin battery holder for CR2032	Vertical	23 mm	1775485-1
Stamped metal coin battery holder for CR2032 and CR2025	Horizontal	23 mm	BAT-HLD- 001-TR



USB TYPE-C CONNECTORS

FEATURES

- Provide one interconnect solution for data, power, and A/V
- Enhanced board retention features for added durability
- IPX waterproof and IPX4 splash proof options available
- Save valuable real estate, with one of the smallest dual row SMT footprints

ORDERING INFORMATION

Description	Board Mount	Part Number
USB 3.1 Receptacle on Board Dual Row SMT, IPX8	Тор	2305018-2
USB 3.1 Receptacle Offset 0.65mm Dual Row SMT, Splash Proof	Mid Mount	2295018-2
USB 4.0 Gen3 Mid PCB Mount Receptacle	Bottom	2385692-1

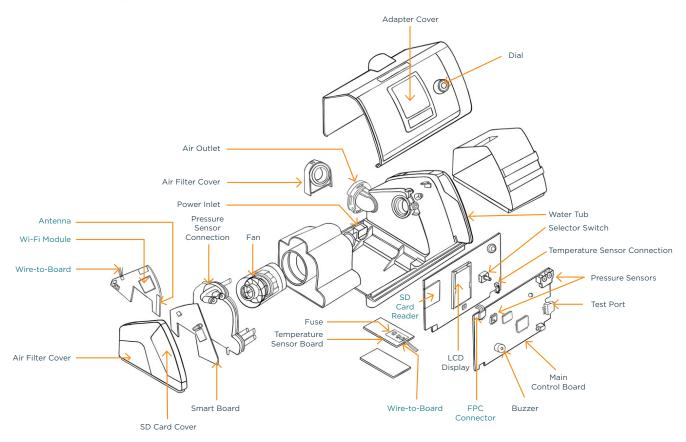


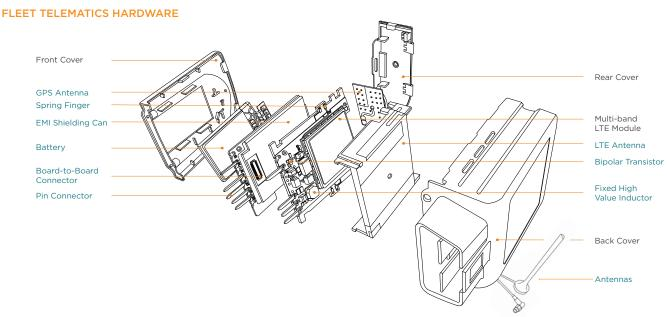
TE offers a complete family of board mount receptacles, including various orientations and PCB mounting styles. Click <u>here</u> to see our full portfolio of solutions.

TE SOLUTIONS FOR IOT DEVICES

Across a range of devices from smart metering and smart buildings to fleet telematics and medical devices, TE antennas, connectors, and components help deliver performance, functionality, and long operational lifetimes in harsh environments. Below are just a few examples of how our products are incorporated into device designs.

SMART HEALTH DEVICES





WHY PARTNER WITH TE?



Our history in design engineering, global manufacturing prowess, materials science expertise and signal integrity analysis are benefits that contribute to the value of partnering with us. At TE, we view our role of consultant as a trusted advisor, who helps to bring value to our customers through innovative and customized solutions.



Partnerships that Enhance Innovation

We collaborate with customers and peers to support the development of new technologies.



Solutions for High Performance

Our products can support high-speed, energy-efficiency, and miniaturization in cloud, IoT end point and edge markets.



Faster, Flexible Service

TE's manufacturing and value-added support deliver top quality, highly efficient products to meet dynamic design cycles.



End-to-End Connectivity

TE offers a broad range of product options across data communications and IoT applications, giving customers the opportunity to consolidate their supplier base.



Sustainable Partnership

TE's engineering and manufacturing expertise, combined with our global footprint provides one of the largest connectivity and sensor portfolios.

te.com/iot

TE, TE Connectivity, TE Connectivity (logo), TE (logo), AMP, AMPLIMITE, PHANTOM, and RJ point five are trademarks owned or licensed by the TE Connectivity Ltd. family of companies. All other logos, products and/or company names referred to herein might be trademarks of their respective owners.

The information given herein, including drawings, illustrations and schematics which are intended for illustration purposes only, is believed to be reliable. However, TE Connectivity makes no warranties as to its accuracy or completeness and disclaims any liability in connection with its use. TE Connectivity's obligations shall only be as set forth in TE Connectivity's Standard Terms and Conditions of Sale for this product and in no case will TE Connectivity be liable for any incidental, indirect or consequential damages arising out of the sale, resale, use or misuse of the product. Users of TE Connectivity products should make their own evaluation to determine the suitability of each such product for the specific application.

©2023 TE Connectivity. All Rights Reserved.

07/23 Original

TE Technical Support Center

1.800.522.6752 USA: 1.905.475.6222 Canada: 52.0.55.1106.0800 Mexico: Latin/S. America: 54 0 11 4733 2200 Germany: 49.0.6251.133.1999 UK: 44.0.800.267666 France: 33.0.1.3420.8686 Netherlands: 31.0.73.6246.999 China: 86.0.400.820.6015

