


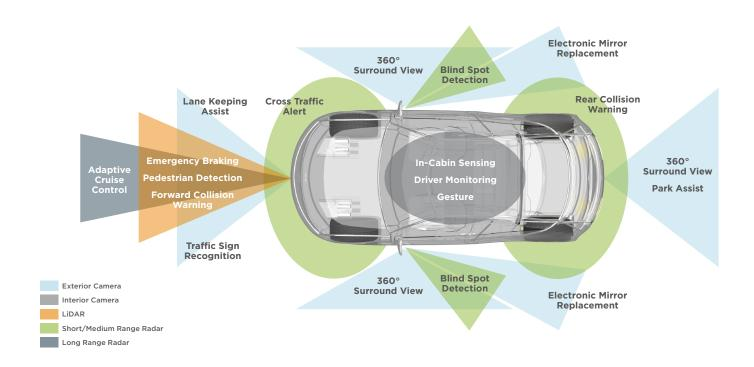
COAXIAL CONNECTIVITY SOLUTIONS FOR AUTOMOTIVE CAMERAS



Compared to LiDAR (Light Detection and Ranging) and RADAR (Radio Detection and Ranging), cameras offer a number of advantages such as being able to see colors, making them an excellent solution for environmental interpretation. They can also be deployed as a stereo vision system or in conjunction with LiDAR and RADAR for advanced driver assistance applications that provide accurate information about objects' distance and speed. Applications include surround view, lane departure warning, adaptive cruise control, blind spot recognition and smart cameras that recognize the environment.

Increased ADAS (Advanced Driver Assistant Systems) safety levels, including increasing vehicle automation, is driving the need for advanced camera capabilities with higher resolution and frame rates. This leads to an increased amount of data that must be reliably transmitted from the ADAS system, including the camera itself, to the signal-processing control unit.

To meet these increasing demands, TE Connectivity (TE) offers an innovative broadband coaxial connector portfolio that is precisely tailored to the requirements of next-generation automotive camera systems.



Coaxial Connectivity Solutions for Automotive Cameras

The safety relevance of camera modules presents specific requirements and challenges in relation to data connectivity performance, robustness and reliability.

TE Connectivity offers a comprehensive portfolio of broadband coaxial camera connectivity solutions covering the requirements of almost all automotive cameras available on the market.

Floating Header Solutions

Our standard floating connectors support high-end 8-12 megapixel cameras with frame rates of 30-60 frames per second (fps). They combine compact design with high bandwidth and a high-level misalignment compensation.*

We offer 2-piece HD connectors that support a bandwidth of $6\,\mathrm{GHz}$ and beyond providing misalignment compensation of $\pm\,0.5\,\mathrm{mm}$ in all directions.

The 2-piece floating solution is designed for very low normal insertion forces to the PCB and is therefore an excellent solution for a one-PCB camera design, with an imaging sensor positioned opposite the floating header.

* Further compact solutions for specific assembly space requirements are available on request

2-Piece Floating Header Solution



- \bullet Misalignment compensation of ± 0.5 mm in all dimensions
- 6 GHz for HD camera systems
- Customizable housing including press-fit and over-moulded options
- Choice of FAKRA, MATE-AX or TMF interconnection system interfaces
- High sealing class: Up to IP6K9K

Fixed Header Solutions

Our fixed header solutions combine outstanding RF and EMI EMI performance. The header is soldered directly to the PCB and, with the availability of SMT (Surface Mounted Technology) and through-hole (TH) variants, are highly suited to both single or multi-PCB cameras.

In addition, optimal EMI shielding can be warranted with a spring-loaded connection between the connector grounding to a metal camera housing.



- Non-floating design
- · SMT or TH variant available
- · Excellent signal integrity and shielding
- Optional spring-loaded GND connection
- Choice of interfaces
 (FAKRA interconnection system or MATE-AX interconnection system)
- High sealing class: IP6K9K

Overview

Our solution variants are customizable and adaptable for a perfect fit to your camera module, including: length; interface (FAKRA interconnection system or MATE-AX interconnection system) or PCB mounting technology (surface-mounted, through-hole or solderless).

Connectors' interfaces are interchangeable between FAKRA interconnection system and TE's MATE-AX interconnection system and are available with 180° and 90° mounting direction.

In addition to an outer sealing, variants feature an inner sealing for water proofing IP6K9K.

TE Connectivity's Coaxial Connectivity Solutions at a Glance

- Floating and fixed header solutions
- Single and multi-PCB support
- \bullet High-level of misalignment compensation: ± 0.5 mm in all directions for floating solutions
- Highly compact design
- · Broadband connectivity to support 8-12 megapixel HD cameras with up to 60 frames per second
- Water resistant of IP6K9K
- Support the current and next-generation automotive coaxial SerDes protocols
- Supports phantom power supply
- Compatible to metal and plastic camera housings

· Non-floating design TH variant available (SMT potential in the future) 1P Fixed • Excellent signal integrity and shielding Camera • Optional spring-loaded GND connection 2278742 Choice of interface (FAKRA or Mini coaxial Connector connectors) • RF performance up to 6 GHz • High sealing class: IP6K9K on request 2380000 • RF performance up to 6 GHz • VSWR: < 1.6 up to 6 GHz IP6K9K dust and water protection High pressure air leak rate: ≤0.1cc/min 2P Fixed Air pressure 200±10Kpa, Camera Charge time 5s, Keep balance time 10s, Test time 15s 180 deg pigtail Connector Operating temperature: -40°C to +105°C • Vertical compensation of up to ±0.50mm • TH and SMT variant available 2338810 • RF performance up to 6 GHz • IP6K9K dust and water protection Operating temperature: -40°C 2P Floating to 125°C Camera x- and y-axial floating range of up to ±0.50mm Connector Vertical compensation of up to ±0.50mm 2419500 VSWR: < 1.6 up to 6 GHz • Surface mount - single side PCB usage Choice of FAKRA, MATE-AX, TMF harness-side interface 2397117 • Low overall height of 5.1 mm Coax • Compatible to standard RG174 cable type

Insulation Displacement Connector (IDC)



- Simple, fully automatable mating process due to novel coaxial IDC technology
- VSWR: < 1.6 up to 6 GHz
- Excellent shielding efficiency
- Especially designed for In-cabin camera

2420831-2




2390730

90 deg pigtail

2327462





FOR FURTHER INFORMATION PLEASE CONTACT US:

EUROPE

Germany

Product Information Center:

Phone: +800 0440-5100

Fax: +49 6251-133-1988

Email: ConnectedSales@te.com

UNITED STATES

United States - Harrisburg

Product Information Center:

Phone: +1 800 522-6752

Fax: +1 717-986-7575

Web: <u>TE.com/customerservice</u>

www.te.com

© 2024 TE Connectivity. All rights reserved.

TE, TE Connectivity, and TE connectivity (logo), MATE-AX are trademarks owned or licensed by the TE Connectivity Ltd. family of companies. Other logos, product and/or company names referred to herein may be trademarks of their respective owners.

TE Connectivity's (TE's) only obligations are those stated in TE's General Terms and Conditions of Business (www.te.com/aboutus/tandc.asp). While TE has made every reasonable effort to ensure the accuracy of the information in this publication, TE does not guarantee that it is error-free, nor does TE make any other representation, warranty or guarantee that the information is accurate, correct, reliable or current. TE reserves the right to make any adjustments to the information contained herein at any time without notice. TE expressly disclaims all implied warranties regarding the information contained herein, including, but not limited to, any implied warranties of merchantability or fitness for a particular purpose. The specifications in this publication are for reference purposes only and are subject to change without notice. Consult TE for the latest dimensions and design specifications.

aut-dc-camcon-br-glob | Revision 01-2024

TE Connectivity Germany GmbH

Ampèrestrasse 12-14 64625 Bensheim / Germany