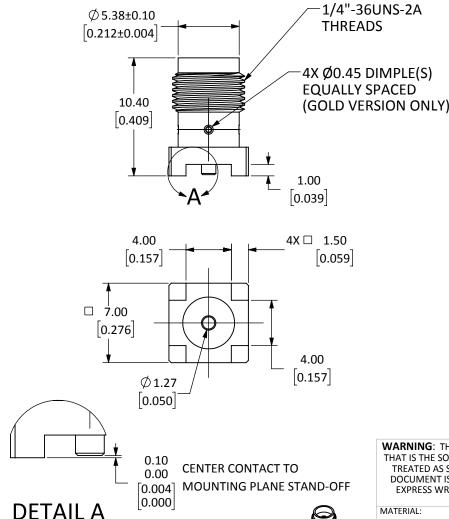
Connector: SMA Jack (Female Socket)					
Termination: PCB Surface Mount					
Part Number		CONSMA001-SMD	CONSMA001-SMD-G	CONSMA001-SMD-G-T	
Packaging Type		Bulk	Bulk	Tape and Reel 400 Pieces per Reel 9	
Connector Part	Material	Finish			
Body	Brass	Nickel	Gold	Gold	
Center Contact	Socket: BeCu	Gold	Gold	Gold	
Insulator	PTFE	-	-	-	

SCALE 1:1

		REVISIONS				
	REV	DESCRIPTION	DATE	APPV		
	В	RECOMMENDED FOOTPRINT REVISED; GOLD & NICKEL FINISH OPTIONS	9/25/09	CJ		
	С	ADDED NEW TITLE BLOCK; UPDATED RECOMMENDED FOOTPRINT	19-JUL-13	ВРМ		
	D	ADDED DIMPLING TO PART; REMOVED FINISH OPTIONS	3-JUN-13	SAH		
Е		ADDED CONTACT TO STANDOFF DIMENSION; UPDATED NOTE 3	3-MAY-16	SAH		
	F	UPDATED OUTER BARREL DIMENSION WAS Ø0.200 IS Ø0.212	29-NOV-17	CLL		
(G	UPDATED DIMENSION UNITS; COMBINED GOLD AND NICKEL PLATED VERSIONS; ADDED SPECIFICATION SHEETS AND TAPE AND REEL VERSION	1-OCT-19	CLL		



SCALE 6:1

NOTES: (UNLESS OTHERWISE SPECIFIED)

- 1. ALL DIMENSIONS ARE IN MILLIMETERS [INCHES].
- 2. DIMENSIONS APPLY AFTER FINISHING.
- MANUFACTURE TO BE COMPLIANT WITH EU ROHS DIRECTIVE. USE MATERIALS THAT DO NOT CONTAIN REACH SUBSTANCES OF VERY HIGH CONCERN >1000ppm, AND USE DRC CONFLICT-FREE SOURCED MATERIALS.
- 4. SAFETY BREAK ALL SHARP CORNERS AND EDGES 0.5 MAXIMUM.
- SEE TABLE I FOR ELECTRICAL SPECIFICATIONS. (SHEET 2)
- SEE TABLE II FOR ENVIRONMENTAL SPECIFICATIONS. (SHEET 2)
- SEE TABLE III FOR MECHANICAL SPECIFICATIONS. (SHEET 2)
- 8. SEE PARTSLIST. "*-*" INDICATE FINISH AND PACKAGING TYPE.
- /9\PACKAGING INSTRUCTIONS (TAPE AND REEL VERSION ONLY):
 - -APPLY LABEL, LBL-REEL-2.8x2.0, TO OUTSIDE OF REEL.
 - -MARK LABEL WITH LINX PART NUMBER, MFG CODE, LINX PO NUMBER (LINX PO NUMBER IN LOT CODE FIELD) AND QUANTITY.
 - -VACUUM PACK REEL WITH DESSICANT PACK (NO HIT CARD) INSIDE.
 - -APPLY SECOND LINX LABEL, LBL-REEL-2.8x2.0, TO VACUUM SEALED BAG.
 - -MARK SECOND LABEL WITH LINX PART NUMBER, MFG CODE, LINX PO NUMBER, (LINX PO NUMBER IN LOT CODE FIELD) AND QUANTITY

WARNING: THIS DRAWING CONTAINS PROPRIETARY INFORMATION THAT IS THE SOLE PROPERTY OF LINX TECHNOLOGIES, AND SHALL BE TREATED AS SUCH. NO DISCLOSURE OR REPRODUCTION OF THIS DOCUMENT IS PERMITTED, IN WHOLE OR IN PART, WITHOUT THE **EXPRESS WRITTEN PERMISSION OF LINX TECHNOLOGIES OR ITS**

DESIGNATED AGENTS. MATERIAL: TOLERANCES: PROJECTION: 0.50 [.020]-5.00 [.200]= ±0.20 [.008] 5.00 [.200]-30.00 [1.200]= ±0.40 [.016] 30.0 [1.20]-120.0 [4.75]=±0.60 [0.24] 120.0 [4.75]-315.0 [12.40]= ±1.0 [.040] ANGLES: ±1 FINISH: DT: 22-APR-13 DRAWN: B.MURPHY



TITLE:

SMA FEMALE PCB MOUNT SURFACE MOUNT

SIZE DWG. NO. REV G CONSMA001-SMD-*-*

SCALE: 3:1

DO NOT SCALE DRAWING

SHEET 1 OF 3

5 TABLE I

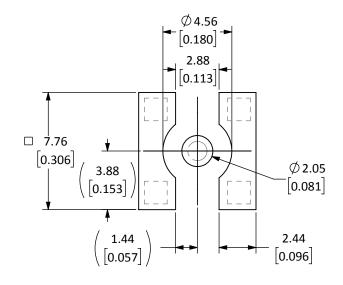
⊟ectrical Data	Detail	
Part Number	CONSMA 001-SMD	CONSMA 001-SMD-G
Impedance	50 Ω	50 Ω
Frequency Range	0 to 18 GHz	0 to 18 GHz
Insulation Resistance	_	_
Voltage Rating	750 V RMS	1000 V RMS
Contact Resistance	Center: ≤ 2.0 m Ω Outer: ≤ 2.0 m Ω	Center: ≤ 2.0 m Ω Outer: ≤ 2.0 m Ω
VSWR	1.2 Max @ 6 GHz	1.3 Max @ 6 GHz

6 TABLE II

Environmental Data	Detail
Corrosion (Salt spray)	ASTM B-117
Thermal Shock	MIL-STD-202 Method 107 test condition B
Vibration	MIL-STD-202 Method 204 test condition D
Mechanical Shock	MIL-STD-202 Method 213 test condition I
Temperature Range	-65 °C to +165 °C
Environmental Compliance	RoHS

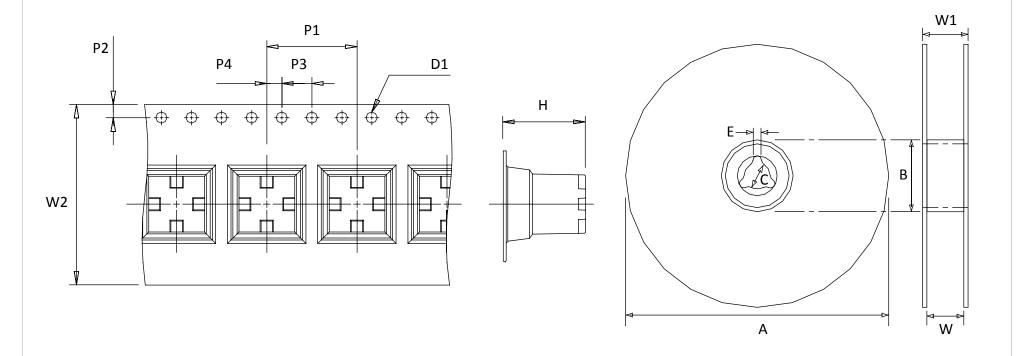
7 TABLE III

Mechanical Data	Detail
Mounting Type	Panel Mount, Surface Mount, Right Angle
Fastening Type	1/4"-36 Threaded Coupling
Recommended Torque	0.57 N·m (5.0 in·lbs)
Coupling Nut Retention	60 lbs. min.
Connector Durability	500 cycles min.
Weight	1.5 g (0.05 oz)



RECOMMENDED FOOTPRINT

SEE SHEET 1 FOR REVISIONS



TAPE DIMENSIONS			
SYMBOL	OL DIMENSION (mm) TOLERANCE		
D1	Ø1.55	± 0.10	
Н	10.8	± 0.20	
P1	12.00	± 0.20	
P2	1.75	± 0.10	
Р3	4.0	± 0.20	
P4	2.0	± 0.20	
W2	24.00	± 0.30	

REEL DIMENSIONS			
SYMBOL	DIMENSION (mm)	TOLERANCE	
Α	330	± 1.50	
В	100	± 1.00	
С	13.3	± 0.30	
Е	2.5	± 0.30	
W	24.5	+ 1.50	
		- 0.10	
W1	28.7	± 0.40	

SIZE	DWG	. NO.		REV
Α	CO	NSMA001-SMD-*-*		G
SCALE			SHEET 3	OF 3