

D

С


_

В

А

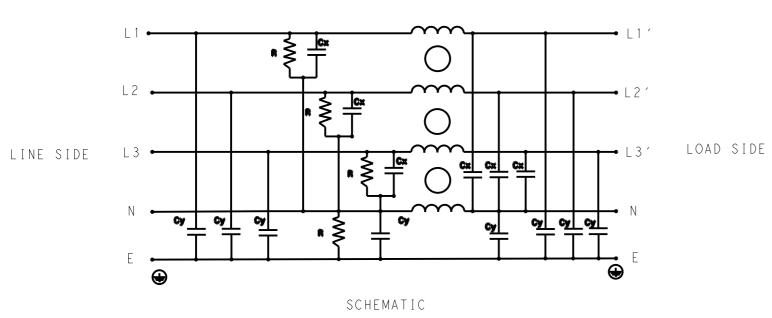
4

3



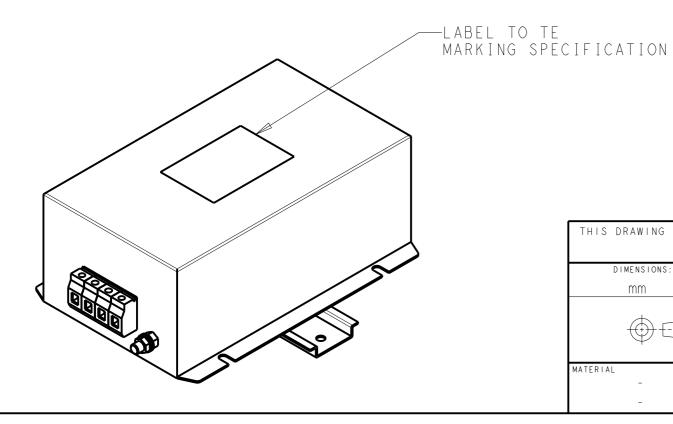
REVISIONS P LIR Description Date DWM APVD A INITIAL RELEASE 124FR202 BS C8 A INITIAL RELEASE 124FR202 BS C8 SAFETY ORGANIZATIONS THAT STATE AND AND TO CONTROL OF THE FOLLOWING AGENCY STANDARDS WILL BE VIII APPROVED 8A 440V 50Hz/60Hz 40°C CAPENDING 8A 440V 50Hz/60Hz 40°C OPFRATING AMBIENT TEMPERATURE RANGE @ RATED CURRENT: -25°C TO +40°C IN AMBIENT TEMPERATURE RANGE @ RATED CURRENT: -25°C TO +40°C IN AMBIENT TEMPERATURE RANGE @	
$\begin{tabular}{ c c c c c c c c c c c c c c c c c c c$	
SAFETY ORGANIZATIONS THIS FILTER WILL BE FORMALLY RECOGNIZED. CERTIFIED OR APPROVED BY THE LISTED AGENCY. THEREFORE, ALL TEST/REQURIEMENTS SPECIFIED IN THE LATEST REVISION OF THE FOLLOWING AGENCY STANDARDS WILL BE MET: UL APPROVED 8A 440V 50HZ/60HZ 40°C CSA PENDING 8A 440V 50HZ/60HZ 40°C OPERATING SPECIFICATION LINE CURRENT/OLITAGE: 8A, 440VAC LINE CURRENT/VOLTAGE: 8A, 440VAC LINE FREQUENCY: 50/60HZ MAXIMUM LEAKAGE CURRENT: 8.5mA @ 230VAC, 50HZ OPERATING AMBIENT TEMPERATURE RANGE @ RATED CURRENT: -25°C TO +40°C IN AN AMBIENT, TG, HIGHER THAN 40°C, THE MAXIMUM OPERATING CURRENT, 10, IS AS FOLLOWS: IO=Ir $\sqrt{\frac{85-Ta}{45}}$ RELIABILITY SPECIFICATIONS STORAGE TEMPERATURE: -40°C TO +85°C HUMIDITY: 21 DAYS @ 40°C AND 95% RH TEST SPECIFICATIONS INDUCTANCE, NOMINAL: 8.5mH CAACITANCE @ 1NHAL: LINE TO ROUND, NOMINAL: LINE TO ROU	
THIS FILTER WILL BE FORMALLY RECOGNIZED, CERTIFIED OR APPROVED BY THE LISTED AGENCY. THEREFORE, ALL TEST/REOURIEMENTS SPECIFIED IN THE LATEST REVISION OF THE FOLLOWING AGENCY STANDARDS WILL BE MET:UL APPROVED8A 440V 50Hz/60Hz 40°CCSA PENDING8A 440V 50Hz/60Hz 40°COPERATING SPECIFICATION LINE CURRENT/VOLTAGE: 8A, 440VAC LINE FREQUENCY: 50/60Hz8.5 440V 50Hz/60Hz 40°COPERATING SPECIFICATION LINE FREQUENCY: 50/60HzMAXIMUM LEAKAGE CURRENT: 8.5mA @ 230VAC, 50HzOPERATING AMBIENT TEMPERATURE RANGE @ RATED CURRENT: -25°C TO +40°CIN AN AMBIENT, Ta, HIGHER THAN 40°C, THE MAXIMUM OPERATING CURRENT, Io, IS AS FOLLOWS: IO=Ir $\sqrt{\frac{85-Ta}{45}}$ RELIABILITY SPECIFICATIONS STORAGE TEMPERATURE: -40°C TO +85°C HUMIDITY: 21 DAYS @ 40°C AND 95% RHIEST SPECIFICATIONS INDUCTANCE, NOMINAL: 8.5mHCAPACITANCE @ IKHZ LINE TO GROUND, NOMINAL: 1.1µF NEUTRAL TO GROUND, NOMINAL: 2.2µF LINE TO NEUTRAL, NOMINAL: 2.2µF LINE TO ROUND, NOMINAL: 2.2µF LINE TO NEUTRAL, NOMINAL: 2.2µF LINE TO ROUND, NOMINAL: 2.2µF LINE TO ROUND, NOMINAL: 2.2µF LINE TO ROUND, NOMINAL: 2.2µF LINE TO NEUTRAL, NOMINAL: 2.2µF LINE TO ROUND, NOMINAL: 2.2µF LINE TO NEUTRAL, NOMINAL: 2.2µF LINE TO AGENTAR FERSISTOR) 20°C, 50% RH AND 100VDC, MIN: 6MΩ RECOMMENDED RECEIVING INSPECITON HIPOT LINE TO GROUND FOR I MINUTE: 1093VDC LINE TO GROUND FOR I MINUTE: 1093VDC LINE TO NEUTRAL FOR I MINUTE: 1093VDC LINE TO N	
THIS FILTER WILL BE FORMALLY RECOGNIZED, CERTIFIED OR APPROVED BY THE LISTED AGENCY. THEREFORE, ALL TEST/REOURIEMENTS SPECIFIED IN THE LATEST REVISION OF THE FOLLOWING AGENCY STANDARDS WILL BE MET:UL APPROVED8A 440V 50Hz/60Hz 40°CCSA PENDING8A 440V 50Hz/60Hz 40°COPERATING SPECIFICATION LINE CURRENT/VOLTAGE: 8A, 440VAC LINE FREQUENCY: 50/60Hz8.5 440V 50Hz/60Hz 40°COPERATING SPECIFICATION LINE FREQUENCY: 50/60HzMAXIMUM LEAKAGE CURRENT: 8.5mA @ 230VAC, 50HzOPERATING AMBIENT TEMPERATURE RANGE @ RATED CURRENT: -25°C TO +40°CIN AN AMBIENT, Ta, HIGHER THAN 40°C, THE MAXIMUM OPERATING CURRENT, Io, IS AS FOLLOWS: IO=Ir $\sqrt{\frac{85-Ta}{45}}$ RELIABILITY SPECIFICATIONS STORAGE TEMPERATURE: -40°C TO +85°C HUMIDITY: 21 DAYS @ 40°C AND 95% RHIEST SPECIFICATIONS INDUCTANCE, NOMINAL: 8.5mHCAPACITANCE @ IKHZ LINE TO GROUND, NOMINAL: 1.1µF NEUTRAL TO GROUND, NOMINAL: 2.2µF LINE TO NEUTRAL, NOMINAL: 2.2µF LINE TO ROUND, NOMINAL: 2.2µF LINE TO NEUTRAL, NOMINAL: 2.2µF LINE TO ROUND, NOMINAL: 2.2µF LINE TO ROUND, NOMINAL: 2.2µF LINE TO ROUND, NOMINAL: 2.2µF LINE TO NEUTRAL, NOMINAL: 2.2µF LINE TO ROUND, NOMINAL: 2.2µF LINE TO NEUTRAL, NOMINAL: 2.2µF LINE TO AGENTAR FERSISTOR) 20°C, 50% RH AND 100VDC, MIN: 6MΩ RECOMMENDED RECEIVING INSPECITON HIPOT LINE TO GROUND FOR I MINUTE: 1093VDC LINE TO GROUND FOR I MINUTE: 1093VDC LINE TO NEUTRAL FOR I MINUTE: 1093VDC LINE TO N	D
THIS FILTER WILL BE FORMALLY RECOGNIZED, CERTIFIED OR APPROVED BY THE LISTED AGENCY. THEREFORE, ALL TEST/REOURIEMENTS SPECIFIED IN THE LATEST REVISION OF THE FOLLOWING AGENCY STANDARDS WILL BE MET:UL APPROVED8A 440V 50Hz/60Hz 40°CCSA PENDING8A 440V 50Hz/60Hz 40°COPERATING SPECIFICATION LINE CURRENT/VOLTAGE: 8A, 440VAC LINE FREQUENCY: 50/60Hz8.5 440V 50Hz/60Hz 40°COPERATING SPECIFICATION LINE FREQUENCY: 50/60HzMAXIMUM LEAKAGE CURRENT: 8.5mA @ 230VAC, 50HzOPERATING AMBIENT TEMPERATURE RANGE @ RATED CURRENT: -25°C TO +40°CIN AN AMBIENT, Ta, HIGHER THAN 40°C, THE MAXIMUM OPERATING CURRENT, Io, IS AS FOLLOWS: IO=Ir $\sqrt{\frac{85-Ta}{45}}$ RELIABILITY SPECIFICATIONS STORAGE TEMPERATURE: -40°C TO +85°C HUMIDITY: 21 DAYS @ 40°C AND 95% RHIEST SPECIFICATIONS INDUCTANCE, NOMINAL: 8.5mHCAPACITANCE @ IKHZ LINE TO GROUND, NOMINAL: 1.1µF NEUTRAL TO GROUND, NOMINAL: 2.2µF LINE TO NEUTRAL, NOMINAL: 2.2µF LINE TO ROUND, NOMINAL: 2.2µF LINE TO NEUTRAL, NOMINAL: 2.2µF LINE TO ROUND, NOMINAL: 2.2µF LINE TO ROUND, NOMINAL: 2.2µF LINE TO ROUND, NOMINAL: 2.2µF LINE TO NEUTRAL, NOMINAL: 2.2µF LINE TO ROUND, NOMINAL: 2.2µF LINE TO NEUTRAL, NOMINAL: 2.2µF LINE TO AGENTAR FERSISTOR) 20°C, 50% RH AND 100VDC, MIN: 6MΩ RECOMMENDED RECEIVING INSPECITON HIPOT LINE TO GROUND FOR I MINUTE: 1093VDC LINE TO GROUND FOR I MINUTE: 1093VDC LINE TO NEUTRAL FOR I MINUTE: 1093VDC LINE TO N	
THIS FILTER WILL BE FORMALLY RECOGNIZED, CERTIFIED OR APPROVED BY THE LISTED AGENCY. THEREFORE, ALL TEST/REOURIEMENTS SPECIFIED IN THE LATEST REVISION OF THE FOLLOWING AGENCY STANDARDS WILL BE MET:UL APPROVED8A 440V 50Hz/60Hz 40°CCSA PENDING8A 440V 50Hz/60Hz 40°COPERATING SPECIFICATION LINE CURRENT/VOLTAGE: 8A, 440VAC LINE FREQUENCY: 50/60Hz8.5 440V 50Hz/60Hz 40°COPERATING SPECIFICATION LINE FREQUENCY: 50/60HzMAXIMUM LEAKAGE CURRENT: 8.5mA @ 230VAC, 50HzOPERATING AMBIENT TEMPERATURE RANGE @ RATED CURRENT: -25°C TO +40°CIN AN AMBIENT, Ta, HIGHER THAN 40°C, THE MAXIMUM OPERATING CURRENT, Io, IS AS FOLLOWS: IO=Ir $\sqrt{\frac{85-Ta}{45}}$ RELIABILITY SPECIFICATIONS STORAGE TEMPERATURE: -40°C TO +85°C HUMIDITY: 21 DAYS @ 40°C AND 95% RHIEST SPECIFICATIONS INDUCTANCE, NOMINAL: 8.5mHCAPACITANCE @ IKHZ LINE TO GROUND, NOMINAL: 1.1µF NEUTRAL TO GROUND, NOMINAL: 2.2µF LINE TO NEUTRAL, NOMINAL: 2.2µF LINE TO ROUND, NOMINAL: 2.2µF LINE TO NEUTRAL, NOMINAL: 2.2µF LINE TO ROUND, NOMINAL: 2.2µF LINE TO ROUND, NOMINAL: 2.2µF LINE TO ROUND, NOMINAL: 2.2µF LINE TO NEUTRAL, NOMINAL: 2.2µF LINE TO ROUND, NOMINAL: 2.2µF LINE TO NEUTRAL, NOMINAL: 2.2µF LINE TO AGENTAR FERSISTOR) 20°C, 50% RH AND 100VDC, MIN: 6MΩ RECOMMENDED RECEIVING INSPECITON HIPOT LINE TO GROUND FOR I MINUTE: 1093VDC LINE TO GROUND FOR I MINUTE: 1093VDC LINE TO NEUTRAL FOR I MINUTE: 1093VDC LINE TO N	
CSA PENDING CSA PENDING CAPERATING SPECIFICATION LINE CURRENT/VOLTAGE: 8A, 440VAC LINE FREQUENCY: 50/60Hz MAXIMUM LEAKAGE CURRENT: 8.5mA @ 230VAC, 50Hz OPERATING AMBIENT TEMPERATURE RANGE @ RATED CURRENT: -25° C TO $+40^{\circ}$ C IN AN AMBIENT, Ta, HIGHER THAN 40° C, THE MAXIMUM OPERATING CURRENT, Io, IS AS FOLLOWS: $Io = Ir \sqrt{\frac{85-Ta}{45}}$ RELIABILITY SPECIFICATIONS STORAGE TEMPERATURE: -40° C TO $+85^{\circ}$ C HUMIDITY: 21 DAYS @ 40° C AND 95% RH TEST SPECIFICATIONS INDUCTANCE, NOMINAL: 1.1μ F NEUTRAL TO GROUND, NOMINAL: 2.2μ F LINE TO GROUND, NOMINAL: 2.2μ F DISCHARGE RESISTOR L/L I.R. 2MQ IW L/N I.R. 1MQ IW L/M I.R. 1MQ IW I/G I.R. 2MQ IW N/G I.R. 1MQ IW IR (NO DISCHARGE RESISTOR) 20° C, 50% RH AND 100VDC, MIN: $6M\Omega$ RECOMMENDED RECEIVING INSPECIION HIPOT LINE TO GROUND FOR T MINUTE: $1093VDC$ EILTER APPROVAL THE EDST WAY TO SELECT AND QUALIFY A FILTER IS FOR YOUR	
LINE CURRENT/VOLTAGE: 8A, 440VAC LINE FREQUENCY: 50/60Hz MAXIMUM LEAKAGE CURRENT: 8.5mA @ 230VAC, 50Hz OPERATING AMBIENT TEMPERATURE RANGE @ RATED CURRENT: -25° C TO $+40^{\circ}$ C IN AN AMBIENT, To, HIGHER THAN 40° C, THE MAXIMUM OPERATING CURRENT, Io, IS AS FOLLOWS: $Io=Ir \sqrt{\frac{85-Ia}{45}}$ <u>RELIABILITY SPECIFICATIONS</u> STORAGE TEMPERATURE: -40° C TO $+85^{\circ}$ C HUMIDITY: 21 DAYS @ 40° C AND 95° RH <u>TEST SPECIFICATIONS</u> INDUCTANCE, NOMINAL: 8.5mH CAPACITANCE @ 1kHz LINE TO GROUND, NOMINAL: 1.1µF NEUTRAL TO GROUND, NOMINAL: 2.2µF DISCHARGE RESISTOR L/L I.R. 2MQ IW L/G I.R. 2MQ IW L/G I.R. 2MQ IW L/G I.R. 2MQ IW IR (NO DISCHARGE RESISTOR) 20^{\circ}C, 50% RH AND 100VDC, MIN: 6MQ <u>RECOMMENDED RECEIVING INSPECITON HIPOT</u> LINE TO GROUND FOR 1 MINUTE: 2632VDC LINE TO LINE FOR 1 MINUTE: 1093VDC <u>FILTER APPROVAL</u> THE BEST WAY TO SELECT AND QUALIFY A FILTER IS FOR YOUR	
OPERATING AMBIENT TEMPERATURE RANGE @ RATED CURRENT: -25° C TO $+40^{\circ}$ C IN AN AMBIENT, To, HIGHER THAN 40° C, THE MAXIMUM OPERATING CURRENT, Io, IS AS FOLLOWS: $Io=Ir\sqrt{\frac{85-To}{45}}$ RELIABILITY SPECIFICATIONS STORAGE TEMPERATURE: -40° C TO $+85^{\circ}$ C HUMIDITY: 21 DAYS @ 40° C AND 95° RH TEST SPECIFICATIONS INDUCTANCE, NOMINAL: $8.5mH$ CAPACITANCE @ 1kHz LINE TO GROUND, NOMINAL: 1.1μ F NEUTRAL TO GROUND, NOMINAL: 2.2μ F LINE TO GROUND, NOMINAL: $2.\mu$ F DISCHARGE RESISTOR L/L I.R. $2M\Omega$ 1W L/N I.R. $1M\Omega$ 1W L/G I.R. $2M\Omega$ 1W N/G I.R. $1M\Omega$ 1W IR (NO DISCHARGE RESISTOR) 20° C, 50° RH AND 100VDC, MIN: $6M\Omega$ RECOMMENDED RECEIVING INSPECITON HIPOT LINE TO GROUND FOR 1 MINUTE: $2632VDC$ LINE TO NEUTRAL FOR 1 MINUTE: $1093VDC$ FILTER APPROVAL THE BEST WAY TO SELECT AND QUALIFY A FILTER IS FOR YOUR	
IN AN AMBIENT, Ta, HIGHER THAN 40°C, THE MAXIMUM OPERATING CURRENT, Io, IS AS FOLLOWS: $Io=Ir - \sqrt{\frac{85-Ta}{45}}$ <u>RELIABILITY SPECIFICATIONS</u> STORAGE TEMPERATURE: -40°C TO +85°C HUMIDITY: 21 DAYS @ 40°C AND 95% RH <u>TEST SPECIFICATIONS</u> INDUCTANCE, NOMINAL: 8.5mH CAPACITANCE @ 1kHz LINE TO GROUND, NOMINAL: 1.1µF NEUTRAL TO GROUND, NOMINAL: 2.2µF DISCHARGE RESISTOR L/L I.R. 2MQ IW L/M I.R. 1MQ IW L/M I.R. 1MQ 1W IR (NO DISCHARGE RESISTOR) 20°C, 50% RH AND 100VDC, MIN: 6MQ <u>RECOMMENDED RECEIVING INSPECITON HIPOT</u> LINE TO NEUTRAL FOR 1 MINUTE: 2632VDC LINE TO NEUTRAL FOR 1 MINUTE: 1093VDC <u>FILTER APPROVAL</u> THE BEST WAY TO SELECT AND QUALIFY A FILTER IS FOR YOUR	
IN AN AMBIENT, Ta, HIGHER THAN 40°C, THE MAXIMUM OPERATING CURRENT, Io, IS AS FOLLOWS: $Io=Ir - \sqrt{\frac{85-Ta}{45}}$ <u>RELIABILITY SPECIFICATIONS</u> STORAGE TEMPERATURE: -40°C TO +85°C HUMIDITY: 21 DAYS @ 40°C AND 95% RH <u>TEST SPECIFICATIONS</u> INDUCTANCE, NOMINAL: 8.5mH CAPACITANCE @ 1kHz LINE TO GROUND, NOMINAL: 1.1µF NEUTRAL TO GROUND, NOMINAL: 2.2µF DISCHARGE RESISTOR L/L I.R. 2MQ IW L/M I.R. 1MQ IW L/M I.R. 1MQ 1W IR (NO DISCHARGE RESISTOR) 20°C, 50% RH AND 100VDC, MIN: 6MQ <u>RECOMMENDED RECEIVING INSPECITON HIPOT</u> LINE TO NEUTRAL FOR 1 MINUTE: 2632VDC LINE TO NEUTRAL FOR 1 MINUTE: 1093VDC <u>FILTER APPROVAL</u> THE BEST WAY TO SELECT AND QUALIFY A FILTER IS FOR YOUR	
RELIABILITY SPECIFICATIONS STORAGE TEMPERATURE: -40°C TO +85°C HUMIDITY: 21 DAYS @ 40°C AND 95% RH <u>TEST SPECIFICATIONS</u> INDUCTANCE, NOMINAL: 8.5mH CAPACITANCE @ 1kHz LINE TO GROUND, NOMINAL: 1.1µF NEUTRAL TO GROUND, NOMINAL: 2.2µF LINE TO NEUTRAL, NOMINAL: 2µF DISCHARGE RESISTOR L/L I.R. 2MΩ 1W L/G I.R. 2MΩ 1W L/G I.R. 2MΩ 1W IR (NO DISCHARGE RESISTOR) 20°C, 50% RH AND 100VDC, MIN: 6MΩ <u>RECOMMENDED RECEIVING INSPECITON HIPOT</u> LINE TO GROUND FOR 1 MINUTE: 2632VDC LINE TO LINE FOR 1 MINUTE: 1892VDC LINE TO NEUTRAL FOR 1 MINUTE: 1093VDC <u>FILTER APPROVAL</u> THE BEST WAY TO SELECT AND QUALIFY A FILTER IS FOR YOUR	С
INDUCTANCE, NOMINAL: 8.5mH CAPACITANCE @ 1kHz LINE TO GROUND, NOMINAL: 1.1μ F NEUTRAL TO GROUND, NOMINAL: 2.2μ F LINE TO NEUTRAL, NOMINAL: 2μ F DISCHARGE RESISTOR L/L I.R. $2M\Omega$ 1W L/N I.R. $1M\Omega$ 1W L/G I.R. $2M\Omega$ 1W N/G I.R. $1M\Omega$ 1W IR (NO DISCHARGE RESISTOR) 20° C, 50% RH AND 100VDC, MIN: $6M\Omega$ RECOMMENDED RECEIVING INSPECITON HIPOT LINE TO GROUND FOR 1 MINUTE: $2632VDC$ LINE TO LINE FOR 1 MINUTE: $1892VDC$ LINE TO NEUTRAL FOR 1 MINUTE: $1093VDC$ FILTER APPROVAL THE BEST WAY TO SELECT AND QUALIFY A FILTER IS FOR YOUR	
LINE TO GROUND, NOMINAL: 1.1μF NEUTRAL TO GROUND, NOMINAL: 2.2μF LINE TO NEUTRAL, NOMINAL: 2μF DISCHARGE RESISTOR L/L I.R. 2MΩ 1W L/N I.R. 1MΩ 1W L/G I.R. 2MΩ 1W N/G I.R. 1MΩ 1W IR (NO DISCHARGE RESISTOR) 20°C, 50% RH AND 100VDC, MIN: 6MΩ RECOMMENDED RECEIVING INSPECITON HIPOT LINE TO GROUND FOR 1 MINUTE: 2632VDC LINE TO LINE FOR 1 MINUTE: 1093VDC EILTER APPROVAL THE BEST WAY TO SELECT AND QUALIFY A FILTER IS FOR YOUR	
L/L I.R. $2M\Omega$ 1W L/N I.R. $1M\Omega$ 1W L/G I.R. $2M\Omega$ 1W N/G I.R. $1M\Omega$ 1W IR (NO DISCHARGE RESISTOR) 20°C, 50% RH AND 100VDC, MIN: $6M\Omega$ RECOMMENDED RECEIVING INSPECITON HIPOT LINE TO GROUND FOR 1 MINUTE: 2632VDC LINE TO LINE FOR 1 MINUTE: 1892VDC LINE TO NEUTRAL FOR 1 MINUTE: 1093VDC FILTER APPROVAL THE BEST WAY TO SELECT AND QUALIFY A FILTER IS FOR YOUR	
LINE TO GROUND FOR 1 MINUTE: 2632VDC LINE TO LINE FOR 1 MINUTE: 1892VDC LINE TO NEUTRAL FOR 1 MINUTE: 1093VDC <u>FILTER APPROVAL</u> THE BEST WAY TO SELECT AND QUALIFY A FILTER IS FOR YOUR	В
THE BEST WAY TO SELECT AND QUALIFY A FILTER IS FOR YOUR	
ENGINEERING TO TEST THE UNIT IN YOUR EQUIPMENT.	
DOCUMENT. BAPAT SAHAS CHK 12APR2021 CHRIS BOLLE SUNLESS TE Connectivity	
APVD TZAPRZOZI CHRIS BOLLE PRODUCT SPEC .5 .40 	А
130 APPLICATION SPEC OTCLTOTOTATION .0500	
WEIGHT - A 3 00779 C-8-1609968-3 -	
CUSTOMER DRAWING SCALE 1:2 SHEET 1 OF 2 REV A	

THIS DRAWING IS A C	CONTROLLED DOCUMENT.	dwn 12APR2021 BAPAT SAHAS chk 12APR2021 CHRIS BOLLE	
DIMENSIONS: MM	TOLERANCES UNLESS OTHERWISE SPECIFIED:	APVD 12APR2021 CHRIS BOLLE	NAME POW
	0 PLC ±- 1 PLC ±0.5 2 PLC ±0.40 3 PLC ±0.130 4 PLC ±0.0500 ANGLES ±-	PRODUCT SPEC - APPLICATION SPEC -	DIN 8KE
MATERIAL -	FINISH -	WEIGHT _	A 3 01
-	-	CUSTOMER DRAWING	

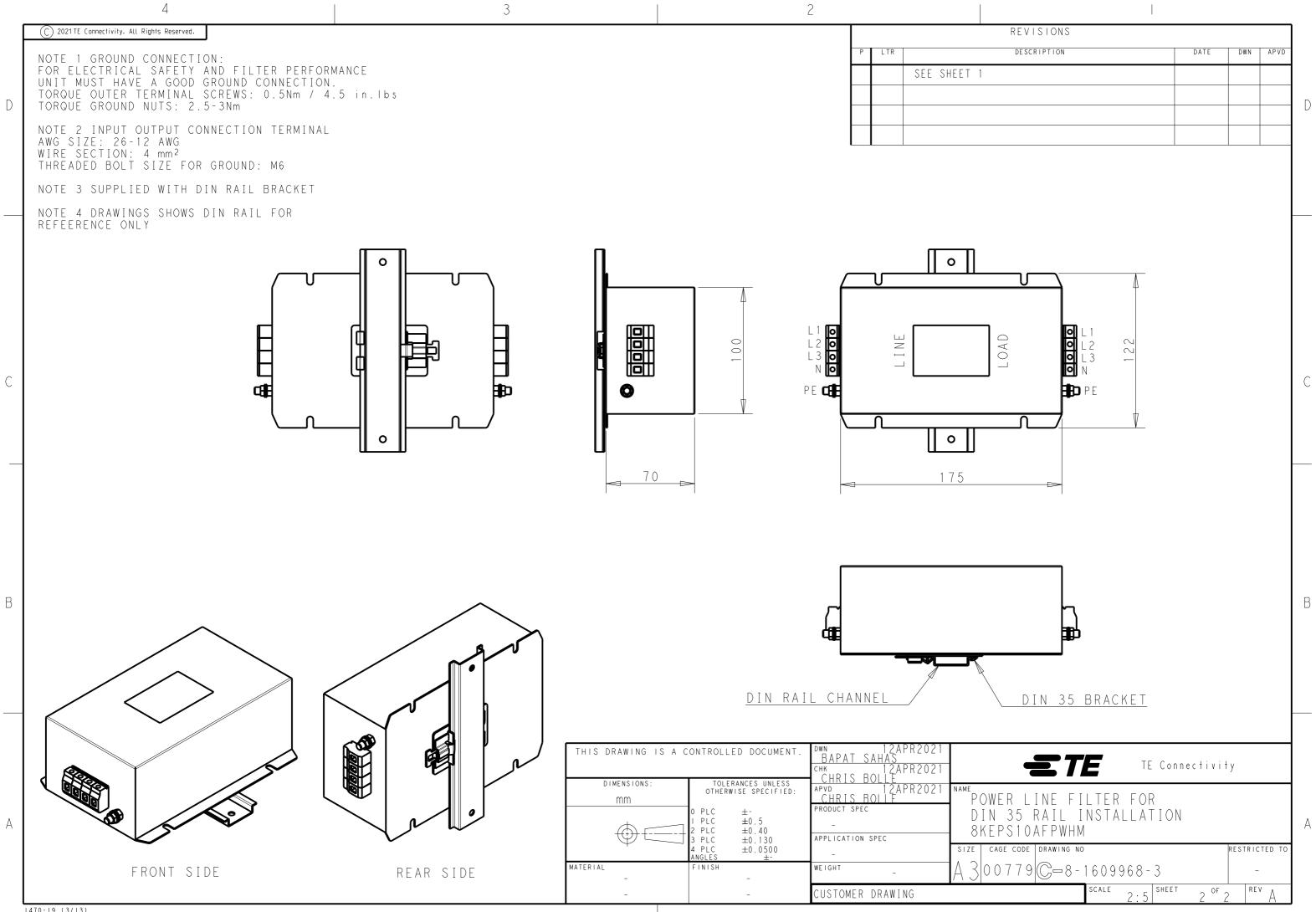


TYPICAL INSERTION LOSS COMMON MODE 50/50 Ω ; DIFFERENTIAL MODE 50/50 Ω

M H z	0.01	0.05	0.15	0.5	1	3	5	10	30
СМ	62	64	57	52	50	4 4	36	32	28
DM	45	35	42	54	48	35	40	29	26



470-19 (3/13)



|470-|9 (3/|3)

REVISIONS				
DESCRIPTION	DATE	DWN	APVD	