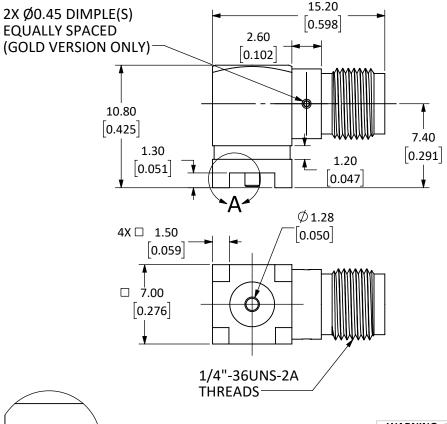
Connector: SMA Jack (Female Socket)					
Termination: PCB Surface Mount					
Part Number		CONSMA002-SMD	CONSMA002-SMD-G	CONSMA002-SMD-G-T	
Packaging Type		Bulk	Bulk	Tape and Reel 350 Pieces per Reel 9	
Connector Part	Material	Finish			
Body	Brass	Nickel	Gold	Gold	
Center Contact	Socket: BeCu	Gold	Gold	Gold	
Insulator	PTFE	-	-	-	

REVISIONS				
REV	DESCRIPTION	DATE	APPV	
Α	INITIAL RELEASE OF LINX INTERNAL DRAWING	11-JUN-13	SAH	
В	ADDED CONTACT TO STANDOFF DIMENSION; UPDATED NOTE 3	3-MAY-16	SAH	
C	UPDATED DIMENSION UNITS; COMBINED GOLD AND NICKEL PLATED VERSIONS; ADDED SECOND SPECIFICATION SHEET AND TAPE AND REEL VERSION	6-SEP-19	CLL	
D	UPDATED REEL DIMENSION TABLE TOLERANCES ON SHEET 3	1-OCT-19	CLL	



CENTER CONTACT TO

0.10

0.00

[0.004]

0.000

DETAIL A

SCALE 6:1

MOUNTING PLANE STAND-OFF

NOTES: (UNLESS OTHERWISE SPECIFIED)

- 1. ALL DIMENSIONS ARE IN MILLIMETERS [INCHES].
- 2. DIMENSIONS APPLY AFTER FINISHING.
- 3. MANUFACTURE TO BE COMPLIANT WITH EU ROHS DIRECTIVE. USE MATERIALS THAT DO NOT CONTAIN REACH SUBSTANCES OF VERY HIGH CONCERN >1000ppm, AND USE DRC CONFLICT-FREE SOURCED MATERIALS.
- 4. SAFETY BREAK ALL SHARP CORNERS AND EDGES 0.5 MAXIMUM.
- SEE TABLE I FOR ELECTRICAL SPECIFICATIONS. (SHEET 2)
- SEE TABLE II FOR ENVIRONMENTAL SPECIFICATIONS. (SHEET 2)
- SEE TABLE III FOR MECHANICAL SPECIFICATIONS. (SHEET 2)
- 8. SEE PARTSLIST. "*-*" INDICATE FINISH AND PACKAGING TYPE.
- 9\PACKAGING INSTRUCTIONS (TAPE AND REEL VERSION ONLY):
 - -APPLY LABEL, LBL-REEL-2.8x2.0, TO OUTSIDE OF REEL.
 - -MARK LABEL WITH LINX PART NUMBER, MFG CODE, LINX PO NUMBER (LINX PO NUMBER IN LOT CODE FIELD) AND QUANTITY.
 - -VACUUM PACK REEL WITH DESSICANT PACK (NO HIT CARD) INSIDE.
 - -APPLY SECOND LINX LABEL, LBL-REEL-2.8x2.0, TO VACUUM SEALED BAG.
 - -MARK SECOND LABEL WITH LINX PART NUMBER, MFG CODE, LINX PO NUMBER, (LINX PO NUMBER IN LOT CODE FIELD) AND QUANTITY

SCALE: 3:1

WARNING: THIS DRAWING CONTAINS PROPRIETARY INFORMATION DOCUMENT IS PERMITTED, IN WHOLE OR IN PART, WITHOUT THE EXPRESS WRITTEN PERMISSION OF LINX TECHNOLOGIES OR ITS **DESIGNATED AGENTS.**

.XX +.01

ENGR:

.XXX +.005



159 ORT LANE **MERLIN, OR 97532**

MATERIAL:

FINISH:

INTERPRET DIMENSIONS AND **TOLERANCES PER ASME Y14.5.** .X ±.1

DRAWN: M. SCHULTE DT: 27-FEB-20

ANGLES: ±1 SURFACE: ³²√

DT:

PROJECTION:

SMA FEMALE RIGHT ANGLE SURFACE MOUNT

SIZE DWG. NO. REV C-CONSMA002-SMD-X-X D

DO NOT SCALE DRAWING

SCALE 1:1

LDCFDAL C

SHEET 1 OF 3

5 TABLE I

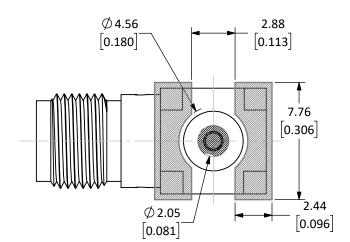
Electrical Data	Detail	
Part Number	CONSMA002-SMD	CONSMA002-SMD-G
Impedance	50 Ω	50 Ω
Frequency Range	0 to 18 GHz	0 to 18 GHz
Insulation Resistance	5000 M Ω min.	-
Voltage Rating	1000 V RMS	1000 V RMS
Contact Resistance	Center: ≤ 2.0 m Ω Outer: ≤ 2.0 m Ω	Center: ≤ 2.0 m Ω Outer: ≤ 2.0 m Ω
VSWR	1.3 Max @ 6 GHz	1.3 Max @ 6 GHz

6 TABLE II

Environmental Data	Detail
Corrosion (Salt spray)	ASTM B-117
Thermal Shock	MIL-STD-202 Method 107 test condition B
Vibration	MIL-STD-202 Method 204 test condition D
Mechanical Shock	MIL-STD-202 Method 213 test condition I
Temperature Range	-65 °C to +165 °C
Environmental Compliance	RoHS

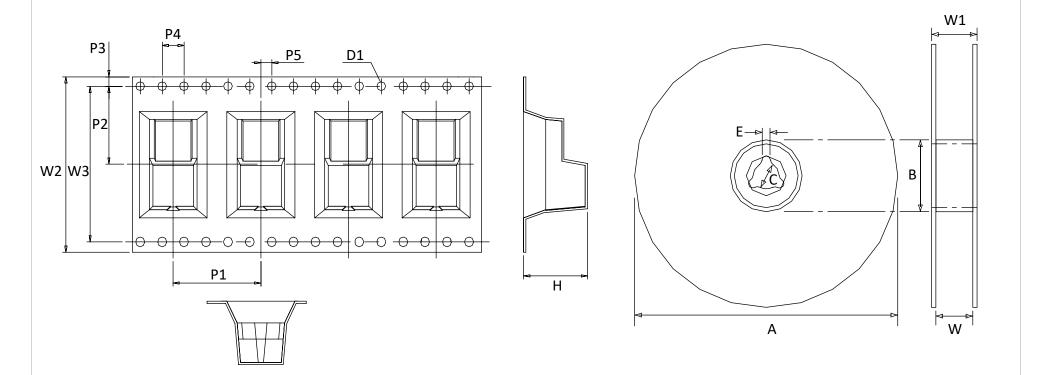
7 TABLE III

Mechanical Data	Detail
Mounting Type	Panel Mount, Surface Mount, Right Angle
Fastening Type	1/4"-36 Threaded Coupling
Recommended Torque	0.57 N·m (5.0 in·lbs)
Coupling Nut Retention	60 lbs. min.
Connector Durability	500 cycles min.
Weight	4.0 g (0.1 oz)



RECOMMENDED FOOTPRINT

SEE SHEET 1 FOR REVISIONS



TAPE DIMENSIONS			
SYMBOL	DIMENSION (mm) TOLERANC		
D1	Ø1.50	± 0.20	
Н	11.6	± 0.20	
P1	16.00	± 0.20	
P2	14.20	± 0.20	
Р3	1.75	± 0.10	
P4	4.00	± 0.20	
P5	2.00	± 0.20	
W2	32.00	± 0.30	
W3	28.4	± 0.20	

REEL DIMENSIONS			
SYMBOL	DIMENSION (mm)	TOLERANCE	
Α	330	± 1.50	
В	100	± 1.00	
С	13.3	± 0.30	
E	2.5	± 0.30	
W	32.5	+ 1.50	
	32.3	- 0.10	
W1	36.7	± 0.40	

SIZE	DWG	. NO.		REV	
Α	COI	NSMA002-SMD-*-*		D	
SCALE	: 4:1	DO NOT SCALE DRAWING	SHEET 3	OF 3	