

# **TE Connectivity Optic Clip, type 2**

#### 1. SCOPE.

## 1.1. Content

This specification covers requirements for TE Connectivity Optic Clip, type 2. This clip can be used in combination with Z50 LED holders (standard and low profile versions).

#### 1.2. APPLICABLE DOCUMENTS

The following documents form a part of this specification to the extent specified herein. Unless otherwise specified, the latest revision of the document applies. In the event of conflict between the requirements of this specification and the product drawing, the product drawing shall take precedence. In the event of conflict between the requirements of this specification and the referenced documents, this specification shall take precedence.

## 1.3. Tyco Electronics Documents

- 114-32105: Application Specification
- 2213349 Product Drawing.

## 1.4. Ratings

Operating temperature -40 to ≤ 105 °C



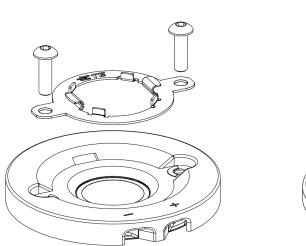
## 2. RECOMMENDED OPTIC INTERFACE.

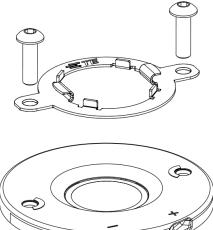
The following Interface of an optic is recommended for use of this Optic Clip.

Recommended Screw type: ISO 7380, M3 Hex button head socket screw A2.

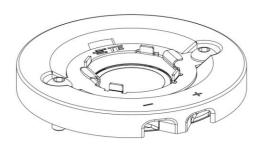
Please note that the head of the screw (pending type selected) can possible interfere with optic reflector design.

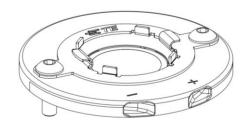
## 1. Exploded views:





## 2. Mounted Optic Clip on LED holder:





(views are not to scale)



# 3. Recommended Optic interface dimensions:

