	8		7	6
	THIS DRAWING IS UNPUBLISHED. RELEASED FOR C COPYRIGHT 20 BY TYCO ELECTRONICS CORPORATION. ALL RIG		20	
	PART REVISION DESC	RIPTION	FEED TYPE	ATLANTIC VERSION TERMINATOR INTERFACE ADAPTER
	2837051-2 C FINE CRIMP 7-2837051-1 C MECHANICA 7-2837051-2 C PNEUMATIC	HEIGHT ADJUST HEIGHT ADJUST L AND CRIMP ING KIT C AND CRIMP ING KIT	MECHANICAL PNEUMATIC MECHANICAL PNEUMATIC	
D	7-2837051-7 A CRIMP T	OOLING KIT	-	
	APPLICATOR DATA CRIMP SIZE TYPE WIRE 3.00 mm [.118] F INSUL 3.65 mm [.144] F APPLICATOR INSTRUCTIONS 408-35042			
С	5.56-6.32 mm [.219249 IN] TERMINAL NONE APPLICATION SPECIFICATION - TERMINALS APPLIED 6	DELPHI CRIMP SP MINAL INSULATION D 22.75-3.00 mm [.108 - - TE TERMINAL DEL 3311051-2	IAMETER RANGE	
	WIRE SIZE SIZE CRIMP HEIGHT mm [INCH] 2.50mm2 2.00+/-0.05 [.079+/	CRIMP H REFEREN 002]		
В	 RECOMMENDED SPARE PARTS REFER TO SUPPLIED INSTRUCTION STORAGE OF APPLICATOR. APPLY PART NUMBER 2-23419-6 LC CRIMP HEIGHT REFERENCE SETTING APPLICATOR WAS QUALIFIED AT TH NECESSARY WHEN RUNNING APPLICA UNLESS SPECIFIED OTHERWISE TOR DOCUMENT, 101-35000. TERMINAL LUBRICANT IS RECOMMENT 	OCTITE TO THREADS G WAS THE SETTING E FACTORY. ADJUS TOR IN THE FIELD QUE VALUES SHALL	OF ITEM 242. USED WHEN THE IMENT MAY BE	
A	FOR LARGEST WIRE SI THAN THE VALUE SHOW	ZE. CRIMP N MAY CAUS	HEIGHT REFEF E DAMAGE TO	HEIGHT REFERENCE SETTING RENCE SETTINGS GREATER THE CRIMP TOOLING, R SETUP AND ADJUSTMENTS

AMP 4805 REV 31MAR2000

NG

5

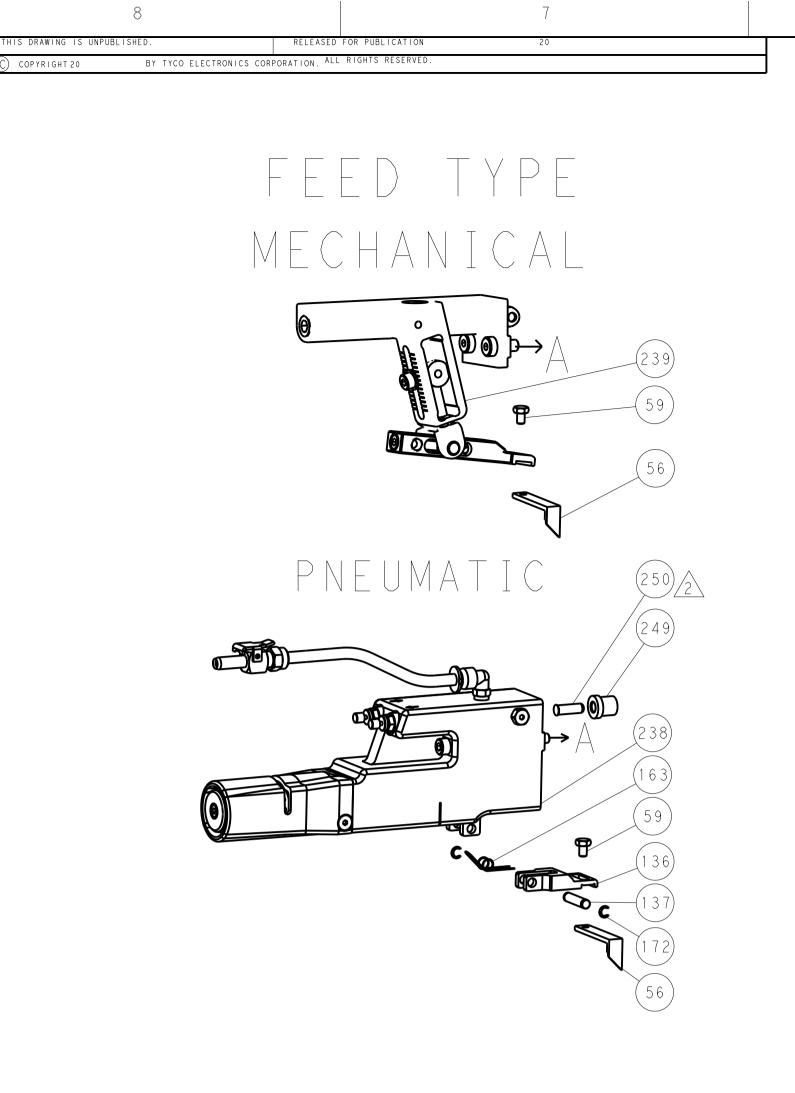
S.

ATLANTIC VERSION Shown on sheets 1 of 4 & 2 of 4 (Pacific version shown on sheets 3 of 4 & 4 of 4) THIS DRAWING IS A CONTROLLED DOCUME THIS SUBJECT TO CHANGE AND THE CC SHOULD BE CONTACTED FC DIMENSIONS: MM

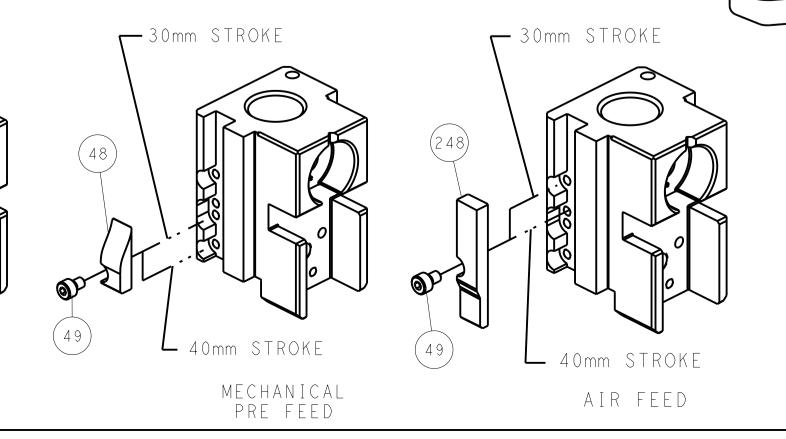
	2													
LOC	DIST		REVISIONS											
А	66	Ρ	LTR	DESCRIPTION		DATE	DWN	APVD						
			А	RELEASED		01MAR2018	ΚH	СТ						
			В	ECR-19-001314		25JAN2019	FL	СТ						
			С	ECR-19-003925		13MAR2019	ΜZ	ΥY						
			C 1	ECR-21-006034		04JUN2021	LJ	ΥY						

1	-	1	_	2119640-1	PUSH ROD, AIR FEED	250	
1	-	1	-	1803259-1	BUSHING, FLANGED	249	
1	-	1	-	2119641-1	FEED CAM, AIR FEED	248	
1	1	1	1	2119082-3	CAM, SNAIL, INSULATION ADJUSTMENT	244	
				2079764-1	WASHER, WAVE SPRING, CREST-TO-CREST	243	
1	1	1		2119083-1 7-18023-7	RETAINER, INSULATION DIAL	242	
-	1	_	1	2119580-1	SCR, SKT HD CAP M3 X 4.0 MECHANICAL FEED ASSEMBLY	239	
1	_	1	-	2063440-1	AIR FEED MODULE	238	
2	_	2	_		RING, RETAIN, EXTERN, 3/16 CRESCENT ⁻	172	
REF	REF	REF			COUNTER, MAGNETIC	164	
1	-	1	-		SPRING, FEED FINGER	163	
1	_	1	_	3-23627-7	PIN, RETAIN, GRVD, 3/16 X .854	137	
1	-	1	_	2119799-1	HOLDER, FEED FINGER, AF	136	
1	1	1	1	2119955-1	ASSY, LUBRICATOR, SIDE FEED	113	
1	1	1	1	2844908-1	SCREW, LOCKING	99	
1	1	1	1	2844907-1	POST, LOCKING	98	
1	1	1	1	455888-4	SPACER, CRIMPER	82	
1	1	1	1	1803607-1	DOCUMENTATION PACKAGE	71	
1	1	1	1	2119791-5	DEPRESSOR, WIRE	70	
1	1	1	1	2119740-1	TAG, IDENTIFICATION .	67	
2	2	2	2	2168078-1	SCREW, DRIVE, RH, RoHS, 2 x .188	66	
1	1	1	1	2168083-2	SCR, SKT HD CAP, RoHS, M4 X 8.0	60	
1	1	1	1	5-18022-5	SCR, HEX HD CAP, M4 X 6.0	59	
	1				FEED PAWL	56	
4	4	4	4	2168083-3	SCR, SKT HD CAP, Rohs, M4 X 12.0	54 53	
	<u> </u>			2168083-3	SCR, SKT HD CAP, Rohs, M4 X 12.0	52	
1	1	1		5018030-1 811242-5	NUT, HEX, REG, R∘HS, M3 BUMPER, HOLD DOWN	52	
1	1	1	1	690753-2	SPACER, TONKER	50	
1	2	1	2	18023-9	SCR, SKT HD CAP M4 X 6.0	49	
-	1	_	1	2119652-1	FEED CAM, PRE FEED	48	
_	1	_	1	2119653-1	FEED CAM, POST FEED	47	
1	1	1	1	1803583-9	APPLICATOR BASIC ASSEMBLY, SF	46	
1	1	1	1	1803515-1	RAM ASSEMBLY, SF ATLANTIC	44	
1	1	1	1	1803602-1	SCR, BHSC, RoHS (M8 X 25)	4 1	
1	1	1	1	1752356-1	SUPPORT, TERMINAL	34	
2	2	2	2	2079383-5	SCR, BHSC, RoHS (M4 X 20)	33	
2	2	2	2	3 - 2 8 4 4 9 6 2 - 0	SPACER, CYLINDRICAL, STRIP GUIDE	30	
1	1	1	1	2844992-1	ASSEMBLY, STRIP GUIDE	29	
1	1	1	1	455888-3	SPACER, CRIMPER	28	
1	1	1	1	1320928-2	STRIP GUIDE	24	
1	1	1	1	2168083-2	SCR, SKT HD CAP, RoHS, M4 X 8.0	21	
2	2	2	2	1 - 18028 - 2	WASHER, FLAT, REG M4	20	
1	1	1	1	2119533-1	STRIPPER, SIDE FEED	19	
1	1	1			INSERT, SHEAR	13	
1	1	1			SPRING, COMPRESSION	12	
	1	1		1 - 356885 - 4 2119805 - 1	STOP, SHEAR SHEAR HOLDER, FRONT		
1	1	1		1803095-1	FLOATING SHEAR, FRONT	10	
2	2	1	1	8-1803318-0	ANVIL, COMBINATION	8	
1	1	1	1	1 - 2 4 0 6 4 1 - 7	SPACER .	7	
-	-	-	-	-	- ·	6	
1	1	1	1	2119757-8	DEPRESSOR, SHEAR	5	
1	1	1	1	3-238011-5	BLOCK, CRIMPER SPACER	4	
2	2	1	1	9-1803187-9	CRIMPER, INSULATION F	3	
1	1	1	1	455888-4	SPACER, CRIMPER	2	
2	2	1	1	5-1803470-3	CRIMPER, WIRE F	1	
- 7 2	- 7 1	- 2	- 1	PART NO	DESCRIPTION	ITEM	
		_		dwn 15JAN2018	1	NO	
⊾ CONTROLL D FOR THE	ING ENGINE LATEST REV	TRONICS CORF ERING ORGANI ISION.		<u>К.HUANG</u> снк 15.JAN2018	TE Connectivity Harrisburg, PA 17105-3608		
0.	TOLERAN THERWISI	CES UNLE E SPECIF		L.ZHANG APVD 15JAN2018	NAME		
0 PL		±-		L.ZHANG PRODUCT SPEC	Ocean Side Feed		
PL 2 PL	C : C :	±- ±-		-	Applicator -		
] 3 PL 4 PL	C : C :	±- ±-		APPLICATION SPEC	SIZE CAGE CODE DRAWING NO REST	RICTED TO	
ANGL FINI:	<u> </u>	<u>±</u> ·	-		A 00779 C=2837051	-	
		-	ŀ	Customer Accessible P		REV 1	

ustomer Accessible Production Drawing SCALE 1:2 SHEET 1 of 4 REVC1 SHEETS 3 & 4 ARE NOT REQUIRED FOR ATLANTIC VERSION







┏-30mm STROKE

40mm STROKE

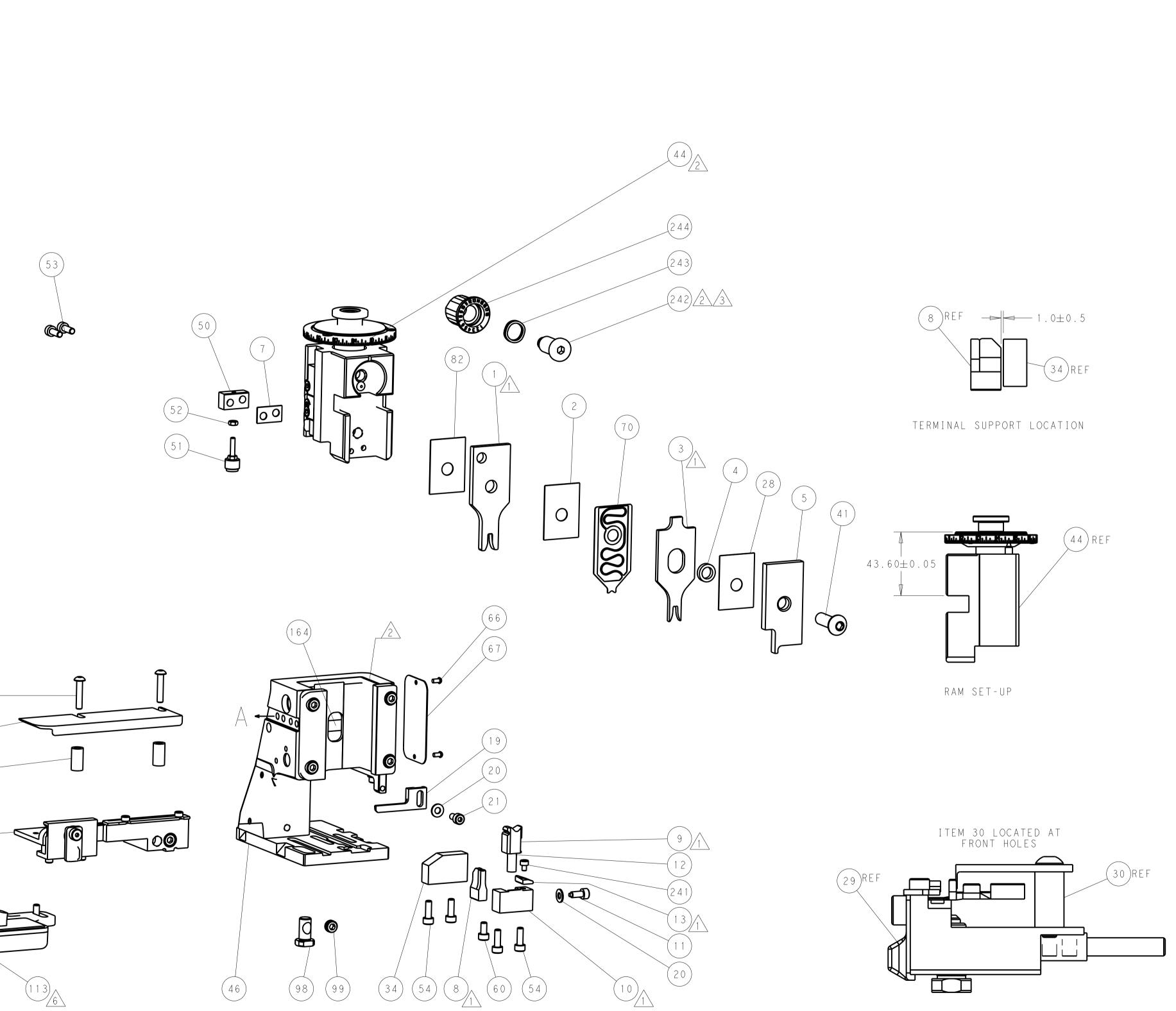
MECHANICAL Post feed

 $\left(47\right)$

ap-

(49)

AMP 4805 REV 31MAR2000



3

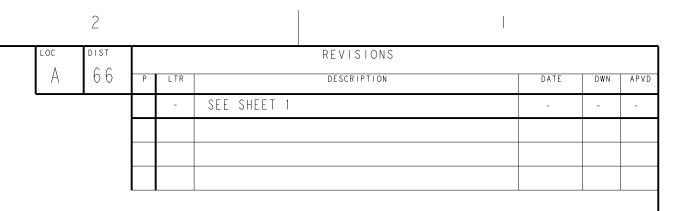
ATLANTIC VERSION Shown on sheets 1 of 4 & 2 of 4 (Pacific version shown on sheets 3 of 4 & 4 of 4)

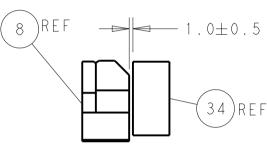
THIS DRAWING IS A CONTROLLED DO IT IS SUBJECT TO CHANGE AND TH SHOULD BE CONTACTE DIMENSIONS: mm

5

(33)

4





FEED TRACK POSITION GUIDE BY INSULATION BARREL

DOC UI THE TED	WENT FOR TYCO ELECTRONICS CORPORATION CONTROLLING ENGINEERING ORGANIZATION FOR THE LATEST REVISION.	dwn K.HUANG chk	5JAN2018 5JAN2018				TE Connectivity Harrisburg, PA 17105-36	08
-1	TOLERANCES UNLESS OTHERWISE SPECIFIED: 0 PLC ±- 1 PLC ±- 2 PLC ±- 3 PLC ±- 3 PLC ±-	L.ZHANG APVD L.ZHANG PRODUCT SPEC - APPLICATION SPEC	15JAN2018	NAME			Side Feed Dicator	
	A PLC ±- ANGLES ±- FINISH	WEIGHT		s i ze	cage code 00779	drawing no		RESTRICTED TO
		Customer Acc SHEET				ing	scale <u>1:2</u> sheet 2 of ED FOR ATLANTIC	4

Image: Part of the continues AL SPC SUMMER PACT C VERSION TOPIC VERSION	Party or to contract to control 1: the control Party or to control to control 1: the control Party or to control to control to control to the contr		8		1		6
$\frac{1}{12} \frac{1}{12} \frac$	VILAGE: PERSONAL PERSONAL PERSONAL PERSONAL Z.283735*** C FINE CRIME HIGHT TALLOST MECHANICAL Z.283735*** C FINE CRIME HIGHT TALLOST MECHANICAL Z.283735*** C FINE CRIME HIGHT TALLOST MECHANICAL Z.283735*** C FINE CRIME HIGHT FINE CRIME HIGHT MEDICATION HIGHT FINE CRIME HIGHT FINE CRIME HIGHT FINE CRIME HIGHT MEDICATION HIGHT FINE CRIME HIGHT FINE CRIME HIGHT FINE CRIME HIGHT MEDICATION HIGHT FINE CRIME HIGHT FINE CRIME HIGHT FINE CRIME HIGHT THEMANAL FINE CRIME HIGHT FINE CRIME HIGHT FINE CRIME HIGHT FINE CRIME HIGHT SIGNATION FINE CRIME HIGHT FINE CRIME HIGHT FINE CRIME HIGHT FINE CRIME HIGHT SIGNATION FINE CRIME HIGHT FINE CRIME HIGHT FINE CRIME HIGHT FINE CRIME HIGHT SIGNATION F	C COPYRIGHT 20		EASED FOR PUBLICATION N. ALL RIGHTS RESERVED.	20		
$\frac{2 + 22 + 22 + 2}{2 + 22 + 3 + 2} = \frac{1}{2 + 1 + 1} + \frac{1}{12 +$	2 2837257:2 2 INET DOLY? LEGIT ADJAST YNEUWATCO 2 -2837257:2 4 CRYPT COLYME RYT 2 -2837257:2 -28:2 CRYPT COLYME RATE 2 -28:2 -28:2 CRYPT COLYME RATE 2 -28:2 -28:2 -28:2 2 -28:2 -28:2 -28:2 2 -28:2 -28:2 -28:2 2 -28:2 -28:2 -28:2 2 -28:2 -28:2 -28:2 2 -28:2 -28:2		REVISION	DESCRIPTION	FEED T	YPE	INTERFACE ADAPTER
2 MARGON 2 A COMPTON 100 LINE COLL APPELICATION REPORT APPELICATION REPORT COMPTON 200 CONTROL COLL CONTROL COLL APPELICATION REPORT CONTROL COLL CONTROL COLL CONTROL COLL CONTROL COLL APPELICATION REPORT CONTROL COLL CONTROL COLL CONTROL CONTROL CONTROL COLL CONTROL CON	25-2837551-7 A CB14P TOOLING RTT APPLICATO3 DATA CB14F 3.60 mr 1 102 F F18F 3.60 mr 1 102 F RALESTER VIEWERS IN TOOLING RTT CB14F 3.60 mr 1 102 F RALESTER VIEWERS INFORMATION BALEST CB14F 3.60 mr 1 102 F RALESTER VIEWERS INFORMATION BALEST CB14F 3.60 mr 1 102 F RALESTER VIEWERS INFORMATION BALEST CB14F 3.60 mr 1 102 F RALESTER VIEWERS INFORMATION BALEST CB14F 3.60 mr 1 102 F CB14F 3.75 mr 1 102 F CB14F 4.75 mr 1 102 F CB14F 4.75 mr 1 102 F CB14F 100 mr 1 101 F S140 105 F </td <td></td> <td></td> <td></td> <td></td> <td></td> <td></td>						
APPLICATOS DATA STMP STMP <	AFP-ICATO3 DATA WIRE S.G. YM, L.1181 AFLICATO3 DATA AFLICATO3 DATA FIRMUL 36.53 YM, L.1181 FIRMUL 36.53 YM, L.218 YM, L.1181 FIRMUL 36.53 YM, L.218 YM, L.21						
AF*2_ICATOR LATA CHMP 577 NITE ACC: + 1 AF*2_ICATOR LATA CHMP 577 INSUL (ACC: + 1) I AF*2_ICATOR LATA E	APPLICATOR DATA GRIMF 3.05 rm (1.183 °) TSBUTNAL DATA: D.144. TERMINAL DI.PFL CEIMP SECOFICATION TSBUTNAL DATA: D.144. TERMINAL DI.PFL CEIMP SECOFICATION TSBUTNAL DATA: D.144. TERMINAL C38 353.42 TSBUTNAL DATA: D.144. TERMINAL C38 353.42 TSBUTNAL DATA: D.144. TERMINAL C38 353.42 C48 364.41 C48 364.41 C48 364.41 C48 364.42 C48 374.42						
APPLICATOR SATA STMP STAF STAF <t< td=""><td>APPLICATOR DATA State So or 1: 1142 MITE SO OF 1: 1142 MIT</td><td></td><td></td><td></td><td></td><td></td><td></td></t<>	APPLICATOR DATA State So or 1: 1142 MITE SO OF 1: 1142 MIT						
APPLICATOS DATA STMP STMP <	AFP-ICATO3 DATA WIRE S.G. YM, L.1181 AFLICATO3 DATA AFLICATO3 DATA FIRMUL 36.53 YM, L.1181 FIRMUL 36.53 YM, L.218 YM, L.1181 FIRMUL 36.53 YM, L.218 YM, L.21						
$\frac{e^{-y}}{12} $	CRIMP HEIGHT SIZE TYPE RECOMMENDED SPARE PARTS CRIMP HEIGHT CRIMP HEIGHT CRIMP HEIGHT WIRE CRIMP HEIGHT CRIMP HEIGHT CRIMP HEIGHT CRIMP HEIGHT WIRE CRIMP HEIGHT CRIMP HEIGHT CRIMP HEIGHT CRIMP HEIGHT WIRE CRIMP HEIGHT CRIMP HEIGHT CRIMP HEIGHT CRIMP HEIGHT VIRE CRIMP HEIGHT CRIMP HEIGHT CRIMP HEIGHT CRIMP HEIGHT VIRE CRIMP HEIGHT CRIMP HEIGHT CRIMP HEIGHT CRIMP HEIGHT VIRE CRIMP HEIGHT CRIMP HEIGHT CRIMP HEIGHT CRIMP HEIGHT VIRE CRIMP HEIGHT CRIMP HEIGHT CRIMP HEIGHT CRIMP HEIGHT VIRE CRIMP HEIGHT CRIMP HEIGHT CRIMP HEIGHT CRIMP HEIGHT VIRE CRIMP HEIGHT CRIMP HEIGHT CRIMP HEIGHT CRIMP HEIGHT CRIMP HEIGHT VIRE CRIMP HEIGHT CRIMP HEIGHT <td></td> <td></td> <td></td> <td></td> <td></td> <td></td>						
CELEW C. S. P. 1990 INSTITUTION CELEW: 1997 INSTITUTION SUBSTITUTION INSTITUTION SUBSTITUTION	CRIMP SIZE TYPE CRISE S.C. MP. 1143 F ADS-35042 Seminitian F ADS-35042 TAXI TERMINAL DATA: DELPHI TERMINAL DELPHI CRIMP SPECIFICATION TERVINAL DATA: DELPHI TERMINAL SSUDATION DIANTICE RAVE SSUDATION DIANTICE RAVE SSIDE S.S. 32 mm 1 2 9 .243 INI SSUDATION DIANTICE RAVE SPECIFICATION AONE F SUDATION DIANTICE RAVE SPECIFICATION AONE SSUDATION DIANTICE RAVE SPECIFICATION AONE SSUDATION DIANTICE RAVE SSUDATION CELIMP HEIGHT SSUDATION DIANTICE RAVE SSUDATION CELIMP HEIGHT SSUDATION DIANTICE RAVE SSUDATION CELIMP HEIGHT SSUDATION DIANTICE RAVE SSUDATIONAL CELIMP HEIGHT SSUDATION DIANTICE RAVE STERVINAL S APPLICATOR CELIMP HEIGHT SSUDATION DIANTICE RAVE SSUDATIONAL SAP						
$\begin{array}{c c c c c c c c c c c c c c c c c c c $	WIRE 3 CO YND 1.130 T APPICATOR YSTELENTICS T APPICATOR TAXI TERMINAL APPICATOR TAXI TERMINAL APPICATOR TAXI TERMINAL APPICATOR TOPALY APPICATOR ACRE APPICATOR APPICATOR APPI	APPLIC	ATOR DATA				
APPLICATION Image: Structure in the structure	APPLICATOR INSTRUCTIONS TERNINAL DATA DELPHI TERVINAL DELPHI TERVINAL DELPHI CRIMP SPECIFICATION TERNINAL NAME TAXI TERMINAL GIFE STEPLENGTH Important Instruction Diamiter Basis Store.g.z.v.l.20.cs0.n. Important Instruction Diamiter Basis FERNINAL NAME NOAE APPLICATION NOAE ITERNINAL SAPPLIED NOAE ITERNINAL SAPPLIED NOAE ITERNINAL SAPPLIED NOAE ITERNINAL BLIPHI TERNINAL Iterninal indexized STORES CRIMP HEIGHT STORES			-			
408 35542 ### THR THAL DATA DELPHI TERMINAL DELFHI CSTPF SPECIFICATION THR THAL WAYE TAXI TERMINAL DELFHI CSTPF SPECIFICATION WIRE STRING ART TERMINAL MALE TOM DIAGETS FARCE WIRE STRING ART TERMINAL MALE TOM DIAGETS FARCE Sectorization	Z08 33042 TERMINAL DATA: DELFFL TERMINAL DEPHINAL NAME: TAXI TERMINAL WIRE STOP LENGTH WIRE STOP LENGTH WIRE STOP LENGTH WORK 100 Rebe ITERMINAL SAPPLICATION Rebe Rebe ITERMINALS APPLICATION Reperted and the stop of						
IT IMPARE NAME - TAXE I FRANTAL CREE STRIP LEVOID CREE STRIP LEVOID Stress Structure Stresstructure Stress Stru	TERMINAL VAME: TAXI TERMINAL WIRE STRIP LENGTH 0.36-6.32 mtl.219-249 INI VONE 1 ERMINAL APPLICATION YOUR 1 ERMINAL VONE 1 ERMINAL VERTIFICATION VONE 1 ERMINAL VERTIFICATION	408-3	5042				
IT IMPARE NAME - TAXE I FRANTAL CREE STRIP LEVOID CREE STRIP LEVOID Stress Structure Stresstructure Stress Stru	TERMINAL VAME: TAXI TERMINAL WIRE STRIP LENGTH 0.36-6.32 mtl.219-249 INI VONE 1 ERMINAL APPLICATION YOUR 1 ERMINAL VONE 1 ERMINAL VERTIFICATION VONE 1 ERMINAL VERTIFICATION						
NIEE STITE I ISGII FPSTMAL YASULATION DIAMETER SAUCE Side 22 um 1.212-242 A SZL-55-3.0 mm. (.G. IB INI FBYTMA. NOC APHLICETION NOC TERMINAL DELPHI TENTIAL TERMINAL DELPHI TENTIAL TETERINAL DELPHI TENTIAL TETERINAL DELPHI TENTIAL TETERINAL DELPHI TENTIAL TETERINAL DELPHI TENTIAL SILDE CETERINAL WIRE CZIMP HEICUT SIDACT SZUMP HEICUT SZUMP HEICUT SZUM	WIRE STRIP LENGTH Image: Construction of the second of	TERMINAL DAT.	A: DELPHI TERMIN.	AL DELPHI CRIMP	SPECIFICATI(N	
Sister Sizme L2 5: 20 NU Q2 75-1:20 mu (G2, 115 NU) IPPELE CATION ROME SPECIFICATION ROME SPECIFICATION ROME TERMINALS APPLIED SPECIFICATION ROME SPECIFICATI	S 56-6.32 mr I.2'9243 INI Ø2.73:3.33 mr I.108118 INI TERMINAL NOR - APPLICATION - - TERMINAL APPLIED - TERMINAL DELPHI TERMINAL TE TERMINAL TERMINAL DELPHI TERMINAL TE TERMINAL TERMINAL DELPHI TERMINAL TE TERMINAL TE TERMINAL TE TERMINAL TE TERMINAL TE TERMINAL TE TERMINAL TE TERMINAL SIZE CRIMP HEIGHT WIRE CRIMP HEIGHT SIZE CRIMP HEIGHT CRIMP				DIAMFTER RAN	GE	
APPLICATION TETTER INALS APPLIED TERMINALS APPLIED ETTER INAL TETER NAL TETER NA	APPLICATION SPECIFICATION TERMINALS APPLIED TERMINAL SPPLIED CRIMP HEIGHT SIZE CRIMP HEIGHT	5.56-6.32 mm [.2	19249 IN]				
TERMINALS AFFLIED TOTATIONALS AFFLIED TOTATIONALS AFFLIED TOTATIONALS AFFLIED STATE TOTATIONALS AFFLIED TOTATIONALS AFFLIED STATE	TERMINALS APPLIED TETERMINAL TETERMINAL 3311051-1 15450663 3311051-2 B46314 WIRE SIZE CRIMP HEIGHT CRIMP HEIGHT AREFERENCE SETTING 2.50mm2 2.0017-3.05 C.073+7002: 8.6 WIRE SIZE RECENSE PARTS A RECOMMENDED SPARE PARTS A REFER TO SUPPLIED INSTRUCTION SHEET FOR CLEANING, LUBRICATION AND STORAGE OF APPLICATOR. A REFER TO SUPPLIED INSTRUCTION SHEET FOR CLEANING, LUBRICATION AND STORAGE OF APPLICATOR. A REFER TO SUPPLIED INSTRUCTION SHEET FOR CLEANING, LUBRICATION AND STORAGE OF APPLICATOR. A REFER TO SUPPLIED INSTRUCTION SHEET FOR CLEANING, LUBRICATION AND STORAGE OF APPLICATOR. A REFER TO SUPPLIED INSTRUCTION SHEET FOR CLEANING, LUBRICATION AND STORAGE OF APPLICATOR. A REFER TO SUPPLIED INSTRUCTION SHEET FOR CLEANING. LUBRICATION AND STORAGE OF APPLICATOR. CRIMP HEIGHT REFERENCE SETTING WAS THE SETTING USED WHEN THE APPLICATOR. A SUBMIFIED AT THE FACTOR. A REFER TO SUPPLIED OTHERWISE TOROUE VALUES SHALL BE USED PER * WARNING ON INSTAL FOR LARGE THAN THE SETTING. A REFER TO SUPPLIED OTHERWISE TOROUE VALUES SHALL BE USED PER * WARNING	APPLICATION 🦳	- NONE	-	-		
331°CS1-1 1545862 331°CS1-2 846314 W172E CRIMF HEIGHT CRIMF HEIGHT REFERENCE SITE MADE S1ZE CRIMF HEIGHT CRIMF HEIGHT REFERENCE SITE MADE S1ZE CRIMF HEIGHT CRIMF HEIGHT REFERENCE SITE MADE X12E CRIMF HEIGHT CRIMF HEIGHT REFERENCE SITE MADE X12E CRIMF HEIGHT CRIMF HEIGHT REFERENCE SITE MADE X12E CRIMF HEIGHT ANDE STARE FATS REFERENCE SITE MADE X12E CRIMF HEIGHT MADE STARE FATS REFERENCE SITE MADE X12E CRIMF HEIGHT MADE STARE FATS REFERENCE SITE MADE X12E CRIMF HEIGHT MADE STARE FATS REFERENCE SITE MADE X12E CRIMF HEIGHT MADE STARE FATS REFERENCE SITE MADE X12E CRIMF HEIGHT MADE STARE MADE CRIMF HEIGHT X12E CRIMF HEIGHT METON HEIGHT STARE FATS REFERENCE SITE MADE X12E CRIMF HEIGHT STARE MADE STARE FATS REFERENCE SITE MADE X12E CRIMF HEIGHT STARE MADE STARE FATS REFERENCE SITE MADE X12E	3311051-1 154588663 3311051-2 846314 WIRE CRIMP HEIGHT REFERENCE SETTING SIZE Imm LINCHI REFERENCE SETTING 2.50mm2 2.00+/-0.05 [.073+/002] 8.6 Imm CINCHI REFERENCE SETTING 2.50mm2 2.00+/-0.05 [.073+/002] 8.6 Imm CINCHI REFERENCE SETTING 2.50mm2 2.00+/-0.05 [.073+/002] 8.6 Imm CINCHI REFERENCE SETTING Imm CINCHI REFERENCE SETTING USED WHEN THE ADUST Imm CINCHI REFERENCE Imm CINCHI REFERENCE Imm CINCHI REFERENCE Imm CINCHI <td></td> <td>APPLIED 6</td> <td></td> <td></td> <td></td> <td></td>		APPLIED 6				
SIPE ORINP FEIGHT ORINP FEIGHT RIP: REVEES IT THE REVERSE	WIRE CRIMP HEIGHT CRIMP HEIGHT SIZE mm LINCHI REFERENCE SETTING 2.50mm2 2.001/-0.05 I.079+/0021 8.6 A RECOMMENDED SPARE PARTS 8.6 A REFER TO SUPPLIED INSTRUCTION SHEET FOR CLEANING, LUBRICATION AND STORAGE OF APPLICATOR. *WARNING APPLY PART NUMBER 2-23419-6 LOCTITE TO THREADS OF ITEM 242. ON INSTAL FOR LARGE FOR LARGE FOR LARGE THAN THE APPLICATOR WAS OLALIFIED AT THE FACTORY. ADJUSTMENT MAY BE NECESSARY WHEN RUNNING APPLICATOR IN THE FIELD. *WARNING ET HAN THE REFERENCE SETTING WAS THE SETTING USED WHEN THE REFERENCE SETTING WAS OLALIFIED AT THE FACTORY. ADJUSTMENT MAY BE NECESSARY WHEN RUNNING APPLICATOR IN THE FIELD. *HAN THE REFERENCE SHALL BE USED PER						
SIZE mm IINCHI WEMI REFIRENCE SETTING 2.03mm2 2.00-4-0.03 I.079-40021 8.6 A 2.00-4-0.03 I.079-40021 8.6 Image: Stars Parts S.6 A Recommended Spars Parts A Recommended Spars Parts A Reference Storact of APPLICATOR Storact of APPLICATOR APPLY Part NUMBER 2-23419-6 LOCTITE TO THREADS OF ITEV 242. A Contain Higher Height Net Setting Was the Setting USED WHEY THE APPLICATOR WAS GUALFIED AT THE FACTORY ADJUSTMENT MAY 38 Necessary WHEN RUNKING APPLICATOR IN THE FIELD. S. UNESS SPECIFIED OTHERWISE TOROUT VALUES SHALL DE USED PER DOCUMENT, TO TESSCO. A TERMINAL LUBRICANT IS RECOMMENDED. Implied SAME AS ITEM ITEM DESCRIPTION SALES FOR UNEER SHALL DE USED PER DOCUMENT, TO TESSCO. A TERMINAL LUBRICANT IS RECOMMENDED. Implied SAME AS ITEM ITEM DESCRIPTION SALES FOR UNEER SHALL DE USED PER DOCUMENT, TO TESSCO. REFER TO THE S.USTITUE RECOMMENDED. Implied SAME AS ITEM ITEM DESCRIPTION SALES FOR UNEER SHALL DE USED PER DOCUMENTER SALES FOR UNEER SHALL DE USED PER DOCUMENTER SALES FOR UNEER SHALL DE USED PER DOCUMENTER SALES FOR UNEER SHALL PER SALES FOR UNEER SALES FOR UNEER SHALL PER SALES FOR UNEER	SIZE mm [INCH] REFERENCE SETTING 2.50mm2 2.00+/-0.05 [.079+/002] 8.6 A RECOMMENDED SPARE PARTS A REFER TO SUPPLIED INSTRUCTION SHEET FOR CLEANING, LUBRICATION AND STORAGE OF APPLICATOR. *WARNING A REFER TO SUPPLIED INSTRUCTION SHEET FOR CLEANING, LUBRICATION AND STORAGE OF APPLICATOR. *WARNING APPLY PART NUMBER 2-23419-6 LOCTITE TO THREADS OF ITEM 242. *WARNING ON INSTAL FOR LARGE OF LARGE ON INSTAL FOR LARGE NECESSARY WHEN RUNNING APPLICATOR IN THE FIELD. 5. UNLESS SPECIFIED OTHERWISE TORQUE VALUES SHALL BE USED PER SECTION		19490009	5511051 L	040314		
SIZE Implication Implication REFERENCE SETIIVS 2.50mm2 2.0047-0.05 L 01947-0021 8.6 Implication 8.7 Implication 8.7 <td>SIZE mm [INCH] WENT REFERENCE SETTING 2.50mm2 2.00+/-0.05 [.079+/002] 8.6</td> <td></td> <td></td> <td></td> <td></td> <td><u></u></td> <td></td>	SIZE mm [INCH] WENT REFERENCE SETTING 2.50mm2 2.00+/-0.05 [.079+/002] 8.6					<u></u>	
Image: State in the state	 A RECOMMENDED SPARE PARTS A REFER TO SUPPLIED INSTRUCTION SHEET FOR CLEANING, LUBRICATION AND STORAGE OF APPLICATOR. A APPLY PART NUMBER 2-23419-6 LOCTITE TO THREADS OF ITEM 242. A APPLY PART NUMBER 2-23419-6 LOCTITE TO THREADS OF ITEM 242. A APPLY PART NUMBER 2-23419-6 LOCTITE TO THREADS OF ITEM 242. A APPLY PART NUMBER 2-23419-6 LOCTITE TO THREADS OF ITEM 242. A APPLY PART NUMBER 2-23419-6 LOCTITE TO THREADS OF ITEM 242. A APPLY PART NUMBER 2-23419-6 LOCTITE TO THREADS OF ITEM 242. A APPLY PART NUMBER 2-23419-6 LOCTITE TO THREADS OF ITEM 242. A APPLY PART NUMBER 2-23419-6 LOCTITE TO THREADS OF ITEM 242. A APPLY PART NUMBER 2-23419-6 LOCTITE TO THREADS OF ITEM 242. A APPLY PART NUMBER 2-23419-6 LOCTITE TO THREADS OF ITEM 242. A APPLY PART NUMBER 2-23419-6 LOCTITE TO THREADS OF ITEM 242. A APPLY PART NUMBER 2-23419-6 LOCTITE TO THREADS OF ITEM 242. A APPLY PART NUMBER 2-23419-6 LOCTITE TO THREADS OF ITEM 242. A APPLY PART NUMBER 2-23419-6 LOCTITE TO THREADS OF ITEM 242. A APPLY PART NUMBER 2-23419-6 LOCTITE TO THREADS OF ITEM 242. A APPLY PART NUMBER 2-23419-6 LOCTITE TO THREADS OF ITEM 242. A APPLY PART NUMBER 2-23419-6 LOCTITE TO THREADS OF ITEM 242. A APPLY PART NUMBER 2-23419-6 LOCTITE TO THREADS OF ITEM 242. A APPLY PART NUMBER 2-23419-6 LOCTITE TO THREADS OF ITEM 242. A APPLY PART NUMBER 2-23419-6 LOCTITE TO THREADS OF ITEM 242. A APPLY PART NUMBER 2-23419-6 LOCTITE TO THREADS OF ITEM 242. A APPLY PART NUM PART AND A PART AND A	SIZE 📽 🔽	■ mm [INCH]	REFER	ENCE SETTÍN		
 REFER TO SUPPLIED INSTRUCTION SHEET FOR CLEANING, LUBRICATION AND STORAGE OF APPLICATOR. APPLY PART NUMBER 2-23419-6 LOCTITE TO THREADS OF ITEM 242. CRIMP HEIGHT REFERENCE SETTING WAS THE SETTING USED WHEN THE APPLICATOR WAS QUALIFIED AT THE FACTORY, ADJUSTMENT MAY BE NECESSARY WHEN RUNNING APPLICATOR IN THE FIELD. UNLESS SPECIFIED OTHERWISE TORQUE VALUES SHALL BE USED PER DOCUMENT, 101-35000. TERMINAL LUBRICANT IS RECOMMENDED. ENTRY LEVEL APPLICATOR ITEM ITEM DESCRIPTION LIST NUMBER 8-2837051-1 2837051-1 1 WIRE CRIMPER 5-1803634-3 8-2837051-2 2837051-2 141 BASIC SUB -ASSEMBLY 1-1803940-0 	 Refer to supplied instruction sheet for cleaning, lubrication and storage of applicator. Apply part number 2-23419-6 loctite to threads of item 242. Crimp Height Reference setting was the setting used when the applicator was qualified at the factory. Adjustment may be necessary when running applicator in the field. Unless specified otherwise torque values shall be used per 	2.50mm2	2.00+/-0.05 [.	079+/002]	8.6		
 REFER TO SUPPLIED INSTRUCTION SHEET FOR CLEANING, LUBRICATION AND STORAGE OF APPLICATOR. APPLY PART NUMBER 2-23419-6 LOCTITE TO THREADS OF ITEM 242. CRIMP HEIGHT REFERENCE SETTING WAS THE SETTING USED WHEN THE APPLICATOR WAS QUALIFIED AT THE FACTORY, ADJUSTMENT MAY BE NECESSARY WHEN RUNNING APPLICATOR IN THE FIELD. UNLESS SPECIFIED OTHERWISE TORQUE VALUES SHALL BE USED PER DOCUMENT, 101-35000. TERMINAL LUBRICANT IS RECOMMENDED. ENTRY LEVEL APPLICATOR ITEM ITEM DESCRIPTION LIST NUMBER 8-2837051-1 2837051-1 1 WIRE CRIMPER 5-1803634-3 8-2837051-2 2837051-2 141 BASIC SUB -ASSEMBLY 1-1803940-0 	 Refer to supplied instruction sheet for cleaning, lubrication and storage of applicator. Apply part number 2-23419-6 loctite to threads of item 242. Crimp Height Reference setting was the setting used when the applicator was qualified at the factory. Adjustment may be necessary when running applicator in the field. Unless specified otherwise torque values shall be used per 						
 REFER TO SUPPLIED INSTRUCTION SHEET FOR CLEANING, LUBRICATION AND STORAGE OF APPLICATOR. APPLY PART NUMBER 2-23419-6 LOCTITE TO THREADS OF ITEM 242. CRIMP HEIGHT REFERENCE SETTING WAS THE SETTING USED WHEN THE APPLICATOR WAS QUALIFIED AT THE FACTORY, ADJUSTMENT MAY BE NECESSARY WHEN RUNNING APPLICATOR IN THE FIELD. UNLESS SPECIFIED OTHERWISE TORQUE VALUES SHALL BE USED PER DOCUMENT, 101-35000. TERMINAL LUBRICANT IS RECOMMENDED. ENTRY LEVEL APPLICATOR ITEM ITEM DESCRIPTION LIST NUMBER 8-2837051-1 2837051-1 1 WIRE CRIMPER 5-1803634-3 8-2837051-2 2837051-2 141 BASIC SUB -ASSEMBLY 1-1803940-0 	 Refer to supplied instruction sheet for cleaning, lubrication and storage of applicator. Apply part number 2-23419-6 loctite to threads of item 242. Crimp Height Reference setting was the setting used when the applicator was qualified at the factory. Adjustment may be necessary when running applicator in the field. Unless specified otherwise torque values shall be used per 						
 REFER TO SUPPLIED INSTRUCTION SHEET FOR CLEANING, LUBRICATION AND STORAGE OF APPLICATOR. APPLY PART NUMBER 2-23419-6 LOCTITE TO THREADS OF ITEM 242. CRIMP HEIGHT REFERENCE SETTING WAS THE SETTING USED WHEN THE APPLICATOR WAS QUALIFIED AT THE FACTORY, ADJUSTMENT MAY BE NECESSARY WHEN RUNNING APPLICATOR IN THE FIELD. UNLESS SPECIFIED OTHERWISE TORQUE VALUES SHALL BE USED PER DOCUMENT, 101-35000. TERMINAL LUBRICANT IS RECOMMENDED. ENTRY LEVEL APPLICATOR ITEM ITEM DESCRIPTION LIST NUMBER 8-2837051-1 2837051-1 1 WIRE CRIMPER 5-1803634-3 8-2837051-2 2837051-2 141 BASIC SUB -ASSEMBLY 1-1803940-0 	 Refer to supplied instruction sheet for cleaning, lubrication and storage of applicator. Apply part number 2-23419-6 loctite to threads of item 242. Crimp Height Reference setting was the setting used when the applicator was qualified at the factory. Adjustment may be necessary when running applicator in the field. Unless specified otherwise torque values shall be used per 						
 AFEFER TO SUPPLIED INSTRUCTION SHEET FOR CLEANING, LUBRICATION AND STORAGE OF APPLICATOR. APPLY PART NUMBER 2-23419-6 LOCTITE TO THREADS OF ITEM 242. CRIMP HEIGHT REFERENCE SETTING WAS THE SETTING USED WHEN THE APPLICATOR WAS QUALIFIED AT THE FACTORY. ADJUSTMENT MAY BE NECESSARY WHEN RUNNING APPLICATOR IN THE FIELD. UNLESS SPECIFIED OTHERWISE TORQUE VALUES SHALL BE USED PER DOCUMENT, 101-35030. TERMINAL LUBRICANT IS RECOMMENDED. ENTRY LEVEL APPLICATOR ITEM SUBSTITUTION LIST NUMBER SAME AS ITEM ITEM DESCRIPTION SUBSTITUTE PART NUMBER AS ITEM ITEM DESCRIPTION PART NUMBER S-2837051-1 2837051-1 1 WIRE CRIMPER 5-1803834-3 8-2837051-2 2837051-2 3 INSULATION CRIMPER 9-1803834-3 9 9-2837051-2 2-2837051-2 141 BASIC SUB -ASSEMBLY 1-1803940-0 	 Refer to supplied instruction sheet for cleaning, lubrication and storage of applicator. Apply part number 2-23419-6 loctite to threads of item 242. Crimp height reference setting was the setting used when the applicator was qualified at the factory. Adjustment may be necessary when running applicator in the field. Unless specified otherwise torque values shall be used per 						
 Refer to supplied instruction sheet for cleaning, lubrication and storage of applicator. Apply part number 2-23419-6 loctite to threads of item 242. Crimp Height Reference setting was the setting used when the applicator was oullified at the factory. Adjustment may be necessary when running applicator in the field. UNLESS SPECIFIED Otherwise torque values shall be used per document, 101-35000. Terminal lubricant is recommended. ENTRY LEVEL APPLICATOR ITEM ITEM DESCRIPTION SUBSTITUTE PART NUMBER AS ITEM ITEM DESCRIPTION SUBSTITUTE SAME AS ITEM ITEM DESCRIPTION SUBSTITUTE Set 12.2837051-1 Restoration crimper 5-1803834-3 9-2837051-2 Insulation crimper 9-180384-0 	 Refer to supplied instruction sheet for cleaning, lubrication and storage of applicator. Apply part number 2-23419-6 loctite to threads of item 242. Crimp height reference setting was the setting used when the applicator was qualified at the factory. Adjustment may be necessary when running applicator in the field. Unless specified otherwise torque values shall be used per 		NDED SPARE PARTS				
 APPLY PART NUMBER 2-23419-6 LOCTITE TO THREADS OF ITEM 242. CRIMP HEIGHT REFERENCE SETTING WAS THE SETTING USED WHEN THE APPLICATOR WAS QUALIFIED AT THE FACTORY. ADJUSTMENT MAY BE NECESSARY WHEN RUNNING APPLICATOR IN THE FIELD. UNLESS SPECIFIED OTHERWISE TORQUE VALUES SHALL BE USED PER DOCUMENT, 101-35000. TERMINAL LUBRICANT IS RECOMMENDED. ENTRY LEVEL APPLICATOR ITEM SUBSTITUTION LIST PART NUMBER SAME AS ITEM ITEM DESCRIPTION PART NUMBER 8-2837051-1 2837051-1 1 WIRE CRIMPER 5-1803634-3 8-2837051-2 2837051-2 3 INSULATION CRIMPER 9-1803636-9 9-2837051-2 2-2837051-2 141 BASIC SUB -ASSEMBLY 1-1803940-0 	 APPLY PART NUMBER 2-23419-6 LOCTITE TO THREADS OF ITEM 242. CRIMP HEIGHT REFERENCE SETTING WAS THE SETTING USED WHEN THE APPLICATOR WAS QUALIFIED AT THE FACTORY. ADJUSTMENT MAY BE NECESSARY WHEN RUNNING APPLICATOR IN THE FIELD. UNLESS SPECIFIED OTHERWISE TORQUE VALUES SHALL BE USED PER 	2 REFER T) SUPPLIED INSTRU	CTION SHEET FOR CLE.	ANING, LUBRI	CATION AND	
Image: Crimp Height Reference Setting was the setting used when the applicator was gualified at the factory. Adjustment may be necessary when running applicator in the field. ON INSTALLA FOR LARGEST THAN THE VALUES SHALL BE USED PER DOCUMENT, 101-35000. Image: Setting the commended. Image: Setting the commended. Image: Setting the commended. Image: Setting the commended of the commended. Image: Setting the commended of the commended. Image: Setting the commended of the comm	 CRIMP HEIGHT REFERENCE SETTING WAS THE SETTING USED WHEN THE APPLICATOR WAS QUALIFIED AT THE FACTORY. ADJUSTMENT MAY BE NECESSARY WHEN RUNNING APPLICATOR IN THE FIELD. UNLESS SPECIFIED OTHERWISE TORQUE VALUES SHALL BE USED PER 	\wedge		9-6 LOCTITE TO THRE.	ADS OF ITEM	242.	
NECESSARY WHEN RUNNING APPLICATOR IN THE FIELD. IHAN IHE VAL 5. UNLESS SPECIFIED OTHERWISE TORQUE VALUES SHALL BE USED PER DOCUMENT, 101-35000. REFER TO THE Image: Second Content is recommended. REFER TO THE Image: Second Content is recommended. SUBSTITUTION LIST PART NUMBER SAME AS ITEM ITEM DESCRIPTION PART NUMBER 8-2837051-1 2837051-1 WIRE CRIMPER 5-1803634-3 8-2837051-2 INSULATION CRIMPER 9-2837051-1 2-2837051-2 INSULATION CRIMPER 9-2837051-2 2-2837051-2 IHAN IHE VAL	NECESSARY WHEN RUNNING APPLICATOR IN THE FIELD. 5. UNLESS SPECIFIED OTHERWISE TORQUE VALUES SHALL BE USED PER REFER TO	A CRIMP H	EIGHT REFERENCE S	ETTING WAS THE SETT	ING USED WHE	N THE	
S. UNLESS SPECIFIED OTHERWISE FORGE VALUES SHALL BE USED FER INCLUMENT, 101-35000. Image: Comparison of the structure of the struc	J. UNLESS SFECIFIED VINERWISE FORQUE VALUES SHALL DE USED FER	NECESSAF	RY WHEN RUNNING AF	PPLICATOR IN THE FIE	LD.		THAN THE VA
ENTRY LEVEL APPLICATOR ITEM SUBSTITUTION LIST PART NUMBER SAME AS ITEM ITEM DESCRIPTION SUBSTITUTE PART NUMBER 8-2837051-1 2837051-1 1 WIRE CRIMPER 5-1803634-3 8-2837051-2 2837051-2 3 INSULATION CRIMPER 9-1803636-9 9-2837051-1 2-2837051-1 46 BASIC SUB -ASSEMBLY 1803940-9 9-2837051-2 2-2837051-2 141 BASIC SUB -ASSEMBLY 1-1803940-0				SE TORQUE VALUES SHA	ALL BE USED F	° E R	
PART NUMBER SAME AS ITEM ITEM DESCRIPTION SUBSTITUTE PART NUMBER 8-2837051-1 2837051-1 1 WIRE CRIMPER 5-1803634-3 8-2837051-2 2837051-2 3 INSULATION CRIMPER 9-1803636-9 9-2837051-1 2-2837051-1 46 BASIC SUB -ASSEMBLY 1803940-9 9-2837051-2 2-2837051-2 141 BASIC SUB -ASSEMBLY 1-1803940-0	∠6∖ TERMINAL LUBRICANT IS RECOMMENDED.	6 TERMINA	_ LUBRICANT IS RE	COMMENDED.			
PART NUMBER SAME AS ITEM ITEM DESCRIPTION SUBSTITUTE PART NUMBER 8-2837051-1 2837051-1 1 WIRE CRIMPER 5-1803634-3 8-2837051-2 2837051-2 3 INSULATION CRIMPER 9-1803636-9 9-2837051-1 2-2837051-1 46 BASIC SUB -ASSEMBLY 1803940-9 9-2837051-2 2-2837051-2 141 BASIC SUB -ASSEMBLY 1-1803940-0							
PART NUMBER SAME AS ITEM ITEM DESCRIPTION SUBSTITUTE PART NUMBER 8-2837051-1 2837051-1 1 WIRE CRIMPER 5-1803634-3 8-2837051-2 2837051-2 3 INSULATION CRIMPER 9-1803636-9 9-2837051-1 2-2837051-1 46 BASIC SUB -ASSEMBLY 1803940-9 9-2837051-2 2-2837051-2 141 BASIC SUB -ASSEMBLY 1-1803940-0	ENTRY LEVEL APPLICATOR ITEM SUBSTITUTION LIST			ITEM QUE		ТСТ	
NUMBER PART NUMBER 8-2837051-1 2837051-1 1 WIRE CRIMPER 5-1803634-3 8-2837051-2 2837051-2 3 INSULATION CRIMPER 9-1803636-9 9-2837051-1 2-2837051-1 46 BASIC SUB -ASSEMBLY 1803940-9 9-2837051-2 2-2837051-2 141 BASIC SUB -ASSEMBLY 1-1803940-0	PART SAME AS ITEM ITEM DESCRIPTION SUBSTITUTE	PART				SUBSTITUTE	
9-2837051-12-2837051-146BASIC SUB - ASSEMBLY1803940-99-2837051-22-2837051-2141BASIC SUB - ASSEMBLY1-1803940-0	8-2837051-1 2837051-1 1 WIRE CRIMPER 5-1803634-3	8-2837051	-1 2837051-1	1 WIRE C	RIMPER	5 - 1 8 0 3 6 3 4 -	3
	9-2837051-1 2-2837051-1 46 BASIC SUB -ASSEMBLY 1803940-9	9-2837051	-1 2-2837051-1	46 BASIC SUB	-ASSEMBLY	1803940-9	
		9-2837051	-2 2-2837051-2				

7

6

8

AMP 4805 REV 31MAR2000

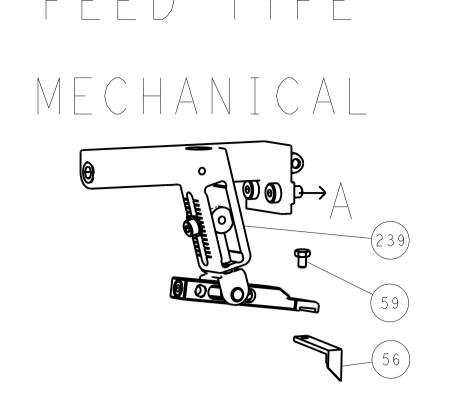
PACIFIC VERSION Shown on sheets 3 of 4 & 4 of 4 (Atlantic version shown on sheets 1 of 4 & 2 of 4)

THIS DRAWING IS A CONTROLLED DO IT IS SUBJECT TO CHANGE AND TH SHOULD BE CONTACTE DIMENSIONS: mm \oplus MATERIAL -

LATION, SET WIRE DISC TO CRIMP HEIGHT REFERENCE SETTING ST WIRE SIZE. CRIMP HEIGHT REFERENCE SETTINGS GREATER VALUE SHOWN MAY CAUSE DAMAGE TO THE CRIMP TOOLING, THE INSTRUCTION SHEET FOR PROPER SETUP AND ADJUSTMENTS.

	-	1	-	2119640-1	PUSH ROD, AIR FEED .	250
	-	1	-	1803259-1	BUSHING, FLANGED .	249
	-	1	1	2119082-3	CAM, SNAIL, INSULATION ADJUSTMENT .	244
	-	1	1	2079764-1	WASHER, WAVE SPRING, CREST-TO-CREST	243
1	-	1	1	2119083-1	RETAINER, INSULATION DIAL	242
	-	1	1	7 - 1 8 0 2 3 - 7	SCR, SKT HD CAP M3 X 4.0	241
	-	-	1	2119580-1	MECHANICAL FEED ASSEMBLY	239
	-	1	-	2063440-1	AIR FEED MODULE	238
	-	2	-	21045-3	RING, RETAIN, EXTERN, 3/16 CRESCENT [.]	172
	-	REF	REF	994970-2	COUNTER, MAGNETIC	164
	-	1	-	240638-1	SPRING, FEED FINGER	163
	-	1	-	2119641-2	FEED CAM, AIR FEED .	151
	-	1	1	2168083-8	SCR, SKT HD CAP, RoHS, M4 X 16	144
	-	4	4	2168083-9	SCR, SKT HD CAP, RoHS, M4 X 20 .	143
	-	-	1	2119653-2	FEED CAM, POST FEED	142
	-	1	1	1 - 1803583 - 0	APPLICATOR BASIC ASSEMBLY, SF	1 4 1
	_	1	1	1803516-1	RAM ASSEMBLY, SF PACIFIC	140
	_	1	_	3 - 2 3 6 2 7 - 7	PIN, RETAIN, GRVD, 3/16 X .854	1 3 7
	_	1	_	2119799-1	HOLDER, FEED FINGER, AF	136
	_	1	1	2119955-1	ASSY, LUBRICATOR, SIDE FEED	113
	_	1	1			
	-	1	1	2844908-1	SCREW, LOCKING	99
	-	1	1	2844907-1	POST, LOCKING	98
	-	1	1	455888-4	SPACER, CRIMPER	82
	-	1	1	1803607-1	DOCUMENTATION PACKAGE	71
	-	1	1	2119791-5	DEPRESSOR, WIRE	70
	-	1	1	2119740-1	TAG, IDENTIFICATION .	67
	-	2	2	2168078-1	SCREW, DRIVE, RH, RoHS, 2 x .188	66
	-	1	1	5-18022-5	SCR, HEX HD CAP, M4 X 6.0	59
	-	1	1	1338683-8	FEED PAWL .	56
	-	2	2	2168083-3	SCR, SKT HD CAP, RoHS, M4 X 12.0 .	53
	-	1	1	5018030-1	NUT, HEX, REG, RoHS, M3	52
	-	1	1	811242-5	BUMPER, HOLD DOWN	51
	-	1	1	690753-2	SPACER, TONKER	50
	-	1	2	18023-9	SCR, SKT HD CAP M4 X 6.0	49
	_	-	1	2119652-1	FEED CAM, PRE FEED	48
	_	1	1	1803602-1	SCR, BHSC, RoHS (M8 X 25)	41
_	_	1	1	1752356-1	SUPPORT, TERMINAL	34
	_	2	2	2079383-5	SCR, BHSC, RoHS (M4 X 20)	33
	_	2	2	3-2844962-0		30
	_	<u>_</u> 1	<u></u>		SPACER, CYLINDRICAL, STRIP GUIDE	
	-	1	1	2844992-1	ASSEMBLY, STRIP GUIDE	29
	-			455888-3	SPACER, CRIMPER	28
	-	1	1	1320928-2	STRIP GUIDE	24
	-	1	1	2168083-2	SCR, SKT HD CAP, RoHS, M4 X 8.0	21
	-	2	2	1 - 1 8 0 2 8 - 2	WASHER, FLAT, REG M4	20
	-	1	1	2119533-1	STRIPPER, SIDE FEED	19
	-	1	1	2119806-1	INSERT, SHEAR	13
1	-	1	1	3 - 2 2 2 8 0 - 3	SPRING, COMPRESSION .	12
	-	1	1	1 - 356885 - 4	STOP, SHEAR	11
	-	1	1	2119805-1	SHEAR HOLDER, FRONT	10
	-	1	1	1803095-1	FLOATING SHEAR, FRONT	9
	1	1	1	8 - 1803318 - 0	ANVIL, COMBINATION	8
-	_	1	1	1 - 2 4 0 6 4 1 - 7	SPACER	7
\vdash	_	-	-	_		6
\vdash	_	1	1	2119757-8	DEPRESSOR, SHEAR	5
\vdash	_	1	1	3-238011-5	BLOCK, CRIMPER SPACER	4
-	1	1	1	9-1803187-9	CRIMPER, INSULATION F	3
\		1	1			2
-	-	1	1	455888-4	SPACER, CRIMPER	
				5-1803470-3	CRIMPER, WIRE F	
-	77	- 2 2	- 21	PART NO	DESCRIPTION	ITEM NO
DR T LLIN E LA	YCO ELECT G ENGINEE TEST REVI	RONICS CORP RING ORGANI SION.	ORATION ZATION	l dwn 15JAN2018 K.HUANG	TE Connectivity	
Τ¢	DLERANC	ES UNIF		снк 15JAN2018 L.ZHANG	Harrisburg, PA 17105-3608	
	ERWISE	CES UNLE: SPECIFI		APVD 15JAN2018 L.7HANG	NAME Ocean Side Feed	
LC LC	± ±	-		PRODUCT SPEC	Applicator	
LC LC	± ±	-	- E	- APPLICATION SPEC	-	
LC	±			-		RICTED TO
ISH	-	_		WEIGHT _	A 00779 C=2837051	-
	-		- F		soduction Doming Scale Sheet OF	$^{\text{REV}}$ (1

А

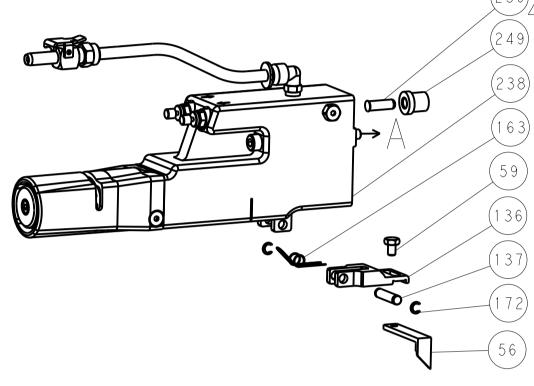


S DRAWING

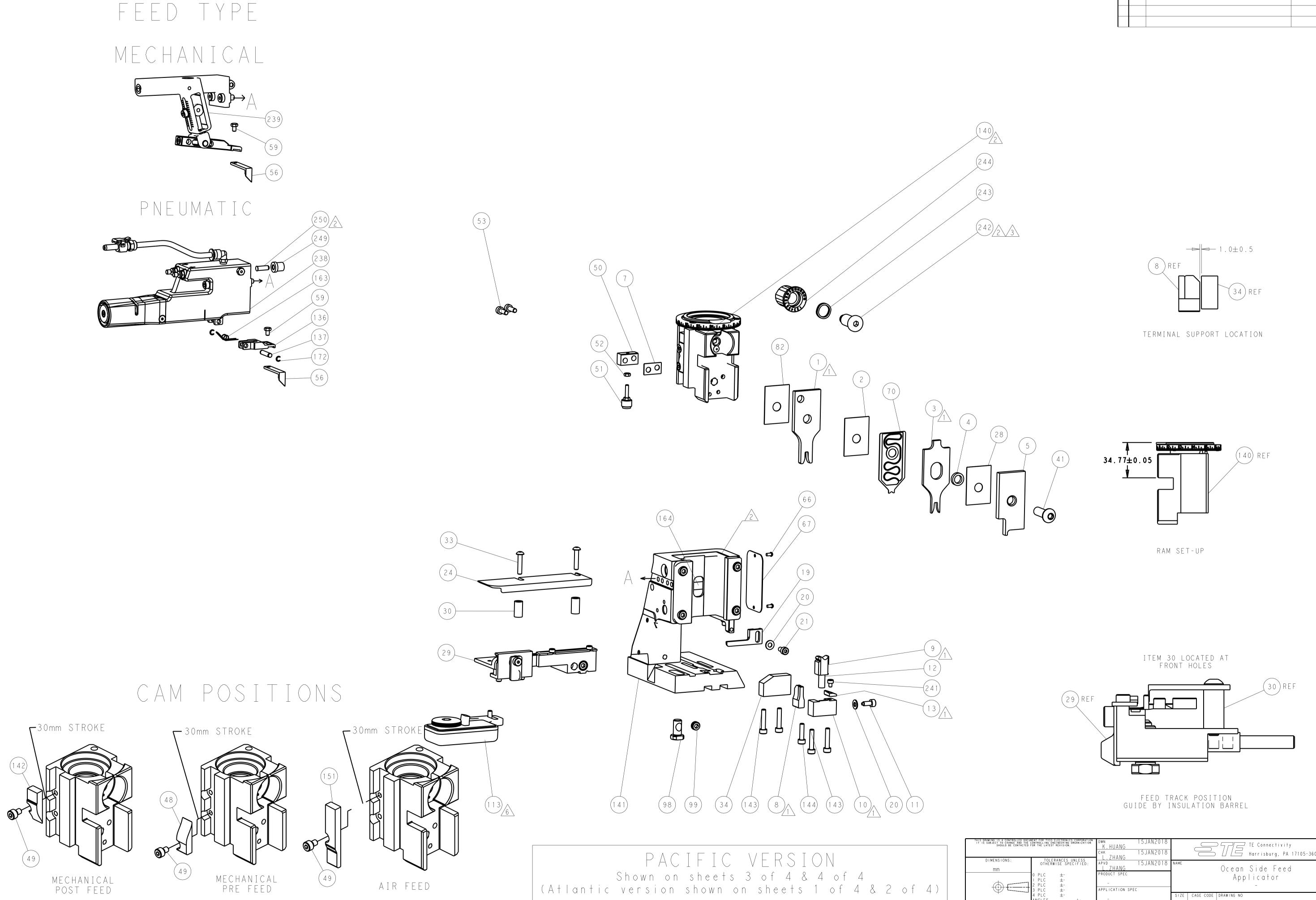
C) COPYRIGHT 20

AMP 4805 REV 31MAR2000

BY TYCO ELECTRONICS CORPORATION. ALL RIGHTS RESERVE






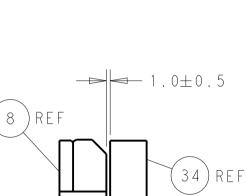


4

3

5







DOCU THE TED	MENT FOR TYCO E CONTROLLING ENG FOR THE LATEST	LECTRONICS INEERING OR REVISION.	CORPORATION GANIZATION	dwn <u>K.HUANG</u> снк L.ZHANG		N2018	_			7	onnect isburg,	ivity PA 17	105-3	3608	
	TOLER OTHERW 0 PLC 1 PLC 2 PLC 3 PLC	ANCES UN ISE SPEC ±- ±- ±- ±-	NLESS IFIED:	APVD L.ZHANG PRODUCT SPEC - APPLICATION SI		N2018	NAME		Ocea Ap	n Sic oplic -					
	4 PLC ANGLES FINISH	±- - -	<u>±-</u>	- WEIGHT	-	ile La D		cage code 00779	\cup		1	SHEET		OF .	RESTRICTED TO
				Customer A SHE	EETS			RENOT	5	RED	<u>1:2</u> FOR	PAC	4 F (4 C V	