

TE Connectivity EN 50306 WIRE & CABLE PRODUCTS

While TE Connectivity Ltd. has made every reasonable effort to ensure the accuracy of the information in this document, TE does not guarantee that it is error-free, nor does TE make any other representation, warranty or guarantee that the information is accurate, correct, reliable or current. TE reserves the right to make any adjustments to the information contained herein at any time without notice. TE expressly disclaims all implied warranties regarding the information contained herein, including, but not limited to, any implied warranties of merchantability or fitness for a particular purpose. The dimensions in this document are for reference purposes only and are subject to change without notice. Specifications are subject to change without notice. Consult TE for the latest dimensions and design specifications.

Wire and Cable/// Technical Data Sheet

Document Number: WTDS-004

Issue 5





EN 50306 WIRE & CABLE PRODUCTS

Application/Use:


Zero Halogen, light weight cable for signal, and Low voltage applications (300V). The construction is a single wall construction made with a TE Connectivity polymer blend.

Developed to meet Rail specification requirements, whilst maintaining the desirable features of small size, lightweight, flexibile and non-wrinkling.

Typical applications include terminal boxes, ground connection and carriage wiring.

Features:

- Electron beam crosslinked insulation EL 109
- EM104 / S2 Jacket material for multicore cables
- o Thin Wall, Light Weight
- Meets common railway requirements
- Highly flexible and low bending radii



While TE Connectivity Ltd. has made every reasonable effort to ensure the accuracy of the information in this document, TE does not guarantee that it is error-free, nor does TE make any other representation, warranty or guarantee that the information is accurate, correct, reliable or current. TE reserves the right to make any adjustments to the information contained herein at any time without notice. TE expressly disclaims all implied warranties regarding the information contained herein, including, but not limited to, any implied warranties of merchantability or fitness for a particular purpose. The dimensions in this document are for reference purposes only and are subject to change without notice. Specifications are subject to change without notice. Consult TE for the latest dimensions and design specifications.

Issue 5



EN 50306 WIRE & CABLE PRODUCTS

EN50306-2-RAIL

SINGLE CORE WIRE

Conductor Stranded Tinned Copper Voltage Rating 300 V AC

Number of Conductors 1

Cross Section 0.50mm² – 2.50mm² Temperature Range -40°C to +120°C

Construction

Insulation EBXL – EL 109

Colour: White

Conductor Finely Stranded Annealed Electro Tinned Copper

Characteristics

Excellent resistance to high and low temperature

Outstanding Flame retardant

Halogen free

Thin walled with excellent flexibility

o Resistance to Oil, fuel, ozone and weathering.

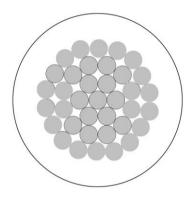
o Easy to strip

Low smoke density

Soldering iron resistant

Electron Beam Cross Linked.

Resistance to corona effect



Standards

Specification / Standard Category / Hazard Level

EN 45545-2 R15/R16 – Hazard Level 3

EN 50306-2* Meets requirements of EN 50306-2 Hazard Level 4, Identifier M

DIN 5510-2

While TE Connectivity Ltd. has made every reasonable effort to ensure the accuracy of the information in this document, TE does not guarantee that it is error-free, nor does TE make any other representation, warranty or guarantee that the information is accurate, correct, reliable or current. TE reserves the right to make any adjustments to the information contained herein at any time without notice. TE expressly disclaims all implied warranties regarding the information contained herein, including, but not limited to, any implied warranties of merchantability or fitness for a particular purpose. The dimensions in this document are for reference purposes only and are subject to change without notice. Specifications are subject to change without notice. Consult TE for the latest dimensions and design specifications.

Page | 3/8

Wire and Cable/// Technical Data Sheet Document Number: WTDS-004

Issue 5



EN 50306 WIRE & CABLE PRODUCTS

EN50306-2-RAIL

SINGLE CORE WIRE

	Conductor			Finished Wire				
	Nominal		Diameter	Insulation	Maximum	Diameter		Approx.
Part	Cross	Conductor	Max.	Thickness	Resistance	(mm)		Weight
Description	Sectional	Stranding		Min.	@			
	Area	No./Diam.			20°C			
	(mm²)	(mm)	(mm)	(mm)	(Ohms/km)	Min.	Max.	(kg/km)
EN50306-2-RAIL-0.50	0.50	19/0.18	0.95	0.18	40.10	1.15	1.45	6.0
EN50306-2-RAIL-0.75	0.75	37/0.16	1.15	0.18	26.70	1.35	1.65	8.0
EN50306-2-RAIL-1.00	1.00	37/0.18	1.30	0.18	20.00	1.40	1.80	10.0
EN50306-2-RAIL-1.50	1.50	37/0.23	1.65	0.22	13.70	1.90	2.30	15.0
EN50306-2-RAIL-2.50	2.50	37/0.30	2.15	0.28	8.21	2.45	2.85	25.0

EN50306-2-RAIL

PART NUMBERS

Part Description	Product Detail	TE Part Number
EN50306-2-RAIL-0.50	Single Wire, 0.50 mm2, White Insulation, 300V, EN 50306-3	2333642-1
EN50306-2-RAIL-0.75	Single Wire, 0.75 mm2, White Insulation, 300V, EN 50306-3	2333643-1
EN50306-2-RAIL-1.00	Single Wire, 1.00 mm2, White Insulation, 300V, EN 50306-3	2333644-1
EN50306-2-RAIL-1.50	Single Wire, 1.50 mm2, White Insulation, 300V, EN 50306-3	2333645-1
EN50306-2-RAIL-2.50	Single Wire, 2.50 mm2, White Insulation, 300V, EN 50306-3	2333646-1

While TE Connectivity Ltd. has made every reasonable effort to ensure the accuracy of the information in this document, TE does not guarantee that it is error-free, nor does TE make any other representation, warranty or guarantee that the information is accurate, correct, reliable or current. TE reserves the right to make any adjustments to the information contained herein at any time without notice. TE expressly disclaims all implied warranties regarding the information contained herein, including, but not limited to, any implied warranties of merchantability or fitness for a particular purpose. The dimensions in this document are for reference purposes only and are subject to change without notice. Specifications are subject to change without notice. Consult TE for the latest dimensions and design specifications.

Page | 4/8



EN 50306 WIRE & CABLE PRODUCTS

EN50306-3-RAIL

MULTI-CORE SHIELDED CABLES

Conductor IEC 60228 Class 5 Voltage Rating 300 V AC

Number of Conductors 1 to 4

Cross Section 0.50mm² – 2.50mm² Temperature Range -40°C to +120°C

Construction

Cores EN 50306-2-RAIL Primary Wire - White

EMC Screen Tinned copper braid Jacket EXBL – EM104

Colour: Black



Excellent resistance to high and low temperature

Outstanding Flame retardant

Halogen free

o Thin walled with excellent flexibility

o Resistance to Oil, fuel, ozone and weathering.


Easy to strip

Low smoke density

Soldering iron resistant

Electron Beam Cross Linked.

Resistance to corona effect.



Standards

Specification / Standard Category / Hazard Level

EN 45545-2 R15/R16 – Hazard Level 3

EN 50306-3 *Meets requirements of EN 50306-3 Hazard Level 4, Identifier MM

DIN 5510-2

While TE Connectivity Ltd. has made every reasonable effort to ensure the accuracy of the information in this document, TE does not guarantee that it is error-free, nor does TE make any other representation, warranty or guarantee that the information is accurate, correct, reliable or current. TE reserves the right to make any adjustments to the information contained herein at any time without notice. TE expressly disclaims all implied warranties regarding the information contained herein, including, but not limited to, any implied warranties of merchantability or fitness for a particular purpose. The dimensions in this document are for reference purposes only and are subject to change without notice. Specifications are subject to change without notice. Consult TE for the latest dimensions and design specifications.

Page | 5/8

Wire and Cable/// Technical Data Sheet Document Number: WTDS-004

Issue 5



EN 50306 WIRE & CABLE PRODUCTS

EN50306-3-RAIL

MULTI-CORE SHIELDED CABLES

Part Number	Non No. of Cores (No.)	ninal CSA (mm²)	Maximum Resistance @ 20°C (Ohms/km)	Core Diameter Max. (mm)	Sheath Thickness Min. (mm)		neter m) Max.	Approx. Cable Weight (kg/km)
EN50306-3-RAIL-1X0.50	1	0.50	40.1	1.45	0.20	2.3	2.9	15
EN50306-3-RAIL-2X0.50	2	0.50	40.1	1.45	0.20	3.5	4.4	32
EN50306-3-RAIL-3X0.50	3	0.50	40.1	1.45	0.20	3.7	4.7	38
EN50306-3-RAIL-4X0.50	4	0.50	40.1	1.45	0.20	4.0	5.2	46
EN50306-3-RAIL-6X0.50	6	0.50	40.1	1.45	0.20	5.5	6.5	67
EN50306-3-RAIL-8X0.50	8	0.50	40.1	1.45	0.20	6.1	7.1	86
EN50306-3-RAIL-1X0.75	1	0.75	26.7	1.65	0.20	2.5	3.1	19
EN50306-3-RAIL-2X0.75	2	0.75	26.7	1.65	0.20	3.9	4.8	41
EN50306-3-RAIL-3X0.75	3	0.75	26.7	1.65	0.20	4.0	5.2	49
EN50306-3-RAIL-4X0.75	4	0.75	26.7	1.65	0.20	4.5	5.7	59
EN50306-3-RAIL-6X0.75	6	0.75	26.7	1.65	0.20	6.1	7.1	87
EN50306-3-RAIL-8X0.75	8	0.75	26.7	1.65	0.20	7.3	8.3	112
EN50306-3-RAIL-1X1.00	1	1.00	20.0	1.80	0.20	2.7	3.3	21
EN50306-3-RAIL-2X1.00	2	1.00	20.0	1.80	0.20	4.2	5.3	46
EN50306-3-RAIL-3X1.00	3	1.00	20.0	1.80	0.20	4.5	5.7	56
EN50306-3-RAIL-4X1.00	4	1.00	20.0	1.80	0.20	5.0	6.2	70
EN50306-3-RAIL-6X1.00	6	1.00	20.0	1.80	0.20	6.3	7.3	103
EN50306-3-RAIL-8X1.00	8	1.00	20.0	1.80	0.20	7.5	8.5	135
EN50306-3-RAIL-1X1.50	1	1.50	13.7	2.30	0.20	3.1	3.7	28
EN50306-3-RAIL-2X1.50	2	1.50	13.7	2.30	0.20	5.1	6.2	65
EN50306-3-RAIL-3X1.50	3	1.50	13.7	2.30	0.20	5.4	6.6	80
EN50306-3-RAIL-4X1.50	4	1.50	13.7	2.30	0.20	6.0	7.2	100
EN50306-3-RAIL-6X1.50	6	1.50	13.7	2.30	0.20	7.3	8.3	149
EN50306-3-RAIL-8X1.50	8	1.50	13.7	2.30	0.20	8.5	9.5	195

While TE Connectivity Ltd. has made every reasonable effort to ensure the accuracy of the information in this document, TE does not guarantee that it is error-free, nor does TE make any other representation, warranty or guarantee that the information is accurate, correct, reliable or current. TE reserves the right to make any adjustments to the information contained herein at any time without notice. TE expressly disclaims all implied warranties regarding the information contained herein, including, but not limited to, any implied warranties of merchantability or fitness for a particular purpose. The dimensions in this document are for reference purposes only and are subject to change without notice. Specifications are subject to change without notice. Consult TE for the latest dimensions and design specifications.



EN 50306 WIRE & CABLE PRODUCTS

EN50306-3-RAIL

MULTI-CORE SHIELDED CABLES

	Nominal		Maximum	Core	Sheath	Ou	ıter	Approx.
Part	No. of	CSA	Resistance	Diameter	Thickness	Dian	neter	Cable
Number	Cores		@ 20°C	Max.	Min.	(m	m)	Weight
	(No.)	(mm²)	(Ohms/km)	(mm)	(mm)	Min.	Max.	(kg/km)
EN50306-3-RAIL-1X2.50	1	2.50	8.21	2.85	0.20	3.6	4.5	43
EN50306-3-RAIL-2X2.50	2	2.50	8.21	2.85	0.20	6.4	7.5	95
EN50306-3-RAIL-3X2.50	3	2.50	8.21	2.85	0.20	6.8	8.0	120
EN50306-3-RAIL-4X2.50	4	2.50	8.21	2.85	0.20	7.5	8.7	150

While TE Connectivity Ltd. has made every reasonable effort to ensure the accuracy of the information in this document, TE does not guarantee that it is error-free, nor does TE make any other representation, warranty or guarantee that the information is accurate, correct, reliable or current. TE reserves the right to make any adjustments to the information contained herein at any time without notice. TE expressly disclaims all implied warranties regarding the information contained herein, including, but not limited to, any implied warranties of merchantability or fitness for a particular purpose. The dimensions in this document are for reference purposes only and are subject to change without notice. Specifications are subject to change without notice. Consult TE for the latest dimensions and design specifications.



EN 50306 WIRE & CABLE PRODUCTS

EN50306-3-RAIL

PART NUMBERS

Part Description	Product Detail	TE Part Number
EN50306-3-RAIL-1X0.50	1-Core Cable, 0.50 mm ² , White Core, Black Sheath, EN 50306-3	2336342-1
EN50306-3-RAIL-1X0.75	1-Core Cable, 0.75 mm ² , White Core, Black Sheath, EN 50306-3	2336347-1
EN50306-3-RAIL-1X1.00	1-Core Cable, 1.00 mm ² , White Core, Black Sheath, EN 50306-3	2336365-1
EN50306-3-RAIL-1X1.50	1-Core Cable, 1.50 mm ² , White Core, Black Sheath, EN 50306-3	2336371-1
EN50306-3-RAIL-1X2.50	1-Core Cable, 2.50 mm ² , White Core, Black Sheath, EN 50306-3	2336375-1
EN50306-3-RAIL-2X0.50	2-Core Cable, 0.50 mm ² , White Core, Black Sheath, EN 50306-3	2336343-1
EN50306-3-RAIL-2X0.75	2-Core Cable, 0.75 mm², White Core, Black Sheath, EN 50306-3	2336358-1
EN50306-3-RAIL-2X1.00	2-Core Cable, 1.00 mm², White Core, Black Sheath, EN 50306-3	2336366-1
EN50306-3-RAIL-2X1.50	2-Core Cable, 1.50 mm², White Core, Black Sheath, EN 50306-3	2336372-1
EN50306-3-RAIL-2X2.50	2-Core Cable, 2.50 mm², White Core, Black Sheath, EN 50306-3	2336376-1
EN50306-3-RAIL-3X0.50	3-Core Cable, 0.50 mm ² , White Core, Black Sheath, EN 50306-3	2336345-1
EN50306-3-RAIL-3X0.75	3-Core Cable, 0.75 mm ² , White Core, Black Sheath, EN 50306-3	2336362-1
EN50306-3-RAIL-3X1.00	3-Core Cable, 1.00 mm², White Core, Black Sheath, EN 50306-3	2336369-1
EN50306-3-RAIL-3X1.50	3-Core Cable, 1.50 mm ² , White Core, Black Sheath, EN 50306-3	2336373-1
EN50306-3-RAIL-3X2.50	3-Core Cable, 2.50 mm², White Core, Black Sheath, EN 50306-3	2336377-1
EN50306-3-RAIL-4X0.50	4-Core Cable, 0.50 mm², White Core, Black Sheath, EN 50306-3	2336346-1
EN50306-3-RAIL-4X0.75	4-Core Cable, 0.75 mm², White Core, Black Sheath, EN 50306-3	2336364-1
EN50306-3-RAIL-4X1.00	4-Core Cable, 1.00 mm ² , White Core, Black Sheath, EN 50306-3	2336370-1
EN50306-3-RAIL-4X1.50	4-Core Cable, 1.50 mm², White Core, Black Sheath, EN 50306-3	2336374-1
EN50306-3-RAIL-4X2.50	4-Core Cable, 2.50 mm², White Core, Black Sheath, EN 50306-3	2336378-1

While TE Connectivity Ltd. has made every reasonable effort to ensure the accuracy of the information in this document, TE does not guarantee that it is error-free, nor does TE make any other representation, warranty or guarantee that the information is accurate, correct, reliable or current. TE reserves the right to make any adjustments to the information contained herein at any time without notice. TE expressly disclaims all implied warranties regarding the information contained herein, including, but not limited to, any implied warranties of merchantability or fitness for a particular purpose. The dimensions in this document are for reference purposes only and are subject to change without notice. Specifications are subject to change without notice. Consult TE for the latest dimensions and design specifications.

Issue 5