



FEATURES

- 8 to 30 VDC supply voltage
- Digital signal processing includes
 - o filter (e.g. vibration damping)
 - temperature compensation
- 12-bit resolution
- 100 Hz refresh rate
- -40 °C to 85 °C temperature range
- Accuracy typically
 - o 0.5° | -40 °C to 85 °C
 - o 0.15°| 25 °C

APPLICATIONS

- Mobile and stationary cranes
- Lift platforms
- Building control
- Weighing systems
- Truck chassis levelling
- Vehicle applications
- Road construction machines

AXISENSE-2 SERIES VOLTAGE TILT SENSOR

SPECIFICATIONS

- · Dual axis inclinometer
- Measurement ranges ±25°, ±45° and ±90°
- Voltage output
- · Horizontal mounting

The **AXISENSE-2 Series inclinometer** is mainly developed with focus on platform leveling, dynamic engine management, tip-over protection and tilt alarm.

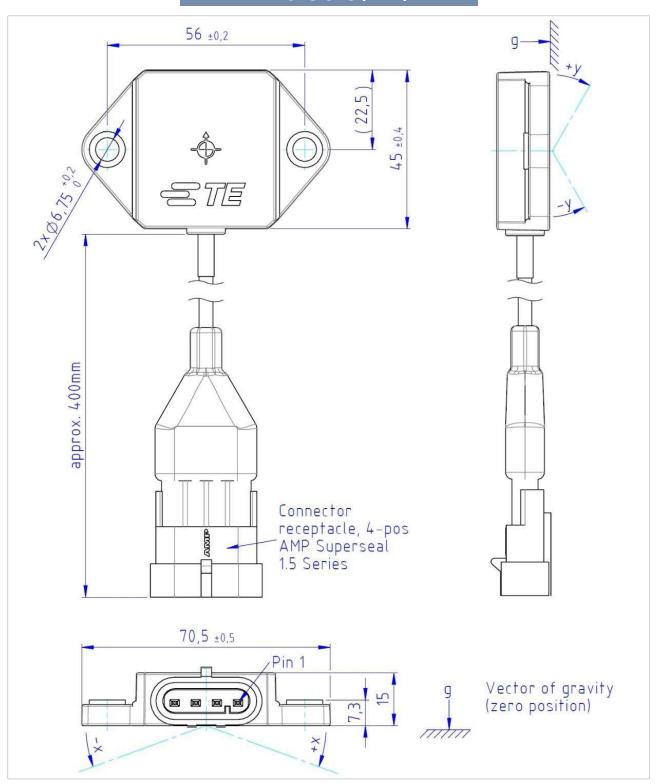
A fast response time and good accuracy makes this device the ideal choice for mobile leveling applications. It features digital signal processing including temperature compensation.

The integrated filter improves performance and allows using the sensor in many noisy environments (e.g. vibrations).

The inclinometer includes a powerful digital signal processing that offers various filteralgorithms and allows customer specific OEM solutions. It is possible to adjust the sensor to different environments yielding an optimized performance. Customization can also be made in terms of angular range and connectivity, i.e. cable and connector.

The PA6.6 housing is very compact in size and has compression limiter bushings for safe installation of the sensor. It is compatible with oil, grease and fuel also. Therefore it is frequently used for engine and vehicle applications.

Dimensions [mm]



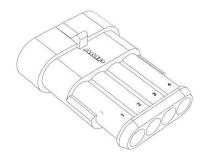
PARAMETERS

Parameter	Value	Comment	
Range	±25°, ±45° or ±90°	Dual axis sensor	
Accuracy, typ.	0.5°	T= -40 °C to 85 °C	
Accuracy, typ.	0.15°	T= 25 °C	
Resolution	12 bit		
Refresh rate	100 Hz	Internal processing	
Startup time	<1 s	Valid output signal	
Supply/excitation voltage	8 to 30 V	Direct current (DC) stabilized	
Supply current, typ.	15 mA	No load	
Output	0.5 to 4.5 V	-25° to 25°, -45° to 45° or -90° to 90°	
Connector	AMP Superseal 1.5-Series, 4-pos. cap housing, TE Connectivity part-no. 282106-1	Requires 4-pos. plug housing, AMP Superseal 1.5-Series at connecting harness, TE Connectivity part-no. 282088-1	
Cable	4 wire 0.25 mm ² , outer diameter Ø3.9 mm	PUR, length incl. connector 400 mm, full temperature range, flexible	
Ingress Protection Class	IP67	applies if proper mating connector is attached to form sealing	
Operation temperature range	-40 °C to 85 °C		
Storage temperature range	-40 °C to 85 °C		
Weight, typ.	60 g		
Dimensions	70.5 mm x 45 mm x 15 mm	WxDxH	

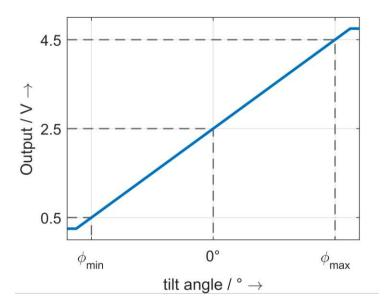
Applicable **Mounting Recommendations for Sensor Modules of AXISENSE-Series** can be downloaded from te.com Resources section as Document Number 114-160013.

CONNECTOR PINNING

Pin	Function	Description
1	Vcc	8 to 30 VDC supply input (+)
2	GND	GND
3	Output X	0.5 to 4.5 V, X axis output
4	Output Y	0.5 to 4.5 V, Y axis output




TRANSFER CHARACTERISTIC



Part-No.	$oldsymbol{\phi}_{ ext{min}}$	$oldsymbol{\phi}_{max}$
AXISENSE-2 V-OUT-25	-25°	25°
AXISENSE-2 V-OUT-45	-45°	45°
AXISENSE-2 V-OUT-90	-90°	90°

Linear transfer characteristic between $oldsymbol{\phi}_{ ext{min}}$ and $oldsymbol{\phi}_{ ext{max}}$

FUNCTION VIEW



This AXISENSE-2 series voltage inclinometer is designed for floor mount application.

AXISENSE-2 SERIES VOLTAGE TILT SENSOR

ORDERING INFORMATION

PART NUMBER

AXISENSE-2 V-OUT-25 FLOOR MT (TCPN: G-NSDOG2-001)

AXISENSE-2 V-OUT-45 FLOOR MT (TCPN: G-NSDOG2-002)

AXISENSE-2 V-OUT-90 FLOOR MT (TCPN: G-NSDOG2-003)

SHORT DESCRIPTION

Dual axis inclinometer, floor mount, **angular range ±25°**, supply 8 to 30 VDC, output voltage 0.5 to 4.5 V

Dual axis inclinometer, floor mount, **angular range ±45°**, supply 8 to 30 VDC, output voltage 0.5 to 4.5 V

Dual axis inclinometer, floor mount, **angular range ±90°**, supply 8 to 30 VDC, output voltage 0.5 to 4.5 V

For other orientations, measurement ranges or supply voltages please contact TE Connectivity sales representatives.

NORTH AMERICA

TE Connectivity Sensors, Inc.
Phone: +1-800-745-8008
Email: customercare.hmpt@te.com

Web: www.te.com

EUROPE

TE Connectivity Solutions GmbH Phone: +41-(0)52-633-66-00 Email: tess-auto-tlse@te.com Web: www.te.com

ASIA

TE Connectivity Sensors China Ltd.
Phone: +86-755-33305088
Email: customercare.shzn@te.com

Web: www.te.com

TE.com/sensorsolutions

TE Connectivity, TE Connectivity (logo) and EVERY CONNECTION COUNTS are trademarks. All other logos, products and/or company names referred to herein might be trademarks of their respective owners.

The information given herein, including drawings, illustrations and schematics which are intended for illustration purposes only, is believed to be reliable. However, TE Connectivity makes no warranties as to its accuracy or completeness and disclaims any liability in connection with its use. TE Connectivity's obligations shall only be as set forth in TE Connectivity's Standard Terms and Conditions of Sale for this product and in no case will TE Connectivity be liable for any incidental, indirect or consequential damages arising out of the sale, resale, use or misuse of the product. Users of TE Connectivity products should make their own evaluation to determine the suitability of each such product for the specific application.

© 2024 TE Connectivity Ltd. family of companies All Rights Reserved.