

# **Power PCB Relay RT1**

- 1 pole 12A/16A, 1 form C (CO) or 1 form A (NO) contact
- **■** DC or AC coil
- 5kV/10mm coil-contact, reinforced insulation
- Ambient temperature 85°C (DC coil)



Boiler control, timers, garage door control, POS automation, interface modules



### **Approvals**

VDE Cert. No. 40007571, cULus E214025, cCSAus 1142018 CQC 20002275223 (China production), CQC 08001027262 (China production), CQC 18002197247 (monostable)

Technical data of approved types on request

Contact Data 12A	16A			
Contact arrangement 1 form C (CC	1 form C (CO) or 1 form A (NO)			
Rated voltage 2	250VAC			
	100VAC			
Rated current 12A	16A			
Limiting continuous current 12A	16A, UL: 20A			
Limiting making current				
max. 4s, duty factor 10% 25A	30A			
Breaking capacity max. 3000VA	4000VA			
	AgNi 90/10 gold plated			
Frequency of operation, with/without load				
	)/72000h <sup>-1</sup>			
	)/36000h <sup>-1</sup>			
-	8/6ms			
	4/6ms			
	l endurance graph <sup>1)</sup>			
Contact ratings				
Type Contact Load	Cycles			
IEC 61810				
RT314 DC-coil A (NO) 16A, 250VAC, cosφ=				
RT314 DC-coil C (CO) 16A, 250VAC, cosφ=				
RT314 DC-coil A (NO) 10A, 400VAC, cosφ=				
RT114 DC-coil A (NO) 12A, 250VAC, cosφ=				
RT114 AC-coil A (NO) 12A, 250VAC, cosφ=	=1, 70°C 100x10 <sup>3</sup>			
<b>UL 61810-1 (former UL 508)</b> RT314 A/B (NO/NC) 20A, 250VAC, genera	al purpose, 85°C 6x10 <sup>3</sup>			
RT314 A/B (NO/NC) 20A, 250VAC, general RT334 A (NO) 16A, 250VAC, gen. p.				
RT314 A (NO) 16A, 250VAC, gen. p	1x10 <sup>3</sup>			
RT314 A (NO) FLA/LRA, 4.5/13.1A,				

	Max. I	DC I	oac	l bre	akir	a d	ar	acity		Ele	ecti	rical	en	dura	nce			
300		ŇΠ	ŤΠ		П	M	П		les	107	⇟							
200		Н	Ш		re	sistiv	/e lo	pad	Š	107						250V/ resisti	AC ive loa	id —
100		$\perp \parallel$	Ш			Ш	Щ			10 <sup>6</sup>	┵	$\setminus$						
		H	V			Ħ	#	=		= 4	\gNi	90/10	$\geq$		<b>=</b> 12	/16 A		
<u></u> 50		Н	Ш			Н	Ш				$\pm$				$\sim$		DC-	coil –
ĕ 40		Ш	Ш		$\forall$	Щ	Ш			105							· 🛸	
_ g			Ш			Ш	T	$\Box$		" <b>=</b>						AC-c	oil ==	ĺ
DC voltage [VDC] 00 00 00 00 00 00 00 00 00 00 00 00 00		Ш								104	=							
	0,1 0,2	0,	5	1 :	2	5		10 20		0	2	4		6		0 1 ching		4 1
S0153-C						D	- CI	urrent [A]	St	0162-C					SWIT	criing	curre	ent [Æ

250V/2A, AC-3

Contact Data (continued)							
EN60947-5-1							
RT314 DC-coil	A/B (NO/NC)	2A, 24VDC, DC13	6.050				
RT314	A (NO)	250/3A, AC-15	6.050				
EN60730-1							
RT314 DC-coil	A (NO)	12(2)A, 250VAC, 85°C	100x10 <sup>3</sup>				
For reflow solde reflow soldering		ctual contact performance may be influence	ed by the				
Mechanical end							
DC coil		>30x10 <sup>6</sup> operations					
AC coil		>10x10 <sup>6</sup> operations					
AC coil, reflov	v version	>5x10 <sup>6</sup> operations					

Coil Data	
Coil voltage range, DC coil/ AC coil	5 to 110VDC / 24 to 230VAC
Operative range, IEC 61810	2
Coil insulation system according UL	class F

### Coil versions, DC coil

Coil	Rated	Operate	Release	Coil	Rated coil
code	voltage	voltage	voltage	resistance	power
	VDC	VDC	VDC	$\Omega \pm 10\%^{2)}$	mW
005	5	3.5	0.5	62	403
006	6	4.2	0.6	90	400
009	9	6.3	0.9	200	400
012	12	8.4	1.2	360	400
018	18	12.6	1.8	770	420
020	20	14.0	2.0	952	420
024	24	16.8	2.4	1440	400
048	48	33.6	4.8	5520	417
060	60	42.0	6.0	8570 <sup>2)</sup>	420
110	110	77.0	11.0	288002)	420
0) 0 " '	1.00/				

2) Coil resistance ±12%.

6.050

All figures are given for coil without pre-energization, at ambient temperature +23°C. Other coil voltages on request.

#### Coil versions, AC coil 50/60 Hz

Coil	Rated	Operate	Release	Coil	Rated coil
code	voltage	voltage	voltage	resistance	power
	VAC	VAC	VAC	$\Omega \pm 15\%^{(3)}$	VA
524	24	18.0	3.6	350 <sup>3)</sup>	0.76
548	48	36.0	7.2	1420	0.74
615	115	86.3	17.3	8100	0.76
620	120	90.0	18.0	8800	0.75
700	200	150.0	30.0	24350	0.76
730	230	172.5	34.5	32500	0.74

3) Coil resistance ±10%.

All figures are given for coil without pre-energization, at ambient temperature +23°C, 50 Hz. Other coil voltages on request.

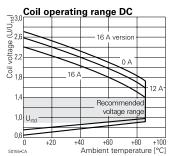
EN60947-4-1

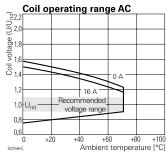
A (NO)

RT314



## Power PCB Relay RT1 (Continued)





Insulation Data		
Initial dielectric strength		
between open contacts	1000V <sub>rms</sub>	
between contact and coil	5000V <sub>rms</sub>	
Clearance/creepage		
between contact and coil	≥10/10mm	
Material group of insulation parts	Illa	
Tracking index of relay base	PTI 250V	
reflow version	PTI 175V	

# Other Data

Material compliance: EU RoHS/ELV, China RoHS, REACH, Halogen content refer to the Product Compliance Support Center at www.te.com/customersupport/rohssupportcenter

Resistance to heat and fire according EN60335, par30

Ambient temperature

DC coil -40 to 85°C AC coil -40 to 70°C

Category of environmental protection, IEC 61810

RTII - flux proof, RTIII - wash tight standard version reflow version RTII - flux proof

Vibration resistance (functional)

form A/form B contact, 30 to 500Hz 20g/5g Shock resistance (destructive) 100g

#### Other Data (continued)

Terminal type standard version PCB-THT, plug-in reflow version PCB-THR Mounting distance AC coil: ≥2.5mm

Weight 14g Resistance to soldering heat THT, IEC 60068-2-20

270°C/10s RTII 260°C/5s

Resistance to soldering heat THR

reflow soldering (for reflow version) forced gas convection 4) or vapour phase 5)

according EN61730 temperature profile Packaging/unit tube/20 pcs., box/500 pcs

4) infrared heating not allowed

5) recommended fluid LS/230

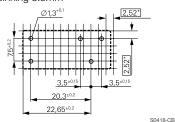
#### **Accessories**

For details see datasheet Accessories Industrial Power Relay RT NOTE: indicated contact ratings and electrical endurance data for direct wiring of relays (according IEC 61810-1); for relays mounted on sockets deratings may apply.

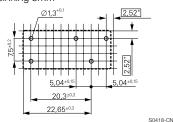
## PCB layout / terminal assignment

Bottom view on solder pins

12A, pinning 3.5mm



12A, pinning 5mm

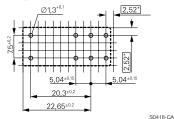


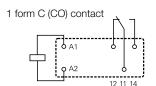
11

pattern from 2.5mm to 2.54mm can be used.

16A, pinning 5mm

\*) With the recommended PCB hole sizes a grid

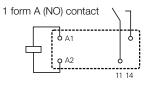


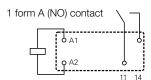


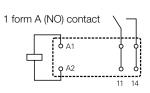
1 form C (CO) contact 6 A1

1 form C (CO) contact 6 A1

S0163-BE







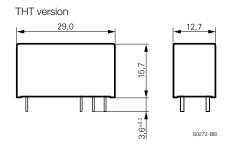
S0163-BG

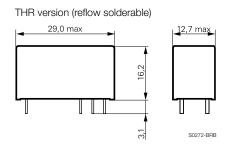
S0163-BC



## Power PCB Relay RT1 (Continued)

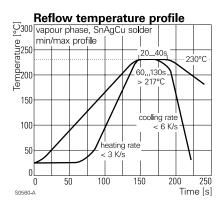
#### **Dimensions**

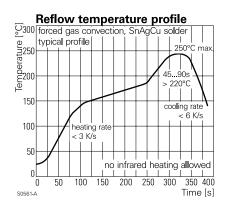


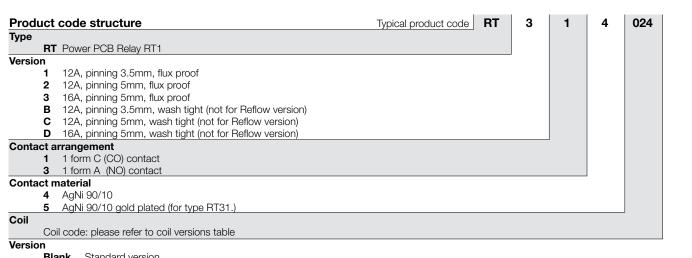


#### **Process conditions for Reflow soldering**

according to EN61760-1







Blank Standard version Reflow solderable



# Power PCB Relay RT1 (Continued)

Product code	Version	Contacts	Contact material	Coil	Version	Part Number		
Trouber code	Version	Contacts			Version	Austria	China	
RT114009	12A,	1 form C (CO)	AgNi 90/10	9VDC	Standard	1393239-9	1-1649326-2	
RT114012	pinning 3.5mm,	contact		12VDC		1419108-1	1-1649326-3	
RT114024	flux proof			24VDC		1-1393239-3	1-1649326-5	
RT114730	·			230VAC		1-1393239-9		
RT115024			AgNi 90/10 gold pl.	24VDC		2-1393239-1	3-1833000-9	
RT134012		1 form A (NO)	AgNi 90/10	12VDC		2-1393239-6	3-1649326-1	
RT134024		contact	9	24VDC		3-1393239-0	3-1649326-3	
RT214012	12A,	1 form C (CO)		12VDC		5-1393239-4	1-1649327-3	
RT214024	pinning 5mm,	contact		24VDC		5-1393239-5	1-1649327-5	
RT214524	flux proof			24VAC		5-1393239-9		
RT214730				230VAC		1419108-6		
RT314005	16A.			5VDC		9-1393239-1	1-1649328-0	
RT314006	pinning 5mm,			6VDC		9-1393239-3	1-1649328-1	
RT314009	flux proof			9VDC		9-1393239-4		
RT314012				12VDC		9-1393239-5	1-1649328-3	
RT314012R				12VDC	Reflow solderable	4-1415543-6		
RT314018				18VDC	Standard	9-1393239-7	1-1649328-4	
RT314024				24VDC		9-1393239-8	1-1649328-5	
RT314048				48VDC		1393240-1	1-1649328-6	
RT314060				60VDC		1-1649328-7	1-1649328-7	
RT314110				110VDC		1393240-3		
RT314524				24VAC		1393240-4		
RT314548				48VAC		1393240-5		
RT314615				115VAC		1393240-6		
RT314730				230VAC		1393240-7		
RT315024			AgNi 90/10 gold pl.	24VDC		1-1393240-4	3-1833002-7	
RT334012		1 form A (NO)	AgNi 90/10	12VDC		4-1393240-5	3-1649328-1	
RT334024		contact	7 (9) (1 007 10	24VDC		4-1393240-8	3-1649328-3	
RT334048		oor naac		48VDC		5-1393240-0	3-1649328-4	
RTB14005	12A.	1 form C (CO)		5VDC		1-1393238-2	1649326-1	
RTB14003	pinning 3.5mm,	contact		12VDC		1-1393238-5	1649326-4	
RTB14024	wash tight	Contact		24VDC		1-1393238-9	1649326-6	
RTB14524	wasirtigitt			24VAC		2-1393238-4	1049020-0	
RTB34012		1 form A (NO)		12VDC		3-1393238-0	2-1649326-2	
RTC14024	12A, 5mm, wash tight	1 form C (CO)		24VDC		5-1393238-0	1649327-6	
RTD14005	16A.	contact		5VDC		5-1393238-9	1649328-1	
RTD14003	pinning 5mm,	COINACI		12VDC		6-1393238-2	1649328-4	
RTD14012	wash tight			24VDC		6-1393238-8	1649328-6	
RTD14048	wasirtigitt			48VDC		6-1393238-9	1649328-7	
RT114048	12A, pinning 3.5mm,			48VDC		0 1030200 3	1-1649326-6	
	1 1 0 1					1 1000000 0	1-1049320-0	
RT114110	flux proof			110VDC		1-1393239-6	1 1040007 0	
RT214005	12A, pinning 5mm,			5VDC			1-1649327-0	
RT234012	flux proof			12VDC			1-1649327-3	
RT234024	12A, pinning 3.5mm,			24VDC			1-1649327-5	
RTB14048	wash tight			48VDC			1649326-7	
RTB34005	16A, pinning 5mm,			5VDC			1-1649326-9	
RTD14060	wash tight	1 forms A (NIO)		60VDC			1649328-8	
RTD34012		1 form A (NO)		12VDC			2-1649328-2	
RTD34015		contact		15VDC			4-1833002-0	
RTD34024	1			24VDC			2-1649328-4	

This list represents the most common types and does not show all variants covered by this datasheet. Other types on request