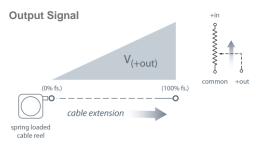


The PT8101, using a high cycle plastic-hybrid potentiometer, operates with any basic panel meter or programmable controller in factories and harsh environments requiring linear position measurements in ranges up to 60".

As a member of our innovative line of cable actuated sensors, the PT8101 installs in minutes by mounting it's body to a fixed surface and attaching it's cable to the movable object, works without perfect parallel alignment, and when it's stainless-steel cable is retracted, it measures only 5". Cable actuated sensors are simple to install, exceptionally reliable and will fit into areas unsuited for rod-type measurement devices.



-- bridge circuit option available, see ordering information

# PT8101

# Cable Actuated Sensor Heavy Industrial • Voltage Divider

Absolute Linear Position to 60 inches (1524 mm)
Aluminum or Stainless Steel Enclosure Options
VLS Option to Prevent Free-Release Damage
IP68 • NEMA 6 Protection

#### General

Full Stroke Ranges 0-2 to 0-60 inches

Output Signal voltage divider (potentiometer)

**Accuracy**  $\pm 1.0\%$  to  $\pm 0.1\%$  full stroke. (see ordering information)

**Repeatability**  $\pm 0.02\%$  full stroke **Resolution** essentially infinite

Measuring Cable stainless steel or thermoplastic

Enclosure Material powder-painted aluminum or stainless steel

Sensor plastic-hybrid precision potentiometer

Potentiometer Cycle see ordering information

Life

Maximum Retraction see order

Acceleration

Weight, Aluminum 3

(Stainless Steel)

Enclosure

see ordering information

3 lbs. (6 lbs.), max.

#### Electrical

 Input Resistance
 see ordering information

 Power Rating, Watts
 see ordering information

 Recommended
 see ordering information

**Maximum Input Voltage** 

Output Signal Change see ordering information

**Over Full Stroke Range** 

#### **Environmental**

Enclosure NEMA 4X/6, IP 67

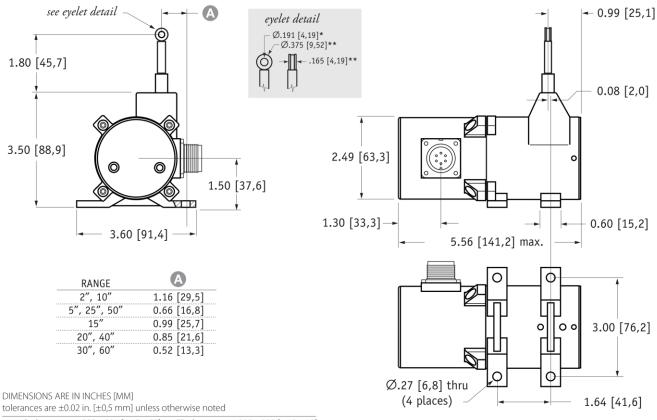
Operating -40° to 200°F (-40° to 90°C)

**Temperature** 

Vibration up to 10 g to 2000 Hz maximum

SENSOR SOLUTIONS /// PT8101 12//2015 Page 1

## **Outline Drawing**



note: \*tolerance = +.005 -.001 [+.13 -.03] \*\*tolerance = +.005 -.005 [+.13 -.13]

## **Ordering Information**

### **Model Number:**



Sample Model Number:

PT8101 - 0030 - 111 - 1110

- A enclosure/cable tension:
- measuring cable:
- output signal:
- electrical connection:
- 30 inches
- aluminum/standard (13 oz.) .034 nylon-coated stainless
- 500 ohm potentiometer

# G cable guide option:

6-pin plastic connector standard nylon cable guide

#### **Full Stroke Range:**

	<b>®</b> order code:	0002	0005	0010	0015	0020	0025	0030	0040	0050	0060
accuracy (% of f.s.)	full stroke range, min:	2 in.	5 in.	10 in.	15 in.	20 in.	25 in.	30 in.	40 in.	50	60
	∫ 50010K ohm options:	1.00%	1.00%	0.15%	0.15%	0.15%	0.15%	0.15%	0.10%	0.10%	0.10%
	bridge circuit options:	0.30%	0.30%	0.20%	0.20%	0.20%	0.20%	0.15%	0.15%	0.15%	0.15%
	potentiometer cycle life*:	$2.5 \times 10^{6}$	2.5 x 10 <sup>6</sup>	5 x 10 <sup>5</sup>	$2.5 \times 10^5$	2.5 x 10 <sup>5</sup>	2.5 x 10 <sup>5</sup>				

\*-1 cycle is defined as the travel of the measuring cable from full retraction to full extension and back to full retraction

## **Enclosure Material and Measuring Cable Tension:**

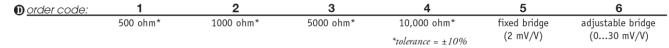
♠ order code:	1		5	2	3	6	3	4	8	7		9
enclosure:		aluminum			303 stainless			316 stainless				
cable tension:	stand	dard me	dium	high	standard	med	ium	high	standard	med	um	high
max. acceleration:	15	g 2	5 g	40 g	: 6 g	12	g	18 g	6 g	12	g	18 g
		Range:	2 in.	5 in.	10 in.	15 in.	20 in.	25 in.	30 in.	40 in.	50 in.	60 in.
	~	Standard:	39 oz.	16 oz.	39 oz.	26 oz.	20 oz.	16 oz.	13 oz.	20 oz.	16 oz.	13 oz.
cable tension option		Medium:	65 oz.	26 oz.	65 oz.	43 oz.	33 oz.	26 oz.	22 oz.	33 oz.	26 oz.	22 oz.
specifications	L	High:	116 oz.	47 oz.	116 oz.	77 oz.	60 oz.	47 oz.	40 oz.	60 oz.	47 oz.	40 oz.

tension tolerance: ± 50%

## **Measuring Cable:**

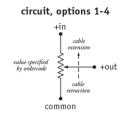
<b>B</b> order code:	1	2	3	4
cable construction:	Ø.034-inch nylon-coated stainless steel rope	Ø.047-inch bare stainless steel rope	Ø.058-inch PVC jacketed vectra fiber rope	Ø.031-inch bare stainless steel rope
available ranges:	all ranges	5, 15, 20, 25, 30-inch only	thru 30 inches only	40, 50, 60-inch only
general use:	indoor	outdoor, debris, high temperature	high voltage or magnetic field	outdoor, debris, high temperature

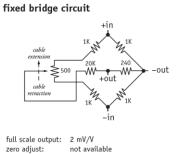
## **Output Signal:**

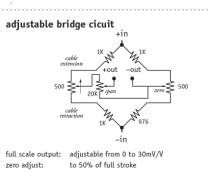




2-inch, 5-inch range 10-inch to 60-inch range 500-ohms: 20 V AC/DC (1 W) 30 V AC/DC (2 W) 1K to 10K-ohms: 30 V AC/DC (1 W) 30 V AC/DC (2 W)

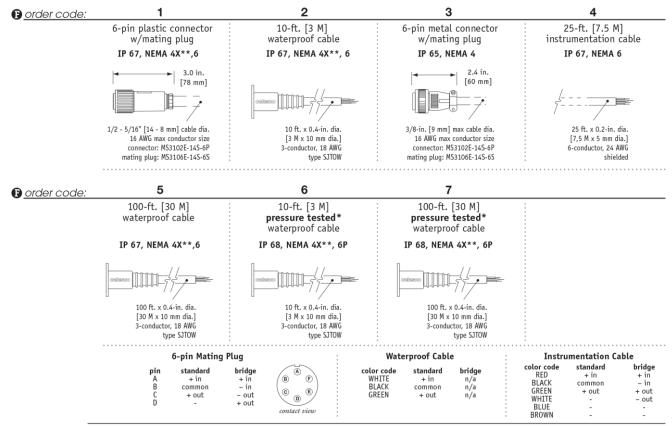






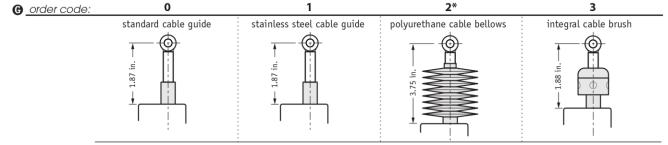
SENSOR SOLUTIONS /// PT8101

### **Electrical Connection:**



\*-Test pressure: 100 feet [30 meters] H<sub>2</sub>O (40 PSID); Test Medium: Air; Duration: 2 hours. \*\*-Applies to stainless steel enclosure only.

#### **Cable Guide Options:**



\*note: all ranges up to 25 inches only

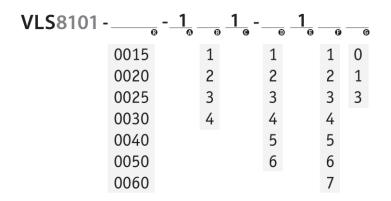
## **VLS Option - Free Release Protection**

The patented Celesco Velocity Limiting System (VLS) is an option for PT8000 Series cable extension transducers that limits cable retraction to a safe 40 to 55 inches per second.

The VLS option prevents the measuring cable from ever reaching a damaging velocity during an accidental free release. This option is ideal for mobile applications that require frequent cable disconnection and reconnection. It prevents expensive unscheduled downtime due to accidental cable mishandling or attachment failure.

VLS is NOT available for medium and high cable tension options, steel enclosure, cable bellows or 2, 5 and 15-inch stroke ranges.

#### **How to Configure Model Number for VLS Option:**



creating VLS model number (example):

= available options\*\*

1. select PT8101 model PT8101-0060-111-1110

2. remove "PT" from the model number **8101-0060-111-1110** 

3. add "VLS" VLS + 8101-0060-111-1110

4. completed model number ! VLS8101-0060-111-1110

#### **NORTH AMERICA**

Measurement Specialties, Inc., a TE Connectivity company 20630 Plummer Street Chatsworth, CA 91311 Tel +1 800 423 5483 Tel +1 818 701 2750 Fax +1 818 701 2799 info@celesco.com

#### TE.com/sensorsolutions

Measurement Specialties, Inc., a TE Connectivity company.

Measurement Specialties, TE Connectivity, TE Connectivity (logo) and EVERY CONNECTION COUNTS are trademarks. All other logos, products and/or company names referred to herein might be trademarks of their respective owners.

The information given herein, including drawings, illustrations and schematics which are intended for illustration purposes only, is believed to be reliable. However, TE Connectivity makes no warranties as to its accuracy or completeness and disclaims any liability in connection with its use. TE Connectivity's obligations shall only be as set forth in TE Connectivity's Standard Terms and Conditions of Sale for this product and in no case will TE Connectivity be liable for any incidental, indirect or consequential damages arising out of the sale, resale, use or misuse of the product. Users of TE Connectivity products should make their own evaluation to determine the suitability of each such product for the specific application.

© 2015 TE Connectivity Ltd. family of companies All Rights Reserved.

PT8101 12/01/2015

<sup>\*\*</sup>Note: please contact factory for a solution to options not supported.