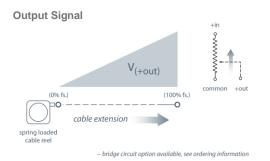




The PT5A potentiometric cable-extension transducer uses a unique thermoplastic cable that has virtually an infinite fatigue life. This cable, known as V62, has properties that are superior for high cycle and rugged applications.

Like Celesco's other transducers, the PT5A installs in minutes, functions properly without perfectly parallel alignment, and fits easily into small areas. The PT5A offers additional installation flexibility since its cable exit can be rotated relative to the mounting surface, providing four different cable exit orientations.



PT5A

Cable Actuated Sensor Industrial Grade • Voltage Divider Output

Absolute Linear Position to 250 inches (6350 mm) Hard Anodized Aluminum Enclosure **High Cycle Applications IP67 • NEMA 6 Protection**

General

Full Stroke Range Options	0-10 to 0-250 inches
Output Signal Options	voltage divider (potentiometer)
Accuracy	$\pm 0.18\%$ to $\pm 0.75\%$ full stroke (see ordering information)
Repeatability	$\pm 0.02\%$ to $\pm 0.1\%$ full stroke (see ordering information)
Resolution	essentially infinite
Measuring Cable	stainless steel or thermoplastic
Enclosure	hard anodized aluminum
Sensor	plastic-hybrid precision potentiometer
Potentiometer Cycle Life	see ordering information
Maximum Measuring Cable Velocity	see ordering information
Maximum Retraction Acceleration	see ordering information
Weight	5 lbs. max.

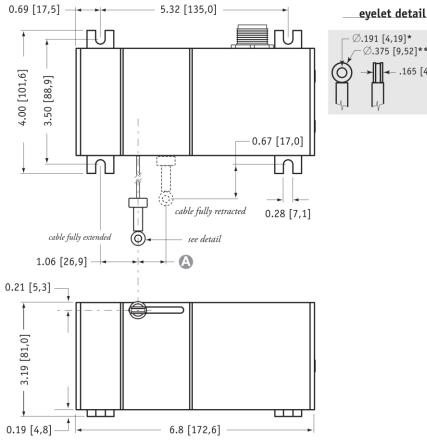
Electrical

Input Resistance	500, 1K, 5K, 10K ohms or bridge
Options	
Power Rating, Watt	see ordering information
Recommended	see ordering information
Maximum Input Voltage	
Output Signal Change	94% ±4% of input voltage
Over Full Stroke Range	

Environmental

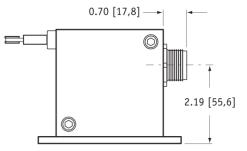
Enclosure	NEMA 4/6, IP 65/67
Operating Temperature	-40° to 200°F (-40° to 90°C)
Vibration	up to 10 g to 2000 Hz maximum

Outline Drawing



eyelet detail	
Ø.191 [4,19]*	RANG
∕−Ø.375 [9,52]**	10
→ .165 [4,19]**	15
Щ	20
	30
Ly I	40
,	50
	60
	80

DIMENSION (inches[mm])									
RANGE	N34 measuring cable	S47 & V62 measuring cable							
10	0.05 [1,2]	0.08 [2,0]							
15	0.07 [1,8]	0.12 [3,0]							
20	0.09 [2,4]	0.16 [3,9]							
30	0.14 [3,5]	0.23 [5,9]							
40	0.19 [4,7]	0.31 [7,9]							
50	0.23 [5,9]	0.39 [9,9]							
60	0.28 [7,0]	0.47 [11,8]							
80	0.37 [9,4]	0.62 [15,8]							
100	0.46 [11,7]	0.78 [19,7]							
125	0.58 [14,7]	0.97 [24,7]							
150	0.69 [17,6]	1.16 [29,6]							
200	0.92 [23,5]	n/a							
250	1.16 [29,3]	n/a							

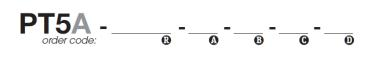


* tolerance = +.005 -.001 [+.13 -.03] ** tolerance = +.005 -.005 [+.13 -.13]

DIMENSIONS ARE IN INCHES [MM] tolerances are 0.03 IN. [0.5 MM] unless otherwise noted.

Ordering Information

Model Number:



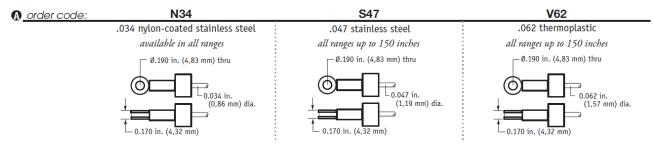
Sample Model Number: PT5A - 100 - N34 - FR - 500 - M6

	ISA - 100 - N34 - FK	- 500 - MO
R	range:	100 inches
Ā	measuring cable:	.034 nylon-coated stainless
B	cable exit:	front
Õ	output signal:	500 ohm potentiometer
Ď	electrical connection:	6-pin plastic connector

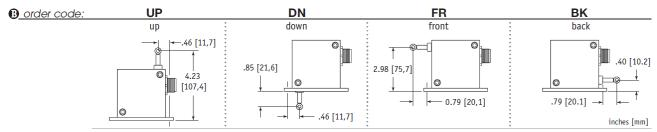
Full Stroke Range:

R <u>order code:</u>	10	15	20	25	30	40	50	60	80	100	125	150	200	250
full stroke range, min:		15 in.	20 in.	25 in.	30 in.	40 in.	50 in.	60 in.	80 in.	100 in.	125 in.	150 in.	200 in.	250 in.
accuracy (±% of f.s.):	.75%	.6%	.5%	.5%	.5%	.3%	.3%	.25%	.25%	.25%	.25%	.18%	.18%	.18%
repeatability (±% of f.s.):	.1%	.1%	.05%	.05%	.05%	.05%	.05%	.02%	.02%	.02%	.02%	.02%	.02%	.02%
potentiometer cycle life:	2,500,000 cycles					500,000 cycles					250,000 cycles			
cable tension (20%):		41 ounces										21 ounces		
max. cable velocity/acceleration:	300 in./sec • 5 g									120 in./s	sec • 2 g			


Measuring Cable:



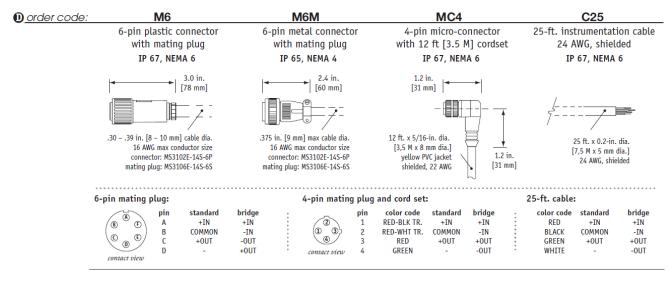
Cable Exit:



Output Signals:



Electrical Connection:



NORTH AMERICA

Measurement Specialties, Inc., a TE Connectivity company 20630 Plummer Street Chatsworth, CA 91311 Tel +1 800 423 5483 Tel +1 818 701 2750 Fax +1 818 701 2799 info@celesco.com

TE.com/sensorsolutions

Measurement Specialties, Inc., a TE Connectivity company.

Measurement Specialties, TE Connectivity, TE Connectivity (logo) and EVERY CONNECTION COUNTS are trademarks. All other logos, products and/or company names referred to herein might be trademarks of their respective owners.

The information given herein, including drawings, illustrations and schematics which are intended for illustration purposes only, is believed to be reliable. However, TE Connectivity makes no warranties as to its accuracy or completeness and disclaims any liability in connection with its use. TE Connectivity's obligations shall only be as set forth in TE Connectivity's Standard Terms and Conditions of Sale for this product and in no case will TE Connectivity be liable for any incidental, indirect or consequential damages arising out of the sale, resale, use or misuse of the product. Users of TE Connectivity products should make their own evaluation to determine the suitability of each such product for the specific application.

© 2015 TE Connectivity Ltd. family of companies All Rights Reserved.

PT5A 12/01/2015