

Miniature Power PCB Relay PB

- 1pole 10A, 1 form C (CO) or 1 form A (NO)
- **■** Environmentally-friendly cadmium-free contacts
- Class F coil system standard
- Compact and simple design gives high process security
- Product in accordance to IEC 60335-1



Typical applications

White goods, small home appliances, heating temperature controllers.

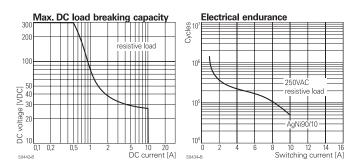


Approvals
VDE Cert. No. 40008364, UL E214025
Technical data of approved types on request.

Contact Da	ta		
Contact arrang	jement	1 form C (CO) or 1 form A (N	O)
Rated voltage		250VAC	
Max. switching	voltage	400VAC	
Rated current		10A	
Limiting making	g current, max 4 s, duty	factor 10% 15A	
Breaking capa	city max.	2500VA	
Contact materi	al	AgNi 90/10, AgSnO ₂	
Frequency of c	peration, with/without lo	oad 360/36000h-1	
Operate/releas	e time max.	10/20ms	
Bounce time m	nax., form A/form B	10/15ms	
Contact ratin	gs		
Type	Contact Load		Cycles

Contact ratings								
Type	Contact	Load	Cycles					
IEC 61810								
PB114; PB113	A/B (NO/NC)	10A/3A, 250VAC, cosφ=1, 85°C	$30x10^3$					
PB114; PB514	A of C	10A, 250VAC, cosφ=1, 85°C	$30x10^3$					
PB134; PB133	A (NO)	10A, 250VAC, cosφ=1, 85°C	20x10 ³					
PB134	A (NO)	6.5A, 440VAC, cosφ=1, 85°C	50x10 ³					
PB634	A (NO)	10A, 250VAC, cosφ=1, 85°C	100x10 ³					
UL 61810-1 (UL508)								
PB1x4	A (NO)	10A, 250VAC, cosφ=1, 85°C	20x10 ³					
PB113	A (NO)	10A, 250VAC GP, 85°C	6x10 ³					
PB5x4	A (NO)	10A, 250VAC GP, 85°C	20x10 ³					
PB634	A (NO)	10A, 250VAC GP, 85°C	100x10 ³					

Mechanical endurance, DC coil 5x10⁶ operations

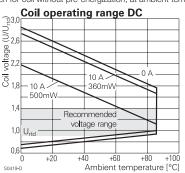


(typical values for PB134)

Coil Data	PB1	PB5	PB6
Coil voltage range	5 to 48 VDC	5 to 24 VDC	5 to 36 VDC
Operative range, IEC 61810	2	2	2

Coil versions, DC coil								
Coil	Rated	Operate	Release	Coil	Rated coil			
code	voltage	voltage	voltage	resistance	power			
	VDC	VDC	VDC	Ω±10%	mW			
Coil vers	sions, DC-co	il, 360mW						
005	5	3.75	0.5	70	357			
006	6	4.50	0.6	100	360			
009	9	6.75	0.9	225	360			
012	12	9.00	1.2	400	360			
018	18	13.50	1.8	900	360			
022	22	16.50	2.2	1344	360			
024	24	18.00	2.4	1600	360			
048	48	36.00	4.8	6400	360			
Coil vers	sions, DC-co	il, 500mW						
005	5	3.75	0.5	48	521			
006	6	4.5	0.6	69	522			
012	12	9	1.2	274	526			
024	24	18	2.4	1097	525			
036	36	27	3.6	2592	500			

All figures are given for coil without pre-energization, at ambient temperature +23°C.



Other coil voltages on request.

Insulation Data		
Initial dielectric strength		
between open contacts	1000Vrms	
between contact and coil	2500Vrms	
Clearance/creepage		
between contact and coil		
form C (CO) version	≥3/4mm	
form A (NO) version	≥4/5mm	
Material group of insulation parts	Illa	
Tracking index of relay base	PTI250	



Miniature Power PCB Relay PB (Continued)

Other Data

Material compliance: EU RoHS/ELV, China RoHS, REACH, Halogen content refer to the Product Compliance Support Center at www.te.com/customersupport/rohssupportcenter

Resistance to heat and fire
version PB1, PB5
Ambient temperature, DC coil

according EN60335, par.30 -40 to +85°C

Category of environmental protection IEC 61810

RTII - flux proof

PCB-THT

5.4g

Vibration resistance (functional), form A/form B, 30 to 400Hz
PB1, PB6 >10/4g
PB5 >10/6 g
Shock resistance (destructive) >100g

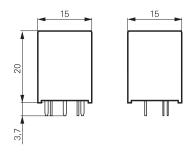
Weight
Resistance to soldering heat THT

IEC 60068-2-20 270°C/10s

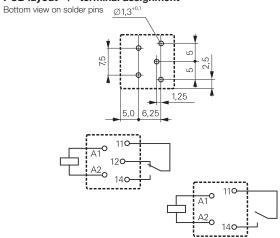
Packaging/unit tube/35 pcs., box/1050 pcs.

Dimensions

Terminal type



PCB layout¹⁾ / terminal assignment



1) Layout note:

No openings (e.g. holes, slots, cutouts, unused pins, open through connections, etc.) allowed under the relay base. The relay base must be fully covered by the PCB, recommended minimum distance between the relay and the edge of the printed circuit board is 5 mm. For more information, please contact our application support.

Product	code structure		Typical product code PB	1	1	4	012
Туре							
PE	Miniature Power PCB Relay PB						
Version							
1	Standard version	5	500 mW version				
		6	High performance version (form A version only)				
Contact a	arrangement						
1	1 form C contact (1 CO)	3	1 form A contact (1 NO)				
Contact i	material						
3	AgSnO ₂	4	AgNi 90/10				
Coil	-						
Co	oil code: please refer to coil versions t	table					

Product code	Version	Contacts	Contact material	Coil	Part number
PB113009	Standard	1 form C	AgSnO	9VDC	6-1415535-8
PB113012	class F	1 CO contact	<u>-</u>	12VDC	6-1415535-9
PB113024				24VDC	2-1415543-0
PB114005			AgNi 90/10	5VDC	6-1415029-1
PB114006				6VDC	7-1415029-1
PB114012				12VDC	8-1415029-1
PB114024				24VDC	9-1415029-1
PB134005		1 form A		5VDC	1415030-1
PB134006		1 NO contact		6VDC	1-1415030-1
PB134012				12VDC	2-1415030-1
PB134024				24VDC	3-1415030-1
PB514012	500 mW	1 form C		12VDC	2-1415538-5
PB514024	version	1 CO contact		24VDC	5-1415535-6
PB634005	High	1 form A		5VDC	3-1415541-8
PB634006	performance	1 NO contact		6VDC	3-1415541-9
PB634009	version			9VDC	4-1415541-0
PB634012				12VDC	4-1415541-1
PB634024				24VDC	4-1415541-2
PB634036				36VDC	4-1415541-3