

te.com





Features

- Misalignment compensation of ± 0.5 mm in all dimensions
- 6 GHz for HD camera systems
- Customizable housing including press-fit and over-molded options
- Choice of FAKRA interconnection system or MATE-AX interconnection system interfaces
- High sealing class: Up to IP6K9K

HD FLOATING HEADER - 2- PIECE

Characteristics

Frequency	Up to 6 GHz
Application	Automotive
	Floating Camera Connector
Weight	Plug: 0.70g, Socket: 0.13g
Temperature Range	-40 to +105 ℃
IP Class	IP6K7(unmated) to IPX9K (mated)
Misalignment compensation	± 0.5 mm in
	x-, y- and z-axis

Our standard floating connectors support high- end 8-12-megapixel cameras with frame rates of 30-60 frames per second (fps). They combine compact design with high bandwidth and a high-level misalignment compensation. *

We offer 2-piece and 1-piece HD connectors that support a bandwidth of 6 GHz and beyond providing misalignment compensation of $\pm\,0.5$ mm in all directions.

The 2-piece floating solution is designed for very low normal insertion forces to the PCB and is therefore an optimal solution for a one-PCB camera design, with an imaging sensor positioned opposite the floating header.

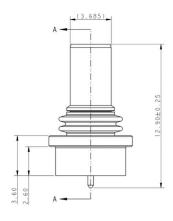
All our solution variants are customizable and adaptable for an optimal fit to your camera module, including: length; interface (FAKRA interconnection system or MATE-AX interconnection system) or PCB mounting technology (surface-mounted, through-hole or solderless).

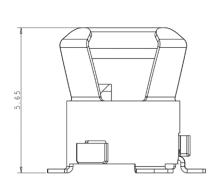
All connectors 'interfaces are interchangeable between FAKRA interconnection system and TE's MATE-AX interconnection system and are available with 180° and 90° mounting direction.

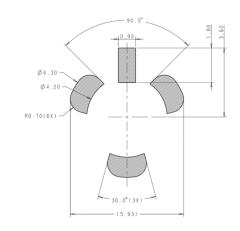
In addition to an outer sealing, all variants feature an inner sealing for water proofing IP6K9K.

* Further compact solutions for specific assembly space requirements are available on request

Dimensions







RF PArameter	Performance
Impedance	50 Ohm
Insertion Loss @ 0-3 GHz @ 3-6 GHz	max 0.3 dB max 0.45 dB
Return Loss 0 GHz < f ≤2 GHz 2 GHz < f ≤ 3 GHz 3 GHz < f ≤ 6 GHz Electrical Data	≥ 15.56 dB ≥ 13.98 dB ≥ 12.74 dB Performance
Contact Resistance (of signal and outer contact) *1	max. 40 mOhm
Isolation Resistance	min. 100 MOhm
DC Current (depending on cable type)	1 A
Operating Voltage	60 V DC
Test Voltage	800 V rms
Mechanical Data	Performance
Mating Cycles	≤ 25
Mating Force	≤ 25 N (Depend on the Plug side)
Ummating Force	≤ 25 N
ENVIRONMENTAL Data	Performance
Mechanical Shock	LV214 Class II / USCAR-2 Rev 6, Class V1
Vibration	LV214 Class II / USCAR-2 Rev 6, Class V1
Thermal Shock	USCAR-2 Rev.6, 5.6.1.3 -40℃ / +105 ℃;
Humidity Resistance	USCAR-2 Rev.6, 5.6.2.3 -40℃ / +105 ℃;
Temperature Resistance	USCAR-2 Rev.6, 5.6.3.3 105 °C;

^{*1)} The contact resistance of the mated connection is shown in the product specification.

Components	Material	Plating
Socket Dielectric	PA	-
Socket Outer Contact	Cu	Sn over Nickel
Socket Contact	Cu	Gold over Nickel
Floating Fakra Center Pin	Cu	Gold over Nickel
Floating Fakra Outer Contact / Shielding	Zinc	Sn over Nickel
Floating Fakra Dielectric	LCP	-
Floating Fakra Inner/Outer Sealing	Silicone rubber	-

RELATED Documents	
Drawing, SMT-Socket	<u>2338810-1</u>
Drawing, Floating FAKRA	<u>2338801-1</u>
Customer View Model	On request
Product Specification	On request
Application Specification	On request
Test Specification	N/A
PCB Model	N/A
Product Flyer	<u>TE.com</u>

TE Connectivity's Coaxial Connectivity Solutions at a Glance

Solution	HD Floating Header 2 Piece
Part Number	Floating Connector Terminal 2338801
	PCB Socket SMT 2338810
Performance	up to 6 GHz (12 Megapixel, 4k and beyond)
Typical SerDes-Protocols	FPD-Link III/IV GMSL 2/3 MIPI ASA GVIF
Misalignment Compensation	Max. ± 0.5 mm in x-, y- and z-direction
Socket Ø	5.7 mm
Key Feature	Combines high bandwidth with high misalignment compensation

COAXIAL CONNECTIVITY SOLUTION FOR AUTOMOTIVE CAMERAS

HD Floating Header, 2 piece

TE Connectivity's Coaxial Connectivity Solutions at a Glance

- Floating and fixed header solutions
- Single and multi-PCB support
- High-level of misalignment compensation: ± 0.5 mm in all directions for floating solutions
- Highly compact design
- Broadband connectivity to support 8-12-megapixel HD cameras with up to 60 frames per second
- Waterproofing of IP6K9K
- Support all current and next-generation automotive coaxial SerDes protocols
- Supports phantom power supply
- Compatible to metal and plastic camera housings

Ordering numbers

Part Description	P/N
SMT-Socket	2338801-1
Floating FAKRA	2338810-1
Floating MATE-AX	Coming soon

FOR FURTHER INFORMATION PLEASE **CONTACT US**

www.TE.com

EUROPE Germany

Product Information Center: Phone: +800 0440-5100 Fax: +49 6251-133-1988 Email: ConnectedSales@te.com

UNITED STATES United States - Harrisburg

Product Information Center: Phone: +1 800 522-6752 Fax: +1 717-986-7575 Web: TE.com/customerservice

ASIA / PACIFIC People's Republic of China **Hong Kong**

Phone: +852 2738-8731 Fax: +852 2735-0243

Shanghai

Phone: +86 21-3398-0000 Fax: +86 21-3398-1999

ASIA / PACIFIC Japan - Kawasaki Phone: +81 (0)44-844-8050

+82 2-3486-3810

Phone: +82 2-3415-4500 Fax:

Korea - Seoul

ASIA / PACIFIC

te.com

© 2021 TE Connectivity. All rights reserved.

TE, TE Connectivity, and TE connectivity (logo) are trademarks owned or licensed by the TE Connectivity Ltd. family of companies. FAKRA is a trademark.

Other logos, product(s) and/or company names might be trademarks of their respective owners.

TE Connectivity's (TE's) only obligations are those stated in TE's General Terms and Conditions of Business (www.te.com/aboutus/tandc.asp). While TE has made every reasonable effort to ensure the accuracy of the information in this catalog, TE does not guarantee that it is error-free, nor does TE make any other representation, warranty or guarantee that the information is accurate, correct, reliable or current. TE reserves the right to make any adjustments to the information contained herein at any time without notice. TE expressly disclaims all implied warranties regarding the information contained herein, including, but not limited to, any implied warranties of merchantability or fitness for a particular purpose. The specifications in this catalog are for reference purposes only and are subject to change without notice. Consult TE for the latest dimensions and design specifications