

## **FEATURES**

- High stiffness
- Accuracy: 0.25% F.S.
- Skydrol compatible on request
- Integrated Amplifier optional

## **APPLICATIONS**

- Crash test walls and plates
- Hydraulic cylinder regulation
- Dynamic lifetime component tests
- Aerospace structure test beds
- Laboratory and Research

# FN3042

# Load Cell for Fatigue Testing

#### **SPECIFICATIONS**

- Heavy duty cylindrical load cell
- Ranges from 5 kN to 500 kN [1.124 klbf to 112.4 klbf]
- Tension and Compression
- Suited for fatigue and crash testing
- High Level Output with Integrated Amplifier

The **FN3042** is highly suited for use in test benches and fatigue tests. Due to the mechanical design, the **FN3042** is especially durable.

Dedicated to fatigue test benches, **FN3042** is able to undergo more than 10 million cycles of full scale with very little change in zero offset stability.

The sensor housing can be supplied fully stainless steel with high IP protection level for fatigue test benches or regulation in high temperature or corrosive fluids environments.

With a long standing experience as a designer and manufacturer of sensors, TE CONNECTIVITY often works with customers to design or customize sensors for specific uses and testing environments.

On request, Instruction documents can be provided to ease the selection and use of our sensors and provide helpful tips.

# CHARACTERISTICS (typical values at temperature 23°C)

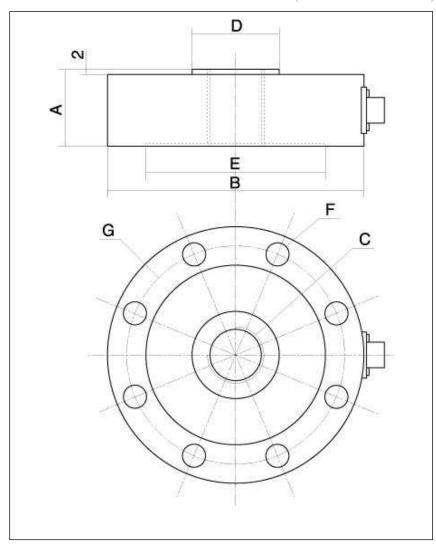
Ranges (FS) (N)	5k	10k	25k	50k	100k	200k	500k
Ranges (lbf)	1.124k	2.248k	5.62k	11.24k	22.48k	44.96k	112.4k
Material	Aluminium	Stainless Steel					
Stiffness (N/m)	4.4E+08	9.0E+08	1.4E+09	2.2E+09	4.5E+09	5.3E+09	9.5E+09
Stiffness (lbf/ft)	3.0E+07	6.2E+07	9.6E+07	1.5E+08	3.1E+08	3.6E+08	6.5E+08

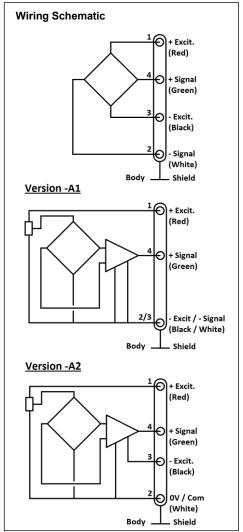
Specifications	Standard	A1	A2		
Power supply	10Vdc	10Vdc to 30Vdc	±12Vdc to ±18Vdc		
Sensitivity (FSO)	±15 mV	±2Vdc ±0.2V	±5Vdc ±0.25V		
Offset	<±1 mV	2.5Vdc ±0.2V	0Vdc ±0.25V		
Input Impedance / Consumption	350 ohms	< 30 mA			
Output Impedance	350 ohms	0 ohms 1 kohms max			
Overrange Without Damage	2x FS				
Overrange Without Destruction	3x FS				
Linearity & hyteresis	< ±0.25%FS				
Operating Temperature Range (OTR)	-20°C à +80°C (-4 to 176°F)				
Compensated Temperature Range (CTR)	0°C à +60°C (32 to 140°F)				
Thermal Zero Shift in CTR	< 0.5% FS/50°C				
Thermal Sensitivity Shift in CTR	< 1%/50°C				
Insulation	> 1000 Mohms				
Protection Index	IP50				

## **Notes**

- 1. Signal goes positive in tension with standard wiring configuration. Other signal output on request
- 2. Electrical Termination: Connector output including mate
- 3. Materials: Body in stainless steel or aluminium alloy depending on F.S.; aluminum cover
- 4. Output impedance  $< 100\Omega$  on request
- 5. CE conformance according to EN 61010-1, EN 50081-1, EN 50082-1

# DIMENSIONS & WIRING SCHEMATIC (IN METRIC AND IMPERIAL)





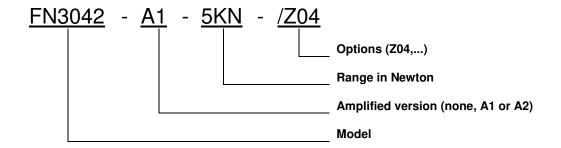
Dimensions in mm [inch]

Ranges in N	5k	10k	25k	50k	100k	200k	500k
Α	30 [1.18]	30 [1.18]		40 [1.57]	50 [1.97]	50 [1.97]	70 [2.76]
В	101 [3.98]	101 [3.98]		119 [4.69]	144 [5.67]	168 [6.61]	228 [8.98]
C (Thread)	M16 x 2	M20 x 1.5		M24 x 2	M36 x 3	M45 x 4	M64 x 4
D	34 [1.34]	34 [1.34]		49 [1.93]	66 [2.60]	72 [2.83]	102 [4.02]
Е	70 [2.76]	70 [2.76]		83 [3.27]	104 [4.09]	118 [4.65]	152 [5.98]
F	8x 8.2 [0.32]	8x 8.2 [0.32]		8x 10.2 [0.40]	8x 12.2 [0.48]	8x 16.2 [0.64]	16x 20.2 [0.8]
G	85 [3.35]	85 [3.35]		101 [3.98]	124 [4.88]	143 [5.63]	190 [7.48]

## **OPTIONS**

Z04	CTR -40°C to +90°C (OTR -40°C to +90°C)			
Z35	CTR +20°C to +120°C (OTR -20°C to +120°C)			
Z36	CTR +20 to +150°C (OTR -20°C à +150°C) - Not available on A1 / A2 versions			

#### **ORDERING INFO**



## SUPPLIED ACCESSOIRES

EFMX-4S: mating plug Jaeger 043-085-006 with clamp 630-135-006 for standard or Z04 option

EFMX-4SH: mating plug Jaeger 632-604-256 with clamp 630-135-256 for Z35 or Z36 option

#### **NORTH AMERICA**

Measurement Specialties, Inc., a TE Connectivity Company Tel: +1-800-522-6752

Email: customercare.lcsb@te.com

#### **EUROPE**

Measurement Specialties (Europe), Ltd., a TE Connectivity Company Phone: +31 73 624 6999 Email: customercare.lcsb@te.com

Measurement Specialties (China), Ltd., a TE Connectivity Company Tel: +86 400-820-6015 Email: customercare.shzn@te.com

#### TE.com/sensorsolutions

Measurement Specialties, Inc., a TE Connectivity company.

Measurement Specialties, TE Connectivity, TE Connectivity (logo) and EVERY CONNECTION COUNTS are trademarks. All other logos, products and/or company names referred to herein might be trademarks of their respective owners.

The information given herein, including drawings, illustrations and schematics which are intended for illustration purposes only, is believed to be reliable. However, TE Connectivity makes no warranties as to its accuracy or completeness and disclaims any liability in connection with its use. TE Connectivity's obligations shall only be as set forth in TE Connectivity's Standard Terms and Conditions of Sale for this product and in no case will TE Connectivity be liable for any incidental, indirect or consequential damages arising out of the sale, resale, use or misuse of the product. Users of TE Connectivity products should make their own evaluation to determine the suitability of each such product for the specific application.

© 2015 TE Connectivity Ltd. family of companies All Rights Reserved.