

SERIES FCAV-410 RELAY-NONLATCH 5 Ampere/ 230VAC-400 Hz, 4PDT

*Contacts rated at 230 VAC for higher voltage systems on more electric aircraft.

PRODUCT FACTS:

- Non latching Hermetically Sealed Relay.
- o Balanced force design.
- All welded construction.
- Permanent Magnet drive.
 Polarized single side stable design.
- Contacts: Silver Cadmium Oxide with Gold Plating.
- Coils available: DC: 6, 12, 28 & 48 Vdc. AC: 28,115 VAC (50/400Hz).
- Designed and built in accordance with MIL-PRF-83536.
- 4PDT Switching in One Inch Cube Housing.
- Weight 77.2 grams(2.72 ounces) Max.





	PRODUCTION DATA SHEET			
🗲 11JUN	11JUN10 Rev			
	PH. 828-338-1087 FAX 828-338-1103 1396 CHARLOTTE HIGHWAY, FAIRVIEW, NC 28730			
	SERIES FCAV- 410			
Dimensions shown for reference	-CAV- 410			
Only. Specifications subject to change. CAGE CODE SCALE	N/A SHEET 1 of 7	1		

GENERAL CHARACTERISTICS

Tomporatura ranga		70°C to 1125°C
Temperature range		-70°C to +125°C
Altitude		300,000 feet
Dielectric strength at s	sea level	
- All circuits to	ground and circuit to circuit.	1250 Vrms
- Coil to grour	nd	1000 Vrms
Dielectric strength at a	altitude 80,000 FEET	350 Vrms
Insulation resistance:	Initial at 500 Vdc	100 MΩ min.
After life or environme	ntal test	50 M Ω min.
Vibration Sinusoidal:* Z & Y Enclosures		0.12 DA 10 to 70 Hz
		30G for 70 to 3000 Hz
	W X & M Enclosures	0.12 DA for 10 to 57 Hz
	W, X & M Enclosures	20G for 57 to 3000 Hz
Vibration, Random:*	Z & Y Enclosures	0.4 g ² /Hz 50-2000Hz
	W, X & M Enclosures	0.2 g ² /Hz 50-2000Hz
Shock:	Z & Y Enclosures	200g For 6 ms
	W, X & M Enclosures	100g For 6 ms
Operate time at nominal voltage :DC Relays		15 ms max.
:AC Relays		20ms max.
Release time at nominal voltage:DC Relays		15ms max.
	:AC Relays	50 ms max.

*Max. Contact opening under vibration or shock 10 microseconds.

Coil Data

			Over Temperature Range			
Coil Code	Nominal	Freq. Hz	DC Res.	Pick up or	Dropout or	Must Hold
	Voltages		AC Amps(B)	Below Volts	above Volts	voltage (C)
1	6	DC	18 Ohms	4.5	0.3	2.5
2	12	DC	70 Ohms	9.0	0.75	4.5
3	28	DC	290 Ohms	18.0	1.5	7.0
4(A)	28	DC	290 Ohms	18.0	1.5	7.0
5	48	DC	865 Ohms	32.0	2.5	14.0
6	28 VAC	400 Hz	225 mA	22.0	1.25	10.0
7	28 VAC	50/400 Hz	120 mA	22.0	1.25	10.0
8	115 VAC	400 Hz	40 mA	90.0	5.0	40.0
9	115 VAC	50/400 Hz	30 mA	95.0	5.0	40.0

<i>E</i> Tyco Electronics	PRODUCTION DATA SHEET 11JUN10 Rev PH. 828-338-1087 FAX 828-338-1103 1396 CHARLOTTE HIGHWAY, FAIRVIEW, NC 28730			
Dimensions shown for reference	SERIES FCAV- 410			
Only. Specifications subject to change.	CAGE CODE	SCALE N/A	SHEET 2 of 7	

B. DC Coil Resistance $\pm 10\%$ at 25°C.

C.Relay will stay in picked-up state down to Coil Voltages shown.

D. Max Overvoltage: 6 & 12 VDC Coils 120% of Nominal; All others 110% of nominal.

E.Coils available for other voltages and for AC 50/60 Hz.

CONTACT ELECTRICAL CHARACTERISTICS

Type of	Life(Min.)		120VAC	230VAC	120/200	VAC 30
Load	Cycles X10 ³	28 VDC	400 Hz	400 Hz	400 Hz	60 Hz*
Resistive	100	10	10	5	10	2.5
Inductive	20	8	8	-	8	2.5
Motor	100	4	4	-	4	2.0
Lamp	100	2	2	-	2	1
* 60 Hz Loads rated for 10000 operations						

A. Overload Current 40 Amps DC, 60 Amps 400 Hz.

B. Rupture Current 50 Amps DC, 80 Amps 400 Hz.

C. Contact Make Bounce 1 Millisecond at Nominal Voltage.

D. Max. Contact drop at 10 Amps: initial 0.100 Volts.

E. End of Life 0.125 Volts.

All endurance ratings are subject to validation - consult factory

PART NUMBERING SYSTEM

How to Order-:

(Example)

RELAY TYPE

TERMINALS (Socket Pins, DC Coil)

ENCLOSURE (With Flanges)

COIL (28 VDC with transient Suppression)

Z Tyco Electronics	PRODUCTION DATA SHEET 11JUN10 Rev PH. 828-338-1087 FAX 828-338-1103 1396 CHARLOTTE HIGHWAY, FAIRVIEW, NC 28730			
Dimensions shown for reference	SERIES FCAV- 410			
Only. Specifications subject to change.			-··	
Only. Specifications subject to change.	CAGE CODE	SCALE N/A	SHEET 3 of 7	

FCAV- 410-

Α

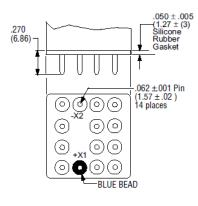
Υ

4

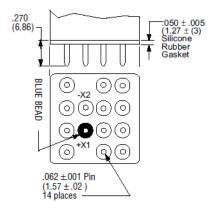
<u>Terminals</u>

Terminals on 0.200 centers. Coil terminals: X1-X2; Socket pins are Gold Plated. Circuit Board Pins are Tin/Lead

CODE''A'' Socket pins- All DC Coils

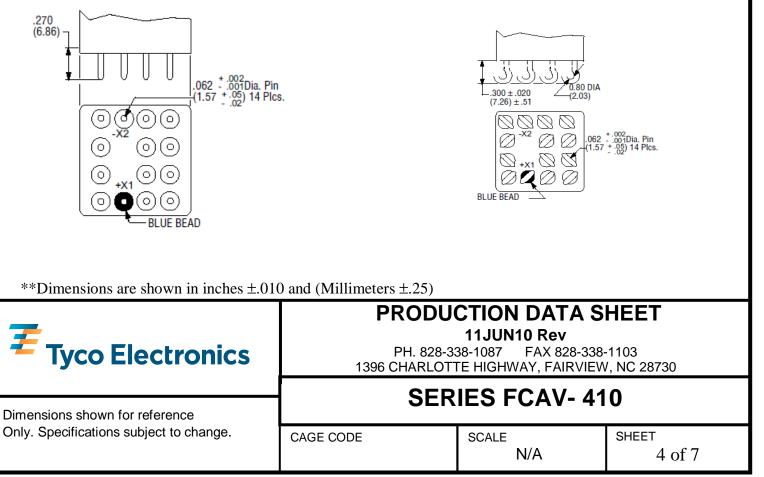


CODE"D" Socket pins- 115 VAC Coils

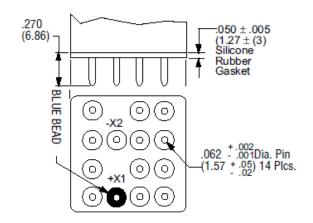


CODE''B'' Circuit Board Pins- All DC Coils

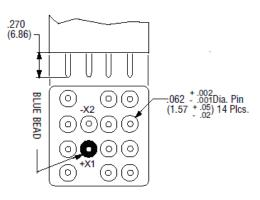
Code"C" Solder Hooks-AC or DC Coils HOOK TERMINALS TIN/LEAD PLATED



CODE''E'' Socket pins- 28 VAC Coils

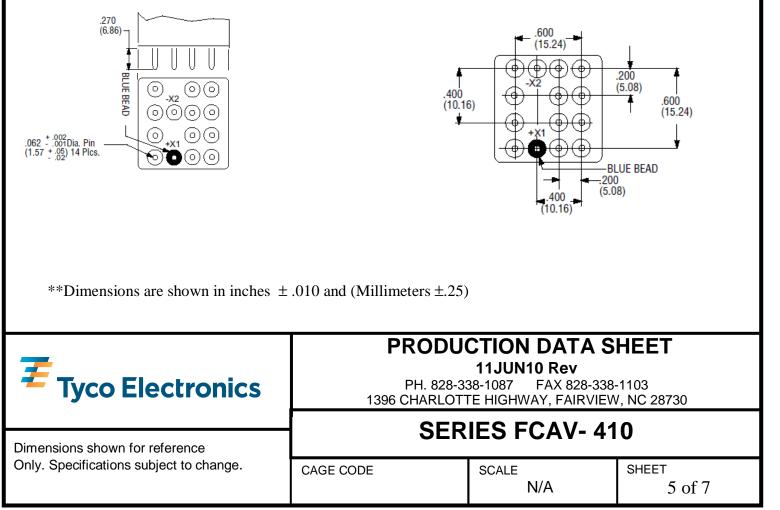


CODE''F'' Circuit board pins- 115 VAC Coils



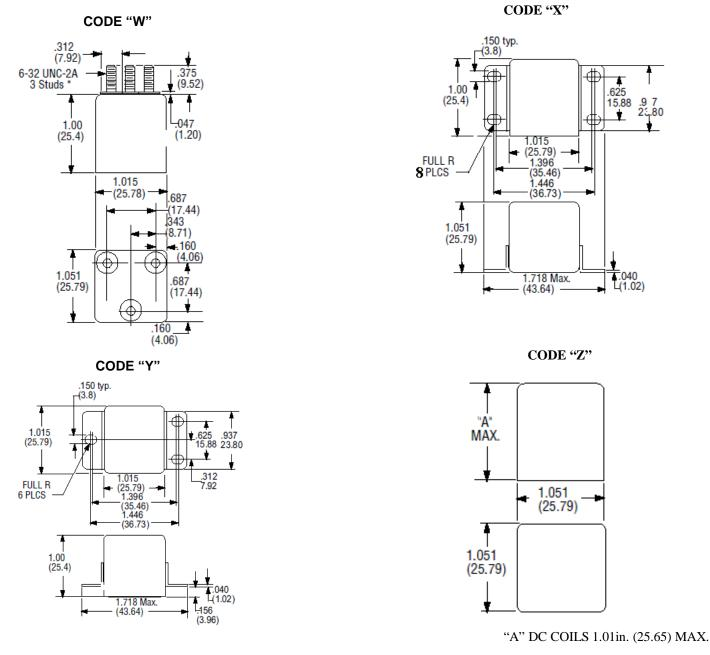
CODE"G" Circuit board pins- 28 VAC Coils

TERMINAL LAYOUT



ENCLOSURES

All Enclosures have Cupro-Nickel Cans bright acid tin/lead plated after Assembly to terminal headers.



.9.7 25.80

*Dimensions are shown in inches \pm 0.010 and (Millimeters \pm 0.25) except as noted.

	PRODUCTION DATA SHEET 11JUN10 Rev			
<i>E</i> Tyco Electronics	PH. 828-338-1087 FAX 828-338-1103 1396 CHARLOTTE HIGHWAY, FAIRVIEW, NC 28730			
Dimensions shown for reference	SERIES FCAV- 410			
Only. Specifications subject to change.	CAGE CODE	SCALE N/A	SHEET 6 of 7	

TERMINAL WIRING DIAGRAM

