

Type 3240 Series

Key Features

- Full Ten Turns
- Fully Sealed
- Wave and Reflow Solder
- Only 4mm Square
- Flush Adjustment Screws
- Top or Low Profile Styles
- Tape and Reeled (EIJ Std Reels)
- Smooth Top Good Pickup



TE Connectivity (TE) are pleased to introduce this tiny (4mm square) multiturn trimmer potentiometer. The 3240 Series is designed with a footprint meeting EIA and other international board layout standards. It is also compatible with all surface mount manufacturing processes. It is ideally suited to small sensors where its 10 turn setability and small size enables it to stand out from most other competitors.

Characteristics - Electrical

Resistance Range:	10R to 2M 1, 2, 5 in each decade
Resistance Tolerance:	±10%
Power Rating (300 volts maximum):	0.25Watts at 85°C, derating to 0 at 150°C
Absolute Minimum Resistance:	1% or 2 ohms, (whichever is greater)
Contact Resistance Variation:	1% or 3 ohms, (whichever is greater)
Resolution:	Essentially infinite
Insulation Resistance:	1000 Meg ohms minimum at 500V DC
Dielectric Strength (Sea Level):	600 V AC (1 minute)
Electrical Angle:	10 turns nominal

Characteristics - Mechanical

Mechanical Angle:	12 turns nominal
Operating Torque:	20 mNm maximum
Mechanical Stop:	Wiper Idles
Weight:	0.2 gram approximately
Packaging:	500 pieces on 7" Reel (P Style) 250 pieces on 7" Reel (W Style)

Characteristics - Environmental

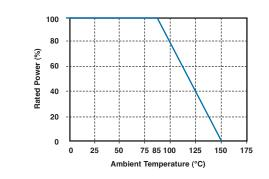
Soldering Heat:	260°C for 5 - 6 seconds, $\Delta R < \pm 1\%$
Temperature Range:	-65°C to +150°C
Temperature Coefficient:	±100ppm/°C
Humidity:	-10°C – +65°C, 80 - 98% RH 10 cycles, 240 hours ΔR<±2%
Vibration:	20G ΔR<1%
Shock:	100G ∆R<±1%
Load Life:	@ 85°C rated power 1000 hours TRS 2 ohms or 2% (whichever is greater)
Rotational Life:	200 cycles $\Delta R < \pm 3\%$ or 3 ohms (whichever is greater)
Thermal Shock:	5 cycles, -65°C to +150°C, ΔR<±2%

Dimensions are in millimeters and inches unless otherwise specified. Values in brackets are standard equivalents. Dimensions are shown for reference purposes only. Specifications subject to change.

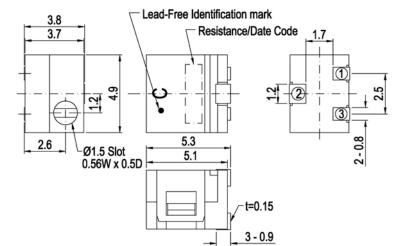


Type 3240 Series

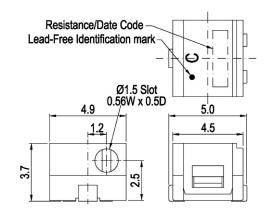
Derating Curve

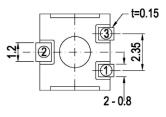


Dimensions -3240W



3240P





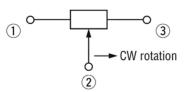
Dimensions are in millimeters and inches unless otherwise specified. Values in brackets are standard equivalents. Dimensions are shown for reference purposes only. Specifications subject to change.

For email, phone or live chat, go to: $\ensuremath{\textbf{te.com/help}}$



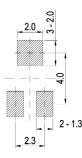
Type 3240 Series

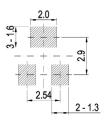
Schematic Diagram



Substrate Layout -3240P







Application Notes - Pick Up Nozzle

The nozzle inside diameter should not exceed 4.27mm to assure adequate suction and part alignment.

Cleaning Conditions

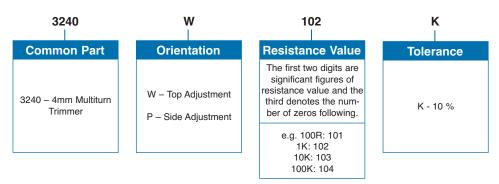
After soldering use cleaning solvents such as water or alcohol, but not solvents such containing CFC's.

Storage

To prevent damage to the electrode, be sure to observe the following conditions for storage.

- 1 Store in 25°C maximum ambient temperature, and 75% maximum ambient RH.
- 2 For maximum possible shelf life do not disturb polythene sleeve until you are ready to use potentiometers - recommend use within one year of delivery.
- 2 Store where there are no harmful gasses containing sulphur or chlorine.
- 3 Do not expose to direct sunlight and dust.

How to Order



TE Connectivity, TE connectivity (logo) and TE (logo) are trademarks.

Other logos, product and Company names mentioned herein may be trademarks of their respective owners.

While TE has made every reasonable effort to ensure the accuracy of the information in this datasheet, TE does not guarantee that it is error-free, nor does TE make any other representation, warranty or guarantee that the information is accurate, correct, reliable or current. TE reserves the right to make any adjustments to the information contained herein at any time without notice. TE expressly disclaims all implied warranties regarding the information contained herein, including, but not limited to, any implied warranties of merchantability or fitness for a particular purpose. The dimensions in this datasheet are for reference purposes only and are subject to change without notice. Specifications are subject to change without notice.