



CORCOM IH SERIES IEC INLET FILTER

For Medical Applications

The TE Connectivity Corcom IH Series of IEC inlet filters, brings doubleinsulated filtering capability to the medical and portable equipment market. It enables manufacturers to comply with the IEC 60601-1 standard class II requirements by providing 2 MOPP construction (2 Means of Patient Protection). It is compatible with V-Lock cords to prevent accidental disconnection of power from the equipment.

BENEFITS

- Complies with IEC 60601-1 Class II
- EMI protection for frequencies 150 KHz 300 MHz
- Eliminates accidental power disconnection at the equipment

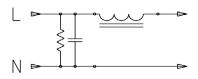
FEATURES

- Low leakage current
- IEC60320-1 C18 inlet for ungrounded application
- Small, compact size
- V-lock cord compatible
- 2 Means of Patient Protection (2 MOPP) construction
- Double insulated, no ground
- Flanged and snap-in versions
- Full metal shield blocks radiated emissions

APPLICATIONS

- Medical equipment
- Laboratory equipment
- Test and measurement equipment

ELECTRICAL SCHEMATIC



STANDARDS AND SPECIFICATIONS


- UL recognized UL 60601-1
- UL1283
- CSA C 22.2 Number 8
- EN/IEC 60939-2



ELECTRICAL SPECIFICATIONS

Maximum leakage current Per line to ground		2uA @ 120 V 60 Hz 5uA @ 250 V 60 Hz	
Line to line	1500 VDC		
Operating frequency		50 - 60 Hz	
Rated voltage		120/250 VAC	

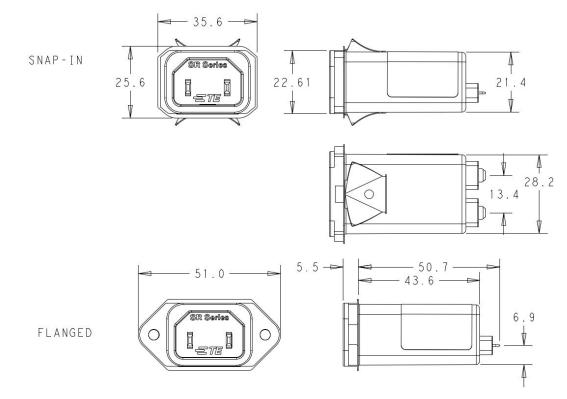
PRODUCT KEY



PRODUCT INFORMATION

TE Part Number	Catalog Part Name	Mounting Style	Current Rating
6-1609157-2	3IHS1	Snap-In	3A
6-1609157-3	6IHS1	Snap-In	6A
6-1609157-4	10IHS1	Snap-In	10A
<u>6-1609157-5</u>	15IHS1	Snap-In	15A@120 V / 10A@250 V
<u>6-1609157-6</u>	3IHE1	Flange	3A
<u>6-1609157-7</u>	6IHE1	Flange	6A
<u>6-1609157-8</u>	10IHE1	Flange	10A
<u>6-1609157-9</u>	15IHE1	Flange	15A@120 V / 10A@250 V

DIMENSIONS



te.com

© 2024 TE Connectivity. All Rights Reserved.

Corcom, TE Connectivity, TE connectivity (logo) and Every Connection Counts are trademarks owned or licensed by TE Connectivity. All other logos, products and/or company names referred to herein might be trademarks of their respective owners.

While TE has made every reasonable effort to ensure the accuracy of the information in this brochure, TE does not guarantee that it is error-free, nor does TE make any other representation, warranty or guarantee that the information is accurate, correct, reliable or current. TE reserves the right to make any adjustments to the information contained herein at any time without notice. TE expressly disclaims all implied warranties regarding the information contained herein, including, but not limited to, any implied warranties of merchantability or fitness for a particular purpose. The dimensions in this catalog are for reference purposes only and are subject to change without notice. Specifications are subject to change without notice. Consult TE for the latest dimensions and design specifications.

04/24

