

Quick Reference Guide F Series Switches

The F Series switches offer high performance industrial toggles, rockers, and paddles with high current and high voltage rating in a small case. The F Series encompasses many circuit configurations ranging from single pole through four poles, in two and three positions with a choice of momentary or maintained circuits. This toggle series is UL, CSA recognized for 6A at 250 VAC, 6A at 125VAC with silver contacts and 0.4 VA max. at 20 V AC/DC with optional gold plated contacts, typically used for low energy switching. Electrical life is rated from 25,000 to 50,000 cycles at full load. Other electrical parameters include contact resistance of 10 milliohms max., insulation resistance of 1,000 megohms and actuation force of 19.6 N max.

All F Series switches are panel mounted with 6.0 mm threaded bushing conforming to standard panel cut outs and are constructed of brass with chrome plating. Design engineers are given the option of three toggle styles: standard toggle, locking lever to avoid unwanted switching and long flat toggle.

FEATURES

- Wide choice of toggles, rockers, and paddles
- Wide range of switch functions
- Terminals are gold-flashed to prevent oxidation and for ease of soldering

Applications

These devices are designed to meet requirements of light to medium-duty applications including:

- Industrial
- Instrumentation
- Medical equipment



Typical Performance Characteristics

Number of Poles : 1 to 4 Switch Functions : ON-ON, ON-(ON), ON-OFF-ON, ON-ON, ON-OFF-(ON), (ON)-OFF-(ON) Contact Rating : 6 A @250 VAC, 6 A @125 VAC, Gold Contact : 0.4 VA max. 20 V AC/DC Electrical Life : 25,000 to 50,000 cycles Mechanical Life : 50,000 to 100,000 cycles Contact Resistance : Max. 10 mOhm 0.4 VA Max. at 2-4 VDC 100 mA 125/250 VAC at 2-4 VDC 1 A Insulation Resistance : Min. 1,000 MOhm Dielectric Strength : 1,000 VAC for 1 min. Actuation Force : Max. 19.6 N Panel Cut-out : 6.2 mm Standards and Specs : UL, CSA

Material Specifications

Contacts : Brass silver alloy finish Toggle : Brass chromium plated Terminals : Brass plate Case : Phenol resin Cover : Steel zinc plated Seal : Rubber seal, insert molded rubber

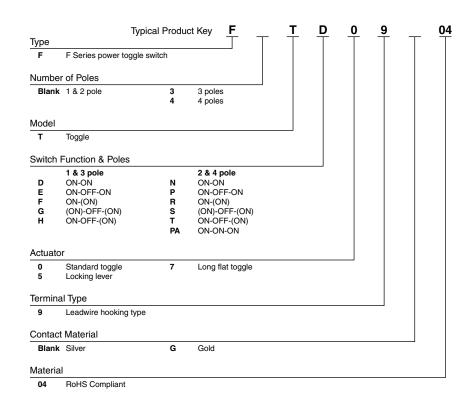
Other Characteristics

Contact Timing : Break before Make Right Angle Versions : No Standard Number of Positions : 2 or 3 Terminals / Mounting Style : Leadwire hooking Actuator Style : Standard, long locking; rocker Dimensions Case (LxWxH) : 14.8 x 8 ... 23 x 10.5 mm Packaging : Bulk Choice of momentary or maintained circuits

Environmental Specification

Operating Temperature : -20 to +70°C Storage Temperature : -20 to +70°C Vibration Resistance : 1.5 mm 10-55 Hz Shock Resistance : 50 g for 11±1 msec Terminal Strength : 24.5 N

F Series Toggle Switches Product Key





Actuator



Code 0 — Standard Toggle

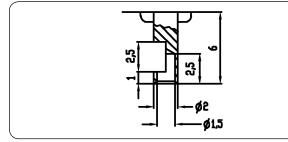


Code 7 — Long Flat Toggle



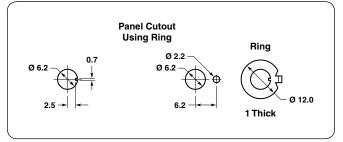
Code 5 — Locking Lever

Terminal



Code 9 — Leadwire Hooking Type

Mounting — F Series Toggles



Recommended Hole Layout to Prevent Rotation

OLD CONTACTS 0.4 VA MAX. AT 20 V AC/DC						
Product Key	Poles	Switch Function	Actuator	Terminal	Contacts	Part Number
FTD09G04	1 pole	ON-ON	Standard	Leadwire Hooking Type	Gold	3-6437630-4
FTD59G04	1 pole	ON-ON	Locking Lever	Leadwire Hooking Type	Gold	4-6437630-0
FTD79G04	1 pole	ON-ON	Flat Toggle	Leadwire Hooking Type	Gold	5-6437630-4
FTE09G04	1 pole	ON-OFF-ON	Standard	Leadwire Hooking Type	Gold	5-6437630-1
FTE79G04	1 pole	ON-OFF-ON	Flat Toggle	Leadwire Hooking Type	Gold	5-6437630-8
FTF09G04	1 pole	ON-(ON)	Standard	Leadwire Hooking Type	Gold	6-6437630-3
FTG09G04	1 pole	(ON)-OFF-(ON)	Standard	Leadwire Hooking Type	Gold	3-6437630-8
FTH09G04	1 pole	ON-OFF-(ON)	Standard	Leadwire Hooking Type	Gold	6-6437630-4
FTN09G04	2 poles	ON-ON	Standard	Leadwire Hooking Type	Gold	6-6437630-8
FTN59G04	2 poles	ON-ON	Locking Lever	Leadwire Hooking Type	Gold	6-6437630-1
FTN79G04	2 poles	ON-ON	Flat Toggle	Leadwire Hooking Type	Gold	5-6437630-9



Product Key	Poles	Switch Function	Actuator	Terminal	Contacts	Part Number
F3TD0904	3 Poles	ON-ON	Standard	Leadwire Hooking Type	Silver	2-6437630-8
F4TD0904	4 Poles	ON-ON	Standard	Leadwire Hooking Type	Silver	3-6437630-5
F4TPA0904	4 Poles	ON-ON-ON	Standard	Leadwire Hooking Type	Silver	3-6437630-6
FTD0904	1 Pole	ON-ON	Standard	Leadwire Hooking Type	Silver	2-6437630-0
FTD5904	1 Pole	ON-ON	Locking Lever	Leadwire Hooking Type	Silver	1-6437630-5
FTD7904	1 Pole	ON-ON	Flat Toggle	Leadwire Hooking Type	Silver	5-6437630-3
FTE0904	1 Pole	ON-OFF-ON	Standard	Leadwire Hooking Type	Silver	6-6437630-2
FTF0904	1 Pole	ON-(ON)	Standard	Leadwire Hooking Type	Silver	5-6437630-7
FTG0904	1 Pole	(ON)-OFF-(ON)	Standard	Leadwire Hooking Type	Silver	5-6437630-5
FTH0904	1 Pole	ON-OFF-(ON)	Standard	Leadwire Hooking Type	Silver	4-6437630-8
FTN0904	2 Poles	ON-ON	Standard	Leadwire Hooking Type	Silver	4-6437630-2
FTN5904	2 Poles	ON-ON	Locking Lever	Leadwire Hooking Type	Silver	3-6437630-9
FTN7904	2 Poles	ON-ON	Flat Toggle	Leadwire Hooking Type	Silver	5-6437630-2
FTP0904	2 Poles	ON-OFF-ON	Standard	Leadwire Hooking Type	Silver	4-6437630-6
FTPA0904	2 Poles	ON-OFF-ON	Standard	Leadwire Hooking Type	Silver	4-6437630-5
FTR0904	2 Poles	ON-(ON)	Standard	Leadwire Hooking Type	Silver	4-6437630-4
FTS0904	2 Poles	(ON)-OFF-(ON)	Standard	Leadwire Hooking Type	Silver	4-6437630-3
FTT0904	2 Poles	ON-OFF-(ON)	Standard	Leadwire Hooking Type	Silver	4-6437630-1

F Series Rocker Switches Product Key

Туре	туріса	Product	Key <u>F</u> L	<u>N</u> 1	- <u>9</u> -	_ red	0
F		hah					
F	F Series power rocker swit	lCri					
Model							
L	Snap-in lever & rocker						
Switch I	Function & Poles						
1 pole		2 pole					
D	ON-ON	N	ON-ON				
Actuato	r						
1	Long rocker	2	Small rocker				
Termina	l Type						
9	Leadwire hooking type						
Contact	Material						
Blank	Silver	G	Gold				
Rocker	Color						
red	Red	black	Black	white	White		
Materia	I						
04	RoHS Compliant						



Actuator

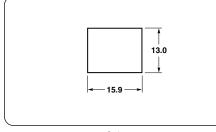


Code 1 – Long Rocker



Code 2 — Small Rocker

Mounting — F Series Rocker



Panel Cutout Thickness 1 to 2.5 mm

ROCKER							
Product Key	Poles	Switch Function	Actuator	Actuator Color	Terminal	Contacts	Part Number
FLD19black04	1 Pole	ON-ON	Long Rocker	Black	Leadwire Hooking Type	Silver	3-6437630-2
FLD29black04	1 Pole	ON-ON	Small Rocker	Black	Leadwire Hooking Type	Silver	2-6437630-9
FLN19black04	2 Poles	ON-ON	Long Rocker	Black	Leadwire Hooking Type	Silver	3-6437630-7
FLN29red04	2 Poles	ON-ON	Long Rocker	Red	Leadwire Hooking Type	Silver	2-6437630-7
FLN19white04	2 Poles	ON-ON	Long Rocker	White	Leadwire Hooking Type	Silver	2-6437630-6
FLN29black04	2 Poles	ON-ON	Small Rocker	Black	Leadwire Hooking Type	Silver	2-6437630-5
FLN29red04	2 Poles	ON-ON	Small Rocker	Red	Leadwire Hooking Type	Silver	4-6437630-7
FLN29white04	2 Poles	ON-ON	Small Rocker	White	Leadwire Hooking Type	Silver	2-6437630-3

ACCESSORIES					
Product Key	Switch Compatibility	Color	Part Number		
Bezel	FL Series	Black	9-6437631-0		
Bezel	FL Series	Red	9-6437631-1		
Cap04	F Series Toggles	Black	9-6437630-0		



How to Specify in a Switch

Electrical Considerations

Voltage of Applications:	Current o	of Application:		
Circuitry Configuration: Number of Poles:		Number of Throws:		
Number of Operations anticipated:				
Agency Approvals or Listings Desired:				
Mechanical Considerations				
Type of Switch (Actuator Type): Toggle	Pushbutton	Rotary	Rocker	Other
Switch Function (On/Off/On):	On/Off:	Mome	entary:	
Termination: Thru-Hole (PC) S	urface Mount	Wire Lug Qu	uick Connect	Other
Sealing Contamination Requirements:				
Product Processing Considerations				
Anticipated Soldering Process: Hand _	Wave 9	SMT Other		

FOR MORE INFORMATION

TE Technical Support Center

USA:	+1 (800) 522-6752
Canada:	+1 (905) 475-6222
Mexico	+52 (0) 55-1106-0800
Latin/S. America:	+54 (0) 11-4733-2200
Germany:	+49 (0) 6251-133-1999
UK:	+44 (0) 800-267666
France:	+33 (0) 1-3420-8686
Netherlands:	+31(0)73-6246-999
China:	+86 (0) 400-820-6015

Part numbers in this brochure are RoHS Compliant*, unless marked otherwise. *as defined www.te.com/leadfree

te.com

© 2011 Tyco Electronics Corporation, a TE Connectivity Ltd. Company. All Rights Reserved. 1-1773458-9 CIS LUG FP 1M 04/2011 TE Connectivity, TE connectivity (logo) and TE (logo) are trademarks. Other logos, product and/or

company names might be trademarks of their respective owners.

While TE has made every reasonable effort to ensure the accuracy of the information in this brochure, TE does not guarantee that it is error-free, nor does TE make any other representation, warranty or guarantee that the information is accurate, correct, reliable or current. TE reserves the right to make any adjustments to the information contained herein at any time without notice. TE expressly disclaims all implied warranties regarding the information contained herein, including, but not limited to, any implied warranties of merchantability or fitness for a particular purpose. The dimensions in this catalog are for reference purposes only and are subject to change without notice. Specifications are subject to change without notice. Consult TE for the latest dimensions and design specifications.

