

UMCC – Ultraminiature Coax Connector & Cable Assembly Series

### DESCRIPTION

Tyco Electronics introduces the Ultraminiature Coax Connector and Cable Assembly series products. The UMCC series is an ultra low profile coax interconnect solution that meets the ever growing demand for miniaturization in next generation wireless applications. UMCC cable assemblies and connectors are available as double-ended jumpers and inter-series assemblies, and PCB jack receptacles for board mount applications.

Tyco Electronics specializes in solving tough problems with cable assemblies designed and manufactured to meet the most demanding requirements. Tyco Electronics can engineer custom UMCC solutions to meet special requirements. By making Tyco Electronics your partner in cable assembly design, you reduce risk and gain assurance that you will receive your assembly on time, to specification and within budget.

### **APPLICATIONS**

- Wireless LAN, Mini PCI
- Mobile Antenna/GPS/Radio Systems
- PDA / PCS / Cellular Handset applications
- Wireless Communications systems (LAN, GSM, PCS, WCDMA, UMTS)
- Remote measuring equipment

### **KEY FEATURES**

- Ultra low profile (2.0mm Type II or 2.5mm Type III maximum mated height)
- Easy snap on/off mating
- Small footprint on PCB (3mm x 3mm)
- Excellent performance to 6 GHz
- Surface mount and reflow solderable
- 360 degree mated rotation
- Available on 0.81mm, 1.13mm, and 1.37mm dia single shield, and 1.32mm dia double shield cable
- Compatible with Hirose U.FL/U.FL(v) Series connectors

### **For More Information**

#### **Technical Support**

Internet: http://tycoelectronics.com/products/rfcoax Email: product.info@tycoelectronics.com

US Product Manager Cable Assemblies — David Stonfer

Phone: 717-986-5950 Email: david.stonfer@tycoelectronics.com

Global Product Manager Connectors — Claude de Lorraine Phone: 717-986-5793 Email: cdelorraine@tycoelectronics.com

**Europe Product Manager — Rob Smeets** Phone: +31-736246327 Email: r.smeets@tycoelectronics.com

USA: 1-800-522-6752 Canada: 1-905-470-4425 Mexico: 01-800-733-8926 C. America: 52-55-1106-0803 South America: 55-112103-6000 Hong Kong: 852-2735-1628 Japan: 81-44-844-8013 UK: 31 73 6246 431



# SPECIFICATIONS

## ELECTRICAL

Characteristic Impedance:	50 Ohms
Frequency Range:	DC to 6 GHz
VSWR (mated pair):	1.30 max DC to 3 GHz
	1.5 max 3 to 6 GHz (typical)
Insertion Loss (connectors only):	0.24 dB max DC to 6 GHz
Rated voltage:	60 VAC (rms) – standard recept
Dielectric Withstanding Voltage:	200 VAC, 50 Hz for 1 min (at sea level)
Insulation Resistance:	500 Megohms min
Contact Resistance (connectors only):	20 milliohms max (Center)
	10 milliohms max (Outer, Plug)
	10 milliohms max (Outer, Receptacle)

## **MECHANICAL / ENVIRONMENTAL**

Durability: Disengagement Force:

Center Contact Retention force: Tape/Reel Packaging (receptacle): Operating Temperature: 30 cycles – standard recept 2N min perpendicular 4N min orthogonal 0.15N min 12mm carrier per EIA-481 - 40°C to + 90°C

## MATERIAL

Part Description Shell Male Center Contact Female Center Contact Insulator (Plug) Insulator (Receptacle) Material

Phosphor Bronze Brass or Phos Bronze Brass or Phos Bronze PBT (15% G.F.) LCP Finish

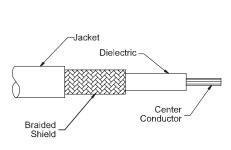
Gold or Silver Plating Gold Plating Gold Plating Black, UL94V-0 Beige or Black, UL94V-0

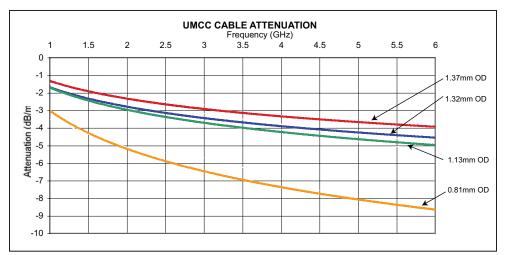


#### Page 3

# **SPECIFICATIONS**

CABLE INFORMATION				
	0.81 mm Diameter	1.13 mm Diameter	1.32mm Diameter	1.37mm Diameter
MATERIALS:				
Center Conductor	Silver Plated Copper	Silver Plated Copper	Silver Plated Copper	Silver Plated Copper
Size	Stranded 7/0.05 mm	Stranded 7/0.08 mm	Stranded 7/0.08 mm	Stranded 7/0.10 mm
Dielectric	FEP or PFA	FEP	FEP	FEP
Size	0.40 mm OD	0.62 mm OD	0.66 mm OD	0.83 mm OD
Shield	Silver Plated Copper Braid	Silver Plated Copper Braid	Double SPL Braid	Silver Plated Copper Braid
Coverage	> 90%	> 90%	> 90%	> 90%
Jacket	FEP or PFA	FEP	> 90%	> 90%
Size	0.81 mm OD	1.13 mm OD	1.32 mm OD	1.37 mm OD
MECHANICAL:				
Minimum Bend Radius	5 mm Single Bend 30 mm Continuous Flexing			
ELECTRICAL:				
Impedance (Ohms)	50±2	50±2	50±2	50±2
Velocity of Propagation	70%	70%	70%	70%
CC Resistance (Ohms/M	1) 1.450	0.750	0.560	0.354
Voltage Rating	60 VAC	60 VAC	60 VAC	60 VAC
Attenuation	See Chart	See Chart	See Chart	See Chart

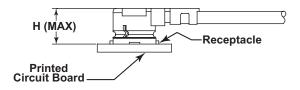




Dimensions are millimeters [inches] unless otherwise specified.

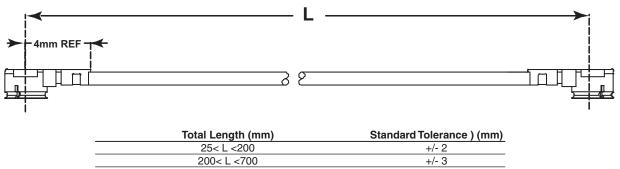


# **Standard Double Ended Cable Assemblies**





Part Number	Cable Dia	Length L	UMCC Cable Connector Type	Mated Height (H)
2015698-4	0.81mm	50mm	II	2.0mm
2015698-2	0.81mm	100mm	II	2.0mm
2015698-3	0.81mm	200mm	11	2.0mm
2015699-3	0.81mm	50mm		2.5mm
2015699-1	0.81mm	100mm		2.5mm
2015699-2	0.81mm	200mm		2.5mm
2015487-6	1.13mm	50mm		2.5mm
2015487-4	1.13mm	100mm		2.5mm
2015487-5	1.13mm	200mm		2.5mm
2015700-3	1.32mm	50mm		2.5mm
2015700-1	1.32mm	100mm	111	2.5mm
2015700-2	1.32mm	200mm		2.5mm
2015357-2	1.37mm	50mm		2.5mm
2015357-3	1.37mm	100mm	111	2.5mm
2015357-4	1.37mm	200mm		2.5mm



rotal Eorigin (init)	olandara roloranoo ) (in
25< L <200	+/- 2
200< L <700	+/- 3
700< L <900	+/-4
900< L	+/-5

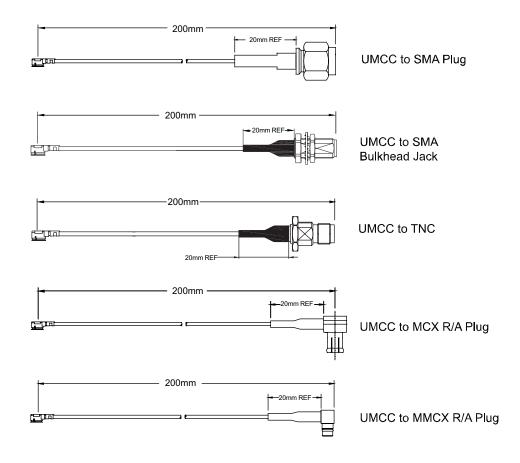
Note: Shortest length L is 25mm

Custom cable assembly lengths available. Contact Tyco Electronics with specific requirements.



## **Interseries Cable Assemblies**

	Part Number	Description	Cable Dia	UMCC Conn Type	Mated Height (H)
1	2032439-1	UMCC to STD SMA Plug	1.37mm		2.5mm
	2032440-1	UMCC to STD SMA BHD Jack	1.37mm		2.5mm
	2032445-1	UMCC to R/P SMA BHD Jack	1.13mm		2.5mm
/	2032446-1	UMCC to R/P TNC BHD Jack	1.13mm		2.5mm
/	2032407-2	UMCC to STD TNC BHD Jack	1.13mm		2.5mm
	2032441-1	UMCC to MCX R/A Plug	0.81mm	II	2.0mm
	2032442-1	UMCC to MCX R/A Plug	1.37mm		2.5mm
	2032443-1	UMCC to MMCX R/A Plug	0.81mm	II	2.0mm
	2032444-1	UMCC TO MMCX R/A Plug	1.37mm		2.5mm



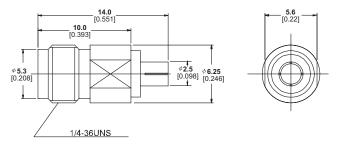
Standard length is 200mm. Custom cable assembly lengths and connector configurations are available. Contact Tyco Electronics with specific requirements.



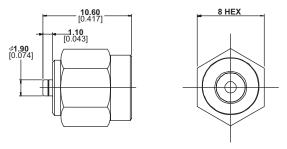
### **Adapters**



Part Number	Description	UMCC Conn Type
1775230-1	UMCC Plug to SMA Jack	/
1775227-1	UMCC Jack Receptacle to SMA Plug	11/111



Part Number 1775230

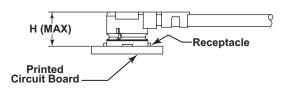


Part Number 1775227

Dimensions are millimeters [inches] unless otherwise specified



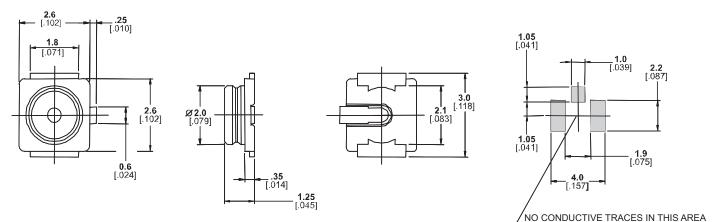
## PCB Receptacles





Part Number	Description	Mates with UMCC Cable Conn Type	Mated Height (H)	Packaging
1566230-1	UMCC PCB Receptacle	11/111	2.0mm/2.5mm	Tape (2500 pieces/reel)
1566230-2	UMCC PCB Receptacle	11/111	2.0mm/2.5mm	Bulk (500 pieces/bag)

#### **UMCC PCB Receptacle**



RECOMMENDED P.C.B PATTERN

Dimensions are millimeters [inches] unless otherwise specified



# **Application Notes**

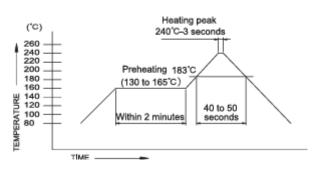
#### **Soldering Profile - SMT Receptacle**

#### **Recommended Temperature Profile (Reference)**

- The preferred technique for mounting the SMT Receptacle package is to reflow solder the device onto a PCB (Printed Circuit Board).
- 2) The maximum temperature for the lead of PCB surface does not exceed 240.
- 3) The right reflow soldering profile is for reference and will modify under individual different conditions.

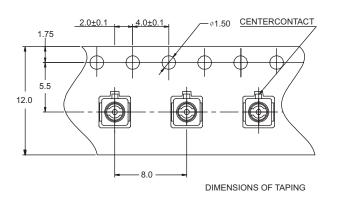
#### Hand Soldering (Reference only)

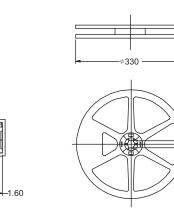
- 1) Soldering iron: The maximum temperature 240 .
- 2) Soldering period: within 5 seconds.



### **Tape and Reel Packaging Specifications**

#### **Standard Receptacles**





0.30

DIMENSIONS REEL (2500 PIECES/REEL)

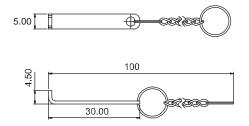
13.0

#### RECOMMENDED TEMPERATURE PROFILE (REFERENCE)

# **Application Notes**

#### **Extraction Tool**

Part Number: 1775231-1



#### Mating/Unmaking — Cable Plugs

- To mate the connectors, insert the cable plug into the SMT receptacle, making sure the cable plug is as vertical as possible and the mating axis of both connectors are aligned. Do not insert on an extreme angle.
- 2) To unmate the connectors, insert the end portion of the extraction tool under the SMT receptacle connector flanges and pull off vertically in the direction of the mating axis.

#### **Permissible Load**

Do not apply excessive load to the cable after the connectors are mated. Please refer to the permissible loads indicated in the figure to the right.

#### Disclaimer

While Tyco Electronics Corporation and its affiliates referenced herein ("Tyco Electronics") have made every reasonable effort to ensure the accuracy of the information in this catalog, Tyco Electronics does not guarantee that it is error free, nor does Tyco Electronics make any other representation, warranty or guarantee that the information is accurate, correct reliable or current.

Tyco Electronics reserves the right to make any adjustments to the information contained herein at any time without notice. Tyco Electronics expressly disclaims all implied warranties regarding the information contained herein, including, but not limited to, any implied warranties of merchantability or fitness for a particular purpose. Tyco Electronics' only obligations are those in the Tyco Electronics Standard Terms and Conditions of Sale, and in no case will Tyco Electronics be responsible for any incidental, indirect, or consequential damages arising from the sale, resale, or misuse of its products. Users should independently evaluate the suitability of, and test each product for, their application

 $\label{eq:copyright 2008 by Tyco Electronics Corporation. All Rights Reserved.$ 

TE LOGO and TYCO ELECTRONICS are trademarks.

HIROSE is a trademark of Hirose Electric U.S.A. Hirose Electric U.S.A. is not affiliated with the UMCC product. Other products, logos, and Company names mentioned herein maybe trademarks of their respective owners.

1-1773441-5\_08/08\_CCCE\_PDF





