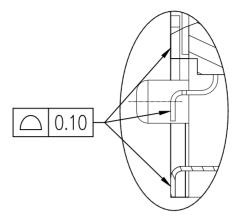
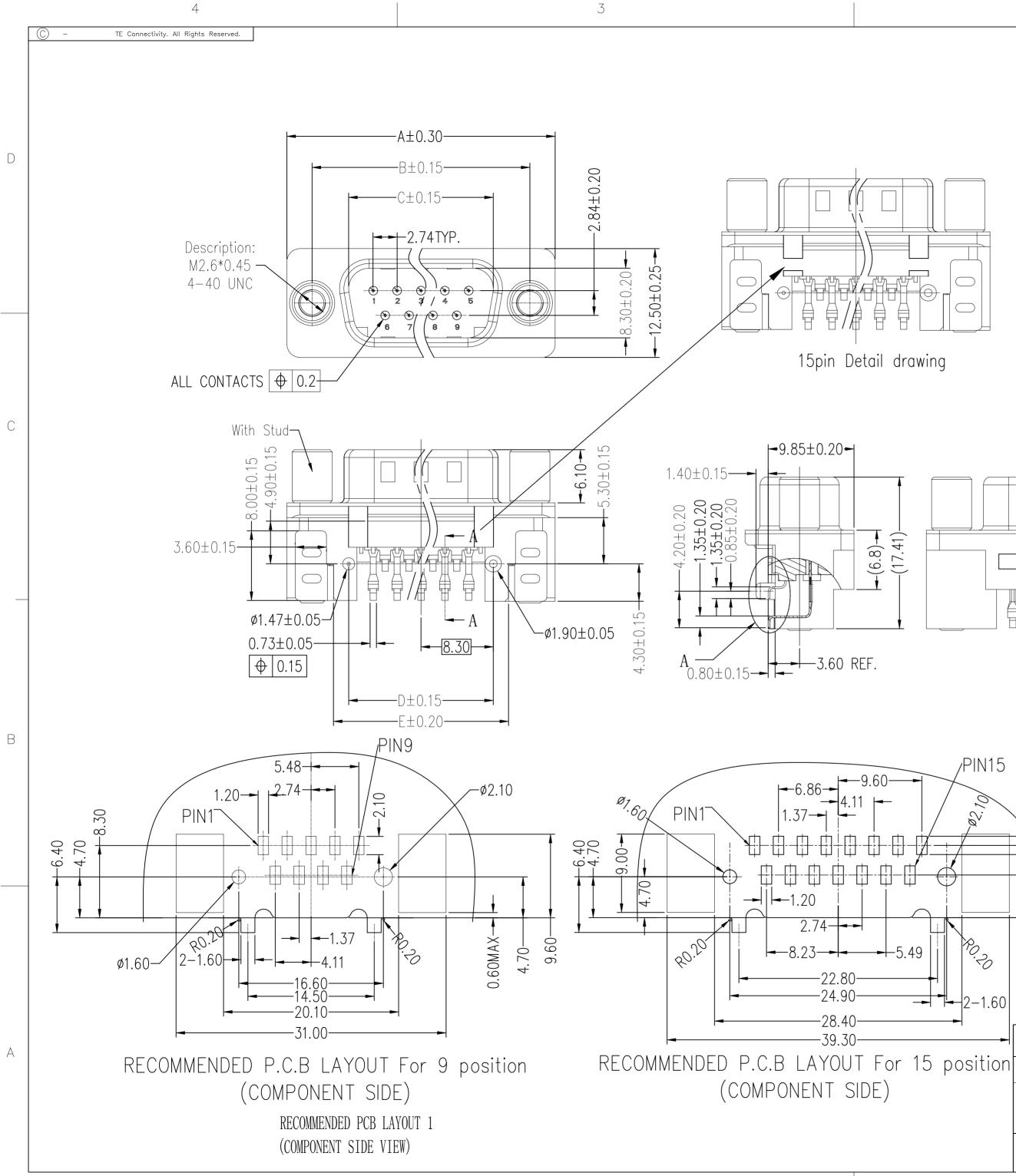


		1			
		REVISIONS			
Ρ	LTR	DESCRIPTION	DATE	DWN	APVD
	A1	REVISED PER ECN-22-178817	110CT2022	PT	SZ





15P	39.20	33.32	25.25	24.90	28.40
9P	30.80	25.00	16.90	16.60	20.10
PINS	Α	В	С	D	E



1471-9 (1/15)

2						1				
					SIONS					
		P LTR	SEE SHEET 1		RIPTION		DATE	DWN	APVD	
			JLL JHLLI	1						
										D
										D
		NATEO								
		NOTES:		<b>.</b> 7 ∩ Λ						
			nt Rating act Resis			Max				
			stand Vol						-	
Detail A Scale 2:1			ation Res	0						
wing		5,0per	ation Ten	nperatu	<b>re:</b> -5	5°C to	+105°C			
		6.Insul	ator Mate	erial:						
		,	tempera		astics,	UL94V-	-0, Blac	ck		С
			act Mate		pper a	lloy				Ŭ
			act Platir	0						
			Gold on							
			~200u"T							
			'Nickel u		0	verall.				
			Steel, N Fixed Pla			over N	ickel pl	ated		
		,	Brass, N				ickei pi	uleu	_	
				,						
	L UUDE		<b>mended</b>   oldering,P			ure <sup>,</sup> 260	)+5°05s	<u>N</u>		
	YWWD)	11/ 5/	oracring,r	CUR (CI	nperut	UI C, ZOC	$1 \pm 0,03$	)		2
(X-2394033-X)				1		1				2394033
			15P	39.20	33.32	25.25		28.40		239
			9P	30.80	25.00	16.90	16.60	20.10		В
PIN15			PINS	A	В	С	D	E		
₹2.10 -2.10										
		150	M2.6*(	0.45	3-23	94033-	5 4-23	94033-	-5	
		15P	4-40	UNC	3-23	94033-	4 4-23	94033-	-4	
w/	Stud		M2.6*0.45		1-23	1-2394033-5 2-2394033-5				
9 6.4		9P	4-40	UNC	1-23	94033-	4 2-23	94033-	-4	
		Pos.	DESCRI	PTION	REEL	PACKIN	G TRAY	PACKI	٧G	

THIS DRAWING IS A CONTROLLED DOCUMENT.

PLC

PLC PLC PLC PLC

INISH

TOLERANCES UNLESS OTHERWISE SPECIFIED:

 $\begin{array}{cccc} \pm & - \\ \pm & - \\ \pm & 0.25 \\ \pm & - \\ + \end{array}$ 

± –

APVD

WEIGHT

PRODUCT SPEC

APPLICATION SPEC

USTOMER DRAWING

DIMENSIONS

mm

 $\bigoplus$ 

MATERIAL

А

RESTRICTED TO

\_\_\_\_

2 OF 5 REV A1

PRODUCT FAMILY TABLE

TE Connectivity

D-sub Header, Plug, SMT

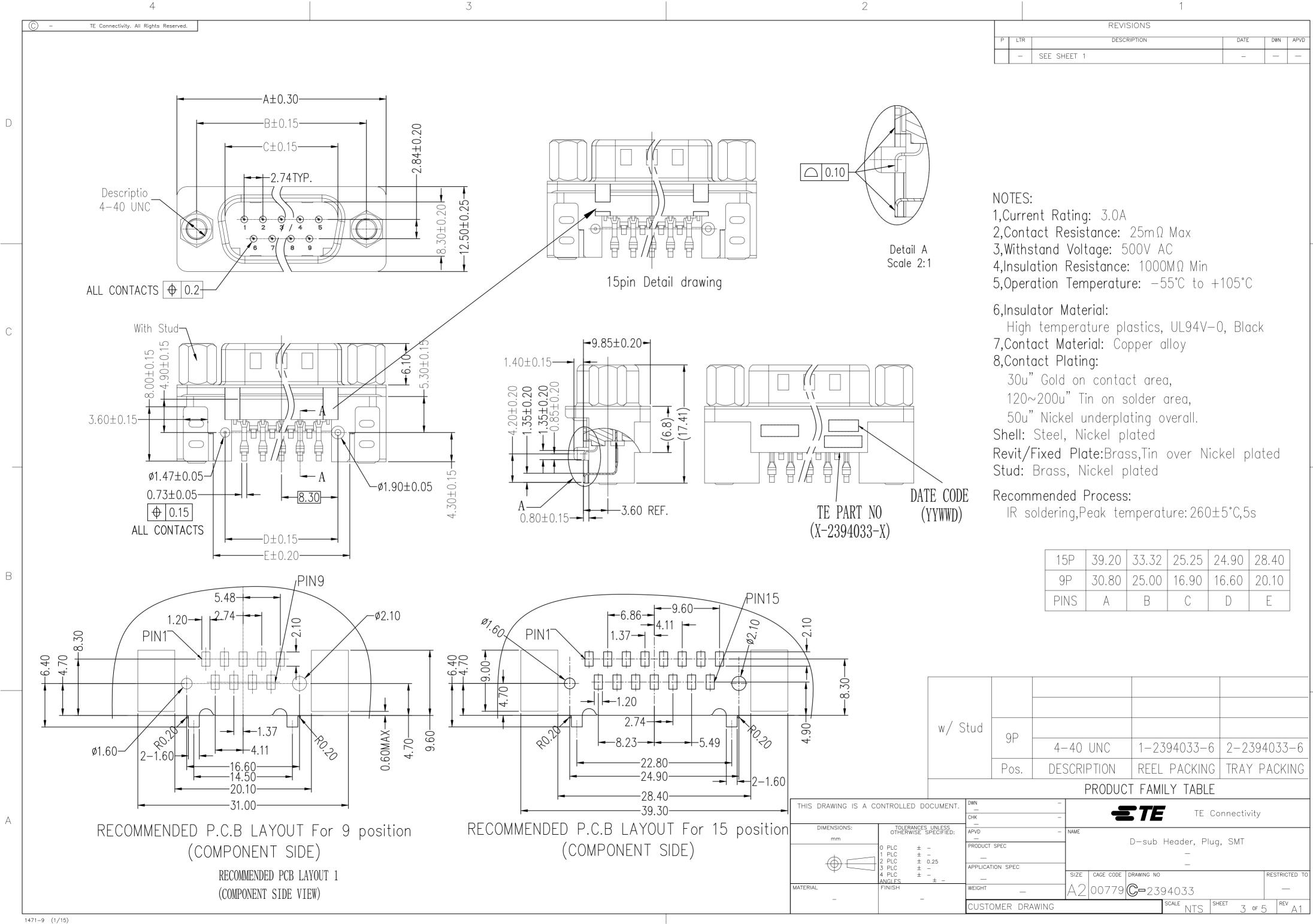
scale 1:1 Sheet

**≤**TE

SIZE CAGE CODE DRAWING NO

A2 00779 **C-**2394033

NAM



		REVISIONS			
Ρ	LTR	DESCRIPTION	DATE	DWN	APVD
	_	SEE SHEET 1	_	_	_

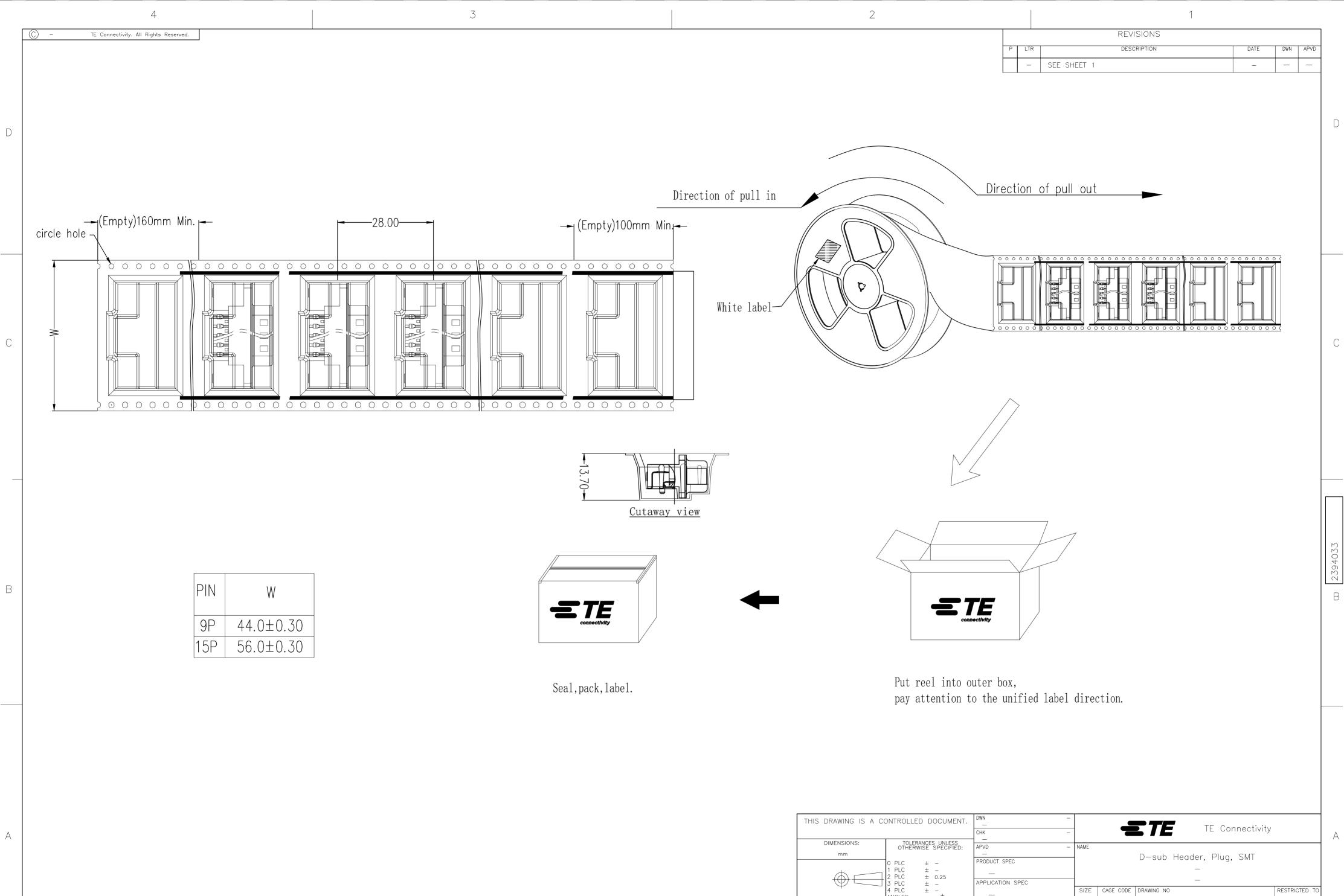
D

С

239

В

А



MATERIAL

\_

INISH

A2 00779 **C-**2394033

SCALE NTS

SHEET

—

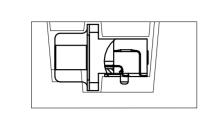
4 OF 5 REV A1

WEIGHT

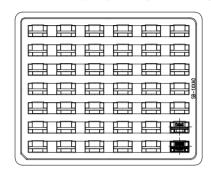
\_

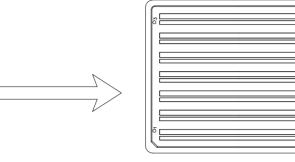
CUSTOMER DRAWING

1471-9 (1/15)

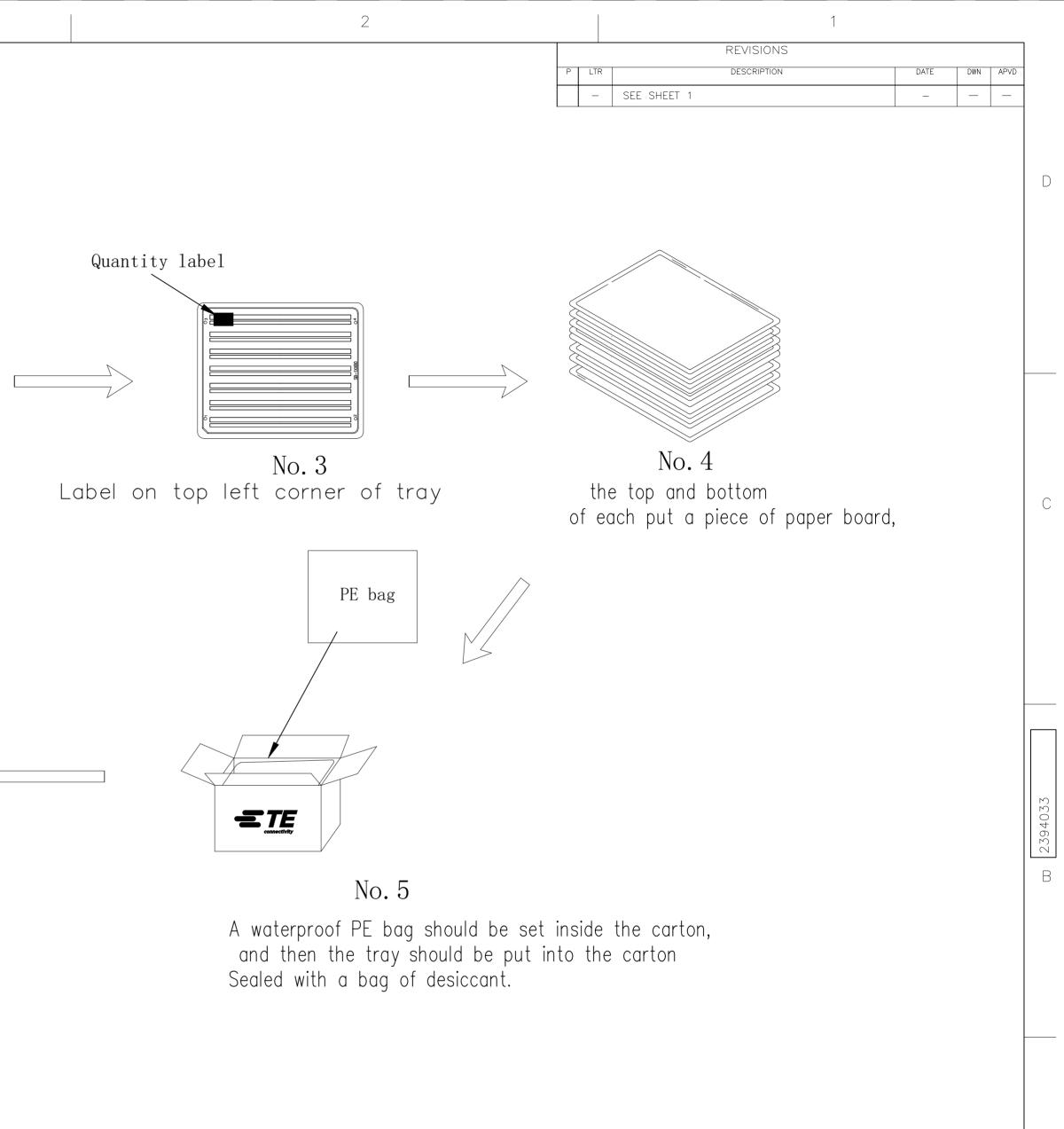


Product piping diagram





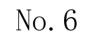
3



No. 1 put the product into the tray

No. 2 Cover the tray





Seal and label the box

Explain:

4

TE Connectivity. All Rights Reserved.

- Put the product into the tray as shown in the figure
  Pay attention to the consistency of label style position and direction;

А

D

С

В

1471-9 (1/15)

ANGLES ±				
DIMENSIONS:  TOLERANCES UNLESS OTHERWISE SPECIFIED:  -    mm  0  PLC  +    0  PLC  +    1  PLC  +    2  PLC  +    3  PLC  +    4  PLC  +	THIS DRAWING IS A (	CONTROLLED DOCUMENT.	DWN -	
mm  OTHERWISE SPECIFIED:  APVD  -  NAME    0  PLC  ±  -  -  D-sub Header, Plug, SMT    1  PLC  ±  -  -  -    2  PLC  ±  0.25  -  -    3  PLC  ±  -  -  -    4  PLC  ±  -  -  -    4  PLC  ±  -  -  SIZE  CAGE CODE  Drawing NO			СНК –	
mm  O PLC  ±  -  D-sub Header, Plug, SMT    0  PRC ±  -  -  -    1  PLC  ±  -  -    2  PLC  ±  0.25  -    3  PLC  ±  -    4  PLC  ±  -	DIMENSIONS:	TOLERANCES UNLESS		NAME .
0  PLC  ±  -  D-Sub Hedder, Plug, SMI    1  PLC  ±  -  -    2  PLC  ±  0.25  -    3  PLC  ±  -    4  PLC  ±  -    4  PLC  ±  -    ANDLES  ±  -		OTHERWISE SPECIFIED:	APVD -	NAME
$ \begin{array}{c ccccccccccccccccccccccccccccccccccc$	mm		—	D-sub Header Plug SMT
$ \begin{array}{c ccccccccccccccccccccccccccccccccccc$			PRODUCT SPEC	
2  PLC  ±  0.25				_
3 PLC ± - 4 PLC ± - ANGLES ± - ANGLES ± -		1	_	
4 PLC ± - ANGLES ± -	(()) +	+1	ADDUCATION SDEC	
		-	APPLICATION SPEC	
$\frac{\text{ANGLES} \pm}{\text{MATERIAL}} = \frac{\text{ANGLES} \pm}{\text{FINISH}} = \frac{\text{AP}(1)}{\text{Weight}} = \frac{\text{AP}(1)}{\text{AP}(1)} = \text{A$				SIZE   CAGE CODE   DRAWING NO   RESTRICTED TO
MATERIAL FINISH WEIGHT _ $A200779$ $G=2394033$ -		ANGLES ± -		
	MATERIAL	FINISH	WEIGHT	$  \Lambda \gamma   0 0 770   \bigcirc 2704077 $
			_	AZ[00773]G-2394033
	-	-		SCALE SHEET REV
CUSTOMER DRAWING			CUSIOMER DRAWING	SOUL NITS SOF 5 100 A1

А