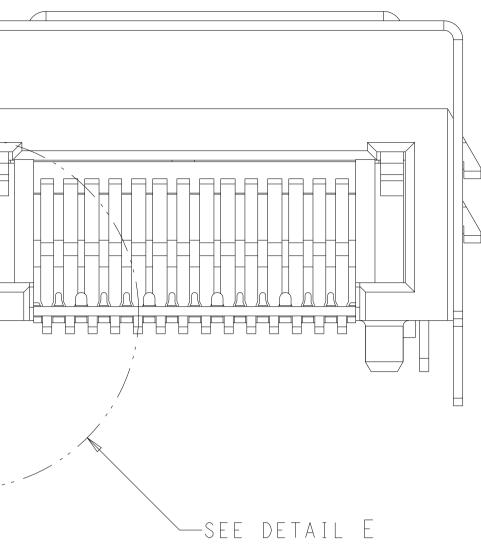
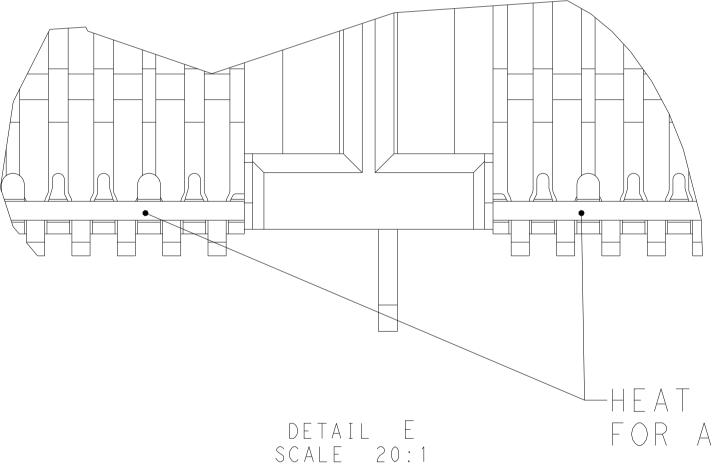


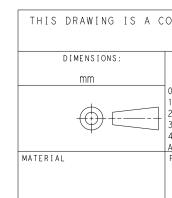
A C	ONTROLLED DOCUMENT.	DWN 12MAR2018 В. MATTHEWS снк 12MAR2018 D. HARMON	TE Connectivity
	TOLERANCES UNLESS OTHERWISE SPECIFIED:	APVD 12MAR2018 D. HARMON	RECEPTACLE ASSEMBLY, RIGHT ANGLE,
	0 PLC ±- 1 PLC ±- 2 PLC ±- 3 PLC ±-	PRODUCT SPEC 108-130021 APPLICATION SPEC	84 POSITON, SLIVER 2.0 -
	4 PLC ±- ANGLES ±-	114-130015	SIZE CAGE CODE DRAWING NO RESTRICTED TO
	FINISH	WEIGHT _	A - C-2331814 -
		CUSTOMER DRAWING	SCALE 10:1 SHEET 1 OF 6 REV C 1

	8 THIS DRAWING IS UNPUBLISHED.	RELEASED FOR PUBLICATION	7 20	6
D	C COPYRIGHT 20 BY -	ALL RIGHTS RESERVED.		N F - F
С				
В				
A				









		REVISIONS			
Р	LTR	DESCRIPTION	DATE	DWN	APVD
	-	SEE SHEET 1	-	-	-

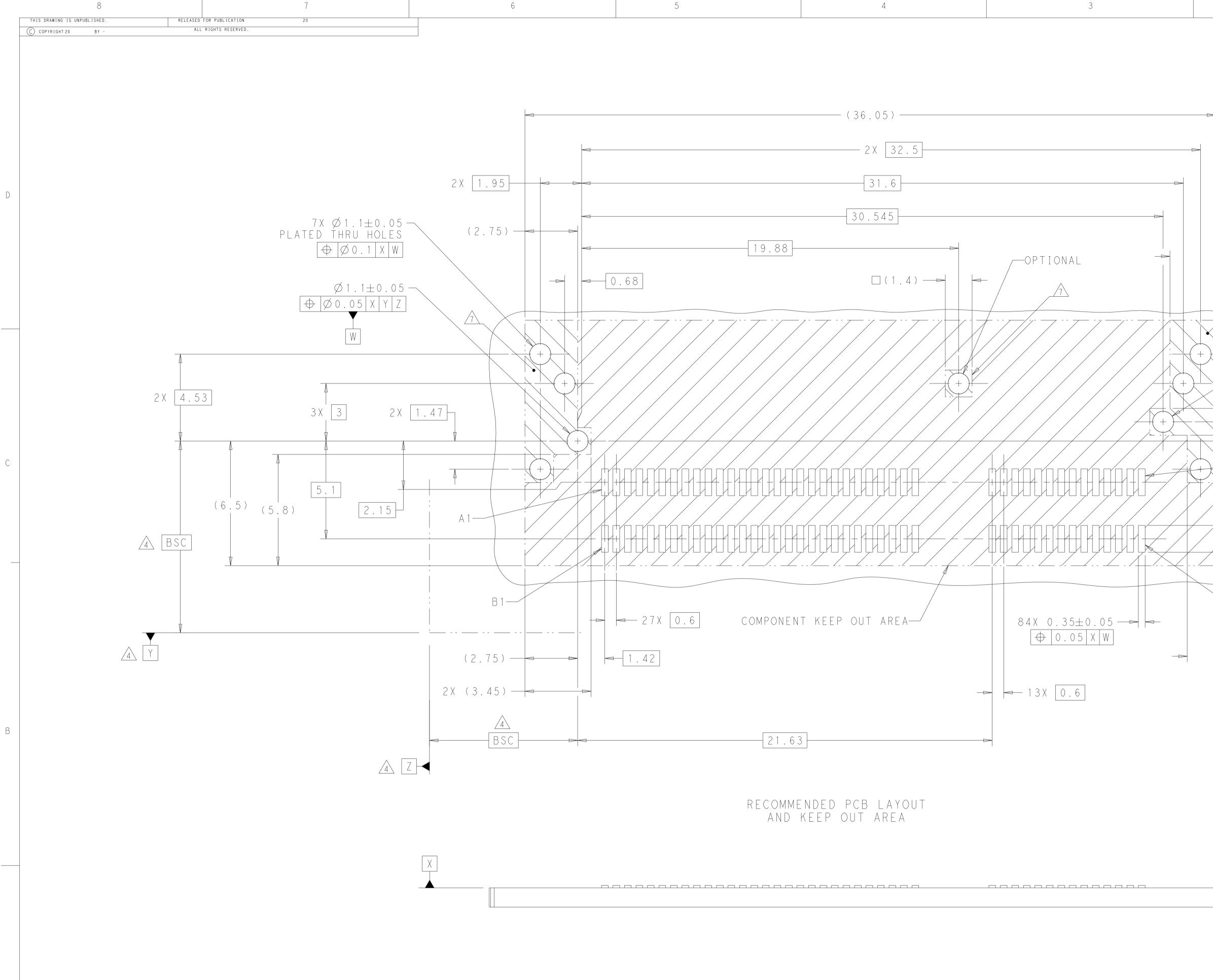
1



HEAT STAKING FOR ALL PART NUMBERS

С	ONTROLLED DOCUMENT.	DWN 12MAR2018 B. MATTHEWS CHK 12MAR2018 TE Connectivity
	TOLERANCES UNLESS OTHERWISE SPECIFIED:	D. HARMON APVD 12MAR2018 NAME
	0 PLC ±-	<u>D. HARMON</u> RECEPTACLE ASSEMBLY, RIGHT ANGLE,
1	1 PLC ±- 2 PLC ±-	84 POSITON, SLIVER 2.0 -
	3 PLC ±- 4 PLC ±- ANGLES ±-	APPLICATION SPEC 114-130015 SIZE CAGE CODE DRAWING NO RESTRICTED TO
	FINISH	$\frac{114}{WE1GHT}$ - A 1 - C - 2331814 -
		CUSTOMER DRAWING SCALE 10:1 SHEET 2 6 REV C 1

В



А

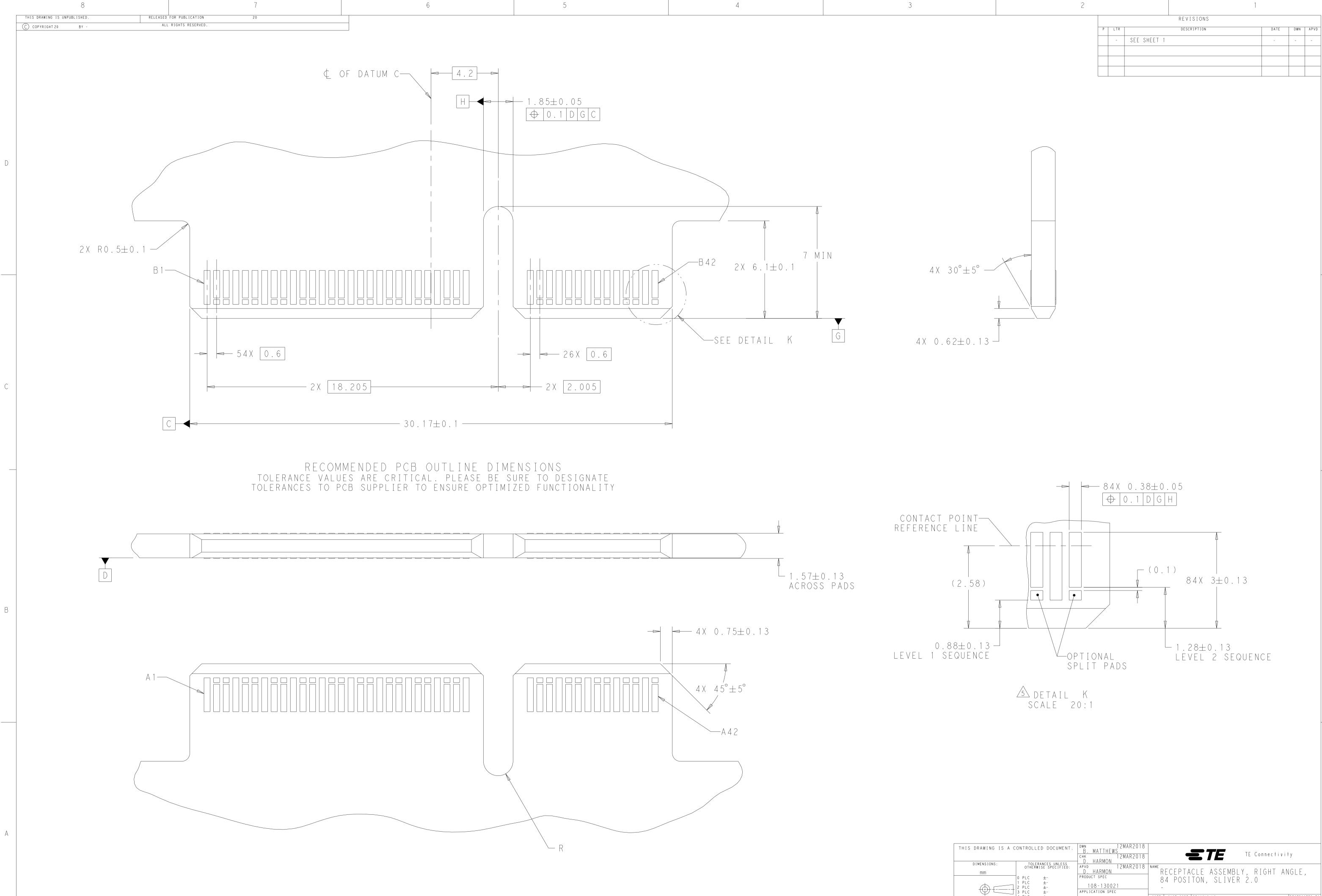
4805 (3/13)

THIS DRAWING IS A DIMENSIONS: mm MATERIAL

2						1			
				REVIS			0		
	P	LTR -	SEE SHEET 1	DESCRIF	211ON		DATE -	DWN -	APVD -
			JLL JIILLI I				-	-	-
(2.4)									
7									
					<u>_</u>				
\setminus	1		\wedge E						
	. =	± 0	. 0 5						
\square	φ	0.	05 X W						
			1	Ļ					
			7	V					
			L 2 X	(1.4)					
				Δ					
		L	7		(12.8)				
A 4 2									
			<u>M</u>						
			Т́ (6	5.8)					
V	2 X	(,	4.33)						
<u> </u>			$\overline{\mathbf{v}}$	W	∇				
			Ψ	Ψ	V				
—B 4 2 <u> </u>	4 X	1.	4±0.05						
		0.							
	T	. •							
— 2X (1.5)									

С	ONTROLLED DOCUMENT.	DWN 12MAR2018 B. MATTHEWS TE Connectivity CHK 12MAR2018
1	TOLERANCES UNLESS OTHERWISE SPECIFIED: 0 PLC ±- 1 PLC ±- 2 PLC ±- 3 PLC ±- 3 PLC ±-	D. HARMON APVD 12MAR2018 D. HARMON PRODUCT SPEC 108-130021 APPLICATION SPEC APPLICATION SPEC
_	A PLC ±- ANGLES ±- FINISH	114-130015 SIZE CAGE CODE DRAWING NO RESTRICTED TO WEIGHT - C=2331814 -
		CUSTOMER DRAWING SCALE 1:1 SHEET 3 OF 6 REV C 1

В

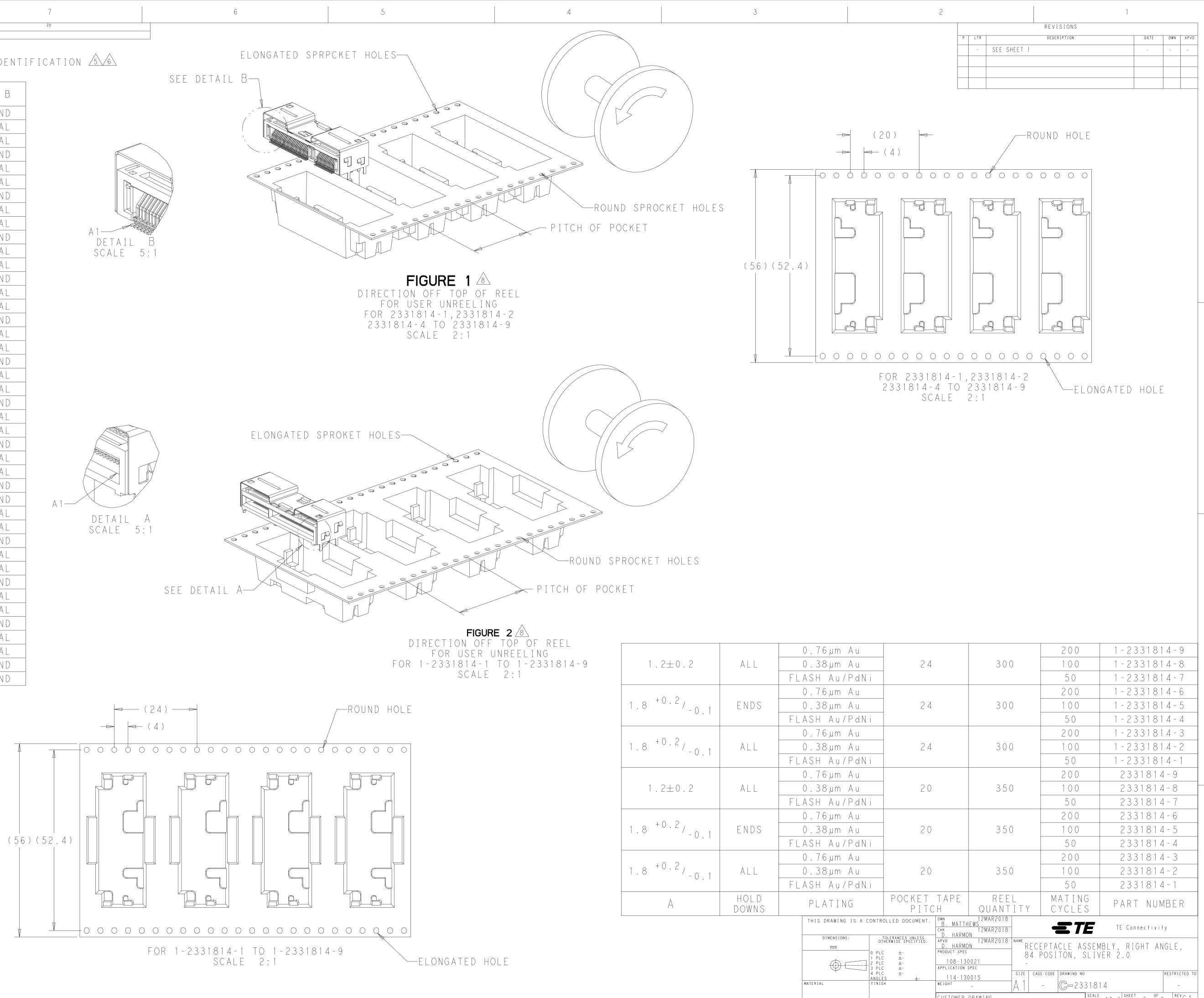


5	Λ	2	
		\checkmark	

С	ONTROLLED DOCUMENT.	DWN 12MAR2018 B. MATTHEWS TE Connec CHK 12MAR2018	tivity
	TOLERANCES UNLESS	D. HARMON	y
	OTHERWISE SPECIFIED:	D. HARMON RECEPTACLE ASSEMBLY, RIGH	FANGLE,
_	0 PLC ±- 1 PLC ±-	PRODUCT SPEC 84 POSITON, SLIVER 2.0	
+	2 PLC ±- 3 PLC ±-	108-130021 _ APPLICATION SPEC	
	4 PLC ±- ANGLES ±-	114-130015 SIZE CAGE CODE DRAWING NO	RESTRICTED TO
	FINISH	WEIGHT - A 1 - C - 2331814	-
		CUSTOMER DRAWING SCALE 1:1 SHEET 4	of 6 RevC1

MATERIAL

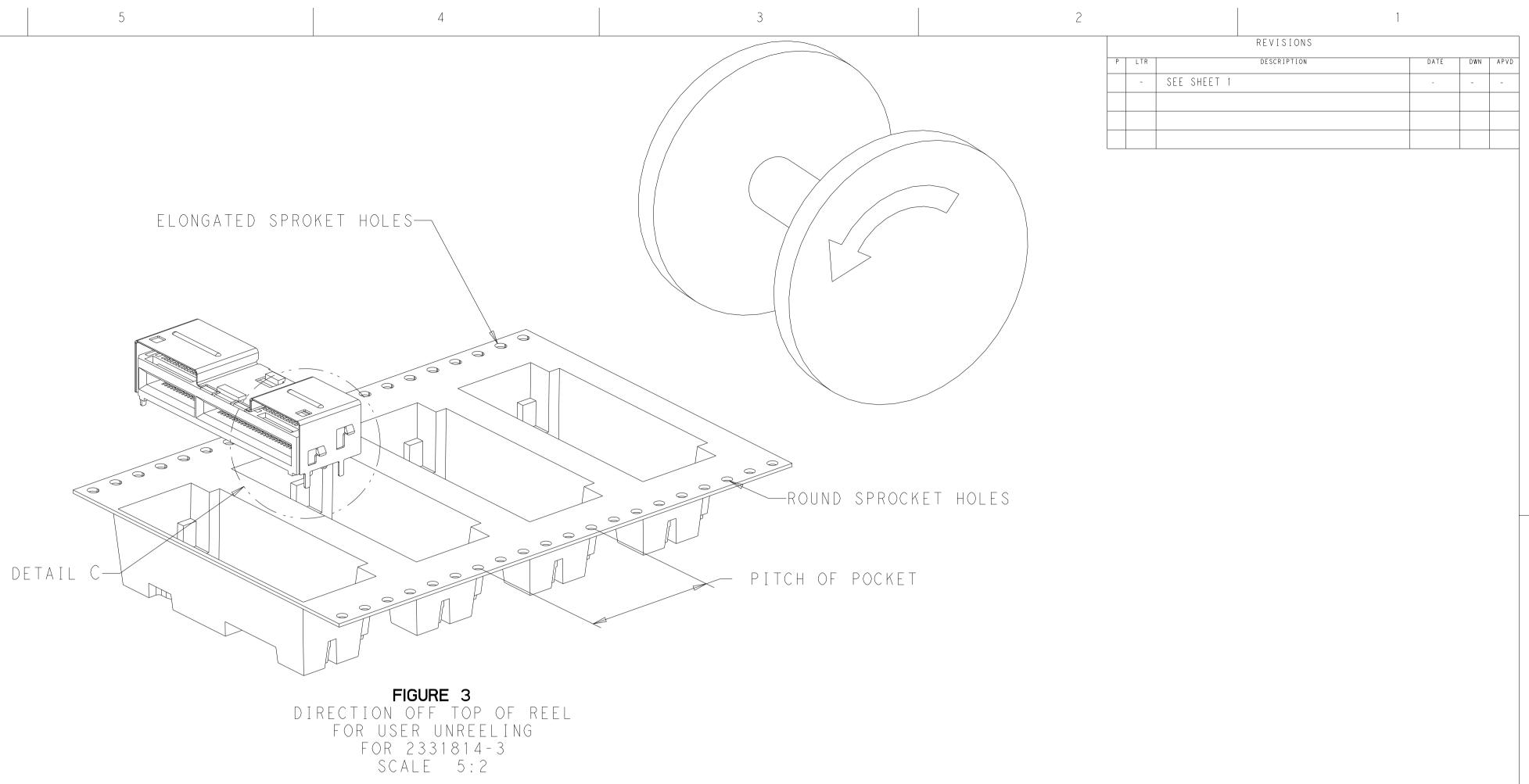
	8			7		6
	THIS DRAWING IS UNPUBLISHED.		FOR PUBLICATION RIGHTS RESERVED.	20		
	C) COPYRIGHT 20 BY -					
	TABLE 1 · COI	NNECTOR CON	TACT IDENT	IFICATION 56		ELONGATED SPR
					SEE DETAIL	R
	CONTACT NUMBER	SIDE A	SIDE B		JEE DETAIL	
		GROUND	GROUND			
	2	SIGNAL	SIGNAL	_		
	3	SIGNAL	SIGNAL	_		
	4	GROUND	GROUND			
	5	SIGNAL	SIGNAL			
D	6	SIGNAL	SIGNAL			
	7	GROUND	GROUND			
	8	SIGNAL	SIGNAL			
	9	SIGNAL	SIGNAL			
	1 0	GROUND	GROUND	A 1		
	1 1	SIGNAL	SIGNAL	– DETAIL SCALE 5	Б 5 : 1	
	1 2	SIGNAL	SIGNAL		· · ·	
	1 3	GROUND	GROUND			
	1 4	SIGNAL	SIGNAL			
	1 5	SIGNAL	SIGNAL	_		
	16	GROUND	GROUND			
	1 7	SIGNAL	SIGNAL			
	18	SIGNAL	SIGNAL	_		
	19	GROUND	GROUND	_		
	20	SIGNAL	SIGNAL	_		
	21	SIGNAL	SIGNAL	_		
	22	GROUND	GROUND	_		
	23	SIGNAL	SIGNAL	_		
С	24	SIGNAL	SIGNAL		>	ELONGATED SF
	25	GROUND	GROUND			LLONOAILD JI
	26	SIGNAL	SIGNAL	ELECTEDED E		
	27	SIGNAL	SIGNAL		T.	
	28	GROUND	GROUND			
	29	GROUND	GROUND	A 1		
	30	SIGNAL	SIGNAL	DETAIL	Δ	
	3 1	SIGNAL	SIGNAL	_ SCALE 5:	· 1	
	32	GROUND	GROUND			
	33	SIGNAL	SIGNAL			
	3 4	SIGNAL	SIGNAL			
	35	GROUND	GROUND			
	36	SIGNAL	SIGNAL		SEE DETAIL	
	37	SIGNAL	SIGNAL			The second secon
	38	GROUND	GROUND			
	39	SIGNAL	SIGNAL			
	40	SIGNAL	SIGNAL			
В	4 1	GROUND	GROUND			
	4 2	GROUND	GROUND			
				_		

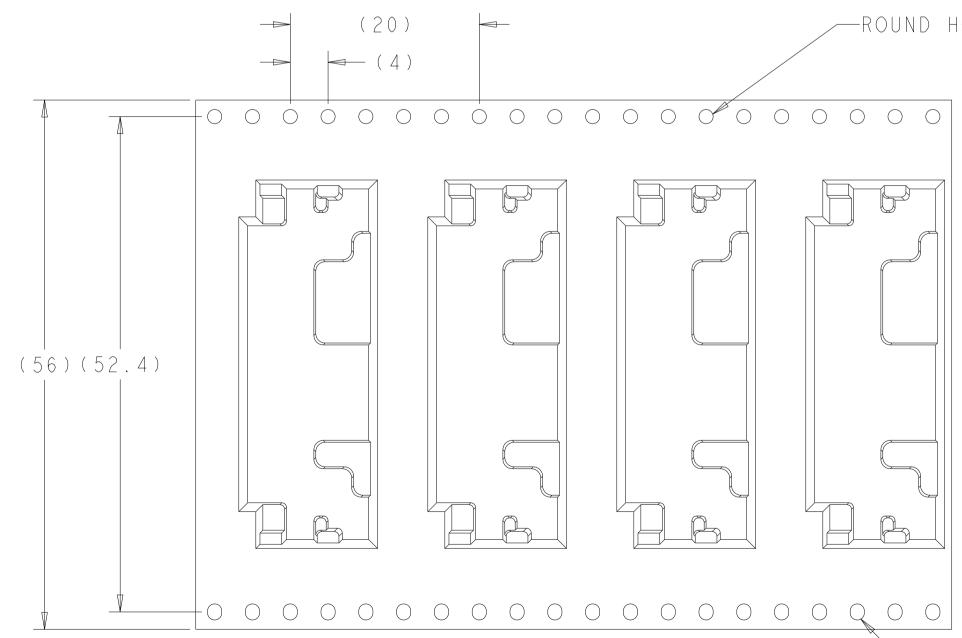


А

			200	1 - 2 3 3 1 8 1 4 - 9	
	24	300	100	1 - 2 3 3 1 8 1 4 - 8	В
Ni			50	1 - 2 3 3 1 8 1 4 - 7	
			200	1 - 2 3 3 1 8 1 4 - 6	
	24	300	100	1 - 2 3 3 1 8 1 4 - 5	
Ni			50	1 - 2 3 3 1 8 1 4 - 4	
			200	1 - 2 3 3 1 8 1 4 - 3	
	24	300	100	1 - 2 3 3 1 8 1 4 - 2	
Ni			50	1 - 2 3 3 1 8 1 4 - 1	
			200	2331814-9	
	20	350	100	2331814-8	
Ni			50	2331814-7	
			200	2331814-6	
	20	350	100	2331814-5	
Ni			50	2331814-4	
			200	2331814-3	
	20	350	100	2331814-2	
Ni			50	2331814-1	
	POCKET TAPE PITCH	REEL QUANTITY	MATING CYCLES	PART NUMBER	А
	DLLED DOCUMENT. B. MATTH CHK D. HARMC	12MAR2018	E TE	TE Connectivity	
0 PLC 1 PLC	UCLERANCES UNLESS APVD HERWISE SPECIFIED: D. HARMC ±- PRODUCT SPEC ±- 108-130	12MAR2018 N RECI 841	EPTACLE ASSEM POSITON, SLIV	1BLY, RIGHT ANGLE, /ER 2.0	
3 PLC 4 PLC <u>ANGLE</u> FINIS	±- s ±- н weight	- A 1	e code drawing no - C - 2 3 3 1 8 scale	SHEET OF REVOX	
	CUSTOMER	DKAWING		10:1 sheet 5 of 6 rev C 1	

8		7	6	
THIS DRAWING IS UNPUBLISHED.	RELEASED FOR PUBLICATION ALL RIGHTS RESERVED.	20		
D				
	CERECE CERECE CERECE			
				SEE [
	A 1 — DE T SC A	AIL C LE 5:1		
С				
В				
A				





FOR 2331814-3 SCALE 5:2

THIS DRAWING IS A DIMENSIONS: mm	DIMENSIONS:
mm	mm
\$	

В

P ----ELONGATED HOLE

CONTROLLED DOCUMENT.		DWN 12MAR2018 B. MATTHEWS CHK 12MAR2018	1			TE Connectivity			
	TOLERANCES UNLESS OTHERWISE SPECIFIED: 0 PLC ±- 1 PLC ±- 2 PLC ±-	D. HARMON APVD 12MAR2018 D. HARMON PRODUCT SPEC 108-130021	RECEPTACLE ASSEMBLY, RIGHT ANGLE, 84 POSITON, SLIVER 2.0						
	3 PLC ±- 4 PLC ±- ANGLES ±-	APPLICATION SPEC 114-130015	SIZE	CAGE CODE	DRAWING NO			RES	TRICTED TO
	FINISH	WEIGHT _ CUSTOMER DRAWING	AI	_	<u>C</u> -233	31814 scale 10:1	SHEET 6	0F 6	-