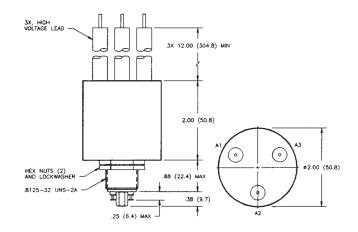


# **K64 & H-25 Series — 50 kV Relays**

# **K64C** Make Only Load Switching **Product Facts for K64C**

- SF-6 gas-filled relay ideal for high voltage isolation or "make only" power switching
- 50 kV rating in compact package
- High voltage leads and encapsulation allow full operation in air



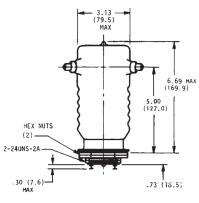


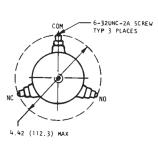
## H-25 Make & Break Load **Switching**

#### **Product Facts for H-25**

- Vacuum relay provides low contact resistance
- Vacuum dielectric for power switching low current loads







### **Product Specifications for** K64C and H-25

**Contact Arrangement** — SPDT

 $\mathbf{Contact}\;\mathbf{Form} - \mathbf{C}$ 

Test Voltage, DC or 60 Hz (Peak) —

K64C — 55 kV H-25 — 60 kV

Rated Operating Voltage (Peak) —

DC or 60 Hz — 50 kV

Continuous Carry Current, Max. —

DC or 60 Hz — K64C — 10 A H-25 — 30 A

Coil Hi-Pot (Vrms, 60 Hz) - 500 A

Contact Resistance, Max. -

K64C — 1.0 ohm\*

H-25 — 0.015 ohm

Operate Time, Max. —

K64C — 15 ms

H-25 — 60 ms

Release Time, Max. —

K64C — 15 ms

H-25 — 60 ms

Shock, 11ms, 1/2 Sine (Peak) -

K64C — 10 g H-25 — 15 g

Vibration -

Peak — 10 g (55 to 500 Hz)

**Operating Ambient Temperature** 

**Range** — -55°C to +85°C

Mechanical Life -

K64C — 1 million cycles H-25 —500,000 cycles

Weight, Nominal -

K64C — 340 g (12 oz.)

H-25 — 850.5 g (30 oz.)

#### Note:

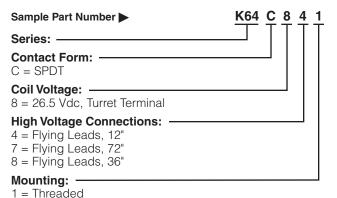
\*Contact resistance for gas-filled relays measured at 28 Vdc, 1 Amp

## **Coil Data**

K64C	H-25
26.5 Vdc	26.5 Vdc
18 Vdc	16 Vdc
1-10 Vdc	1-10 Vdc
Ω 08	120 Ω
	26.5 Vdc 18 Vdc 1-10 Vdc

Ratings listed are for 25°C, sea level conditions

### **Ordering Information**



For factory-direct application assistance. dial 800-253-4560, ext. 2055, or 805-220-2055.

www.te.com