

DH-14 and DH-21 Series, Rated up to 25 Amps, 28 Vdc

Product Facts

- SPDT, 1 NO, 1 NC, Double Break
- **■** Hermetically Sealed
- DH21 Series has magnetically latched contacts
- Meets many requirements of MIL-PRF-6106



Performance Data

Electrical Characteristics

Contact Arrangement — SPDT, 1 NO, 1 NC, Double Break Rated Operating Voltage — 28 Vdc

Resistive Rating — 25 Amps Inductive Rating — 25 Amps Motor Rating — 15 Amps

General Characteristics

Temperature Range — -55°C to +71°C

Operating Cycles (Life) at Rated Resistive Load, Min. — 50,000 cycles

Operating Cycles (Life)
Mechanical, Min. — 100,000 cycles
Dielectric Strength —

All Circuits to Ground — 1,250 Vrms Circuit to Circuit — 1,250 Vrms Coil to Ground and Aux. Contacts — 1,000 Vrms

Altitude Max. — 80,000 ft. Weight — .39 lbs

Coil Characteristics

Duty Cycle -

Continuous (Type A, See diagram below), Continuous with suppression (Type B, See diagram below) or Intermittent (Type C)

Operating Voltage, Nom. — 28 Vdc

Pickup Voltage @ 25°C, Max. —

Dropout Voltage @ 25°C, Max.—1.0 to 7 Vdc

Coil Type



A — Continuous

+X1 OOBSERVE POLARITY -X2 O

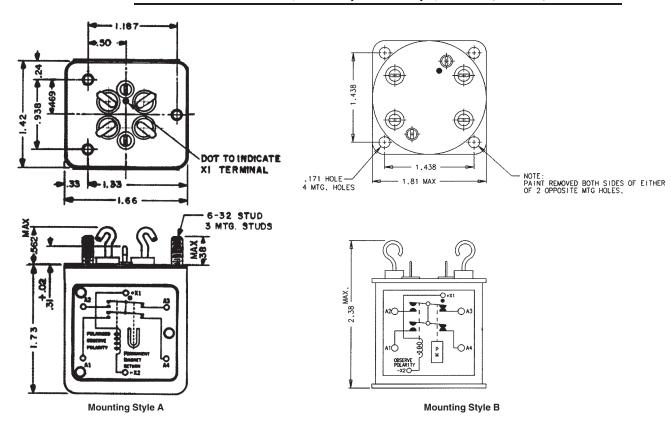
B — Continuous with Suppression

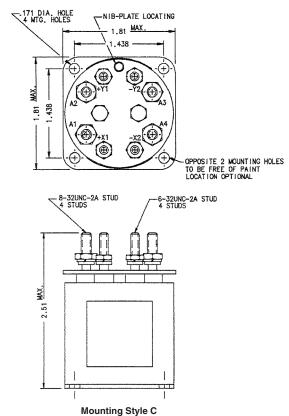
C — Intermittent

For factory-direct application assistance, phone 419-521-9500 or fax 419-526-2749.



DH-14 and DH-21 Series, Rated up to 25 Amps, 28 Vdc (Continued)



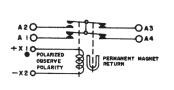


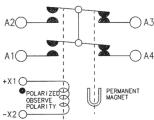
For factory-direct application assistance, phone 419-521-9500 or fax 419-526-2749.

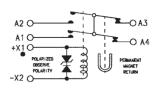


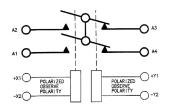
DH-14 and DH-21 Series, Rated up to 25 Amps, 28 Vdc (Continued)

Circuit Configurations (Consult factory for other available circuit configurations)









Circuit Configuration 1

Circuit Configuration 2

Circuit Configuration 3

Circuit Configuration 4

HARTMAN Part Number	Construction Type	Mounting Style	Coil Type	Circuit Config.	TE Part Number
DH-14A	Hermetically Sealed	Α	Α	1	1616089-1
DH-14AL	Hermetically Sealed	В	Α	2	1616089-2
DH-14AT	Hermetically Sealed	Α	В	3	1616089-3
DH-21N*	Hermetically Sealed	С	С	4	1616026-2

^{*}DH21N is a magnetically latched unit. Contacts will remain in position until the opposing coil is pulsed.

For factory-direct application assistance, phone 419-521-9500 or fax 419-526-2749.

For additional support numbers

please visit www.te.com