B-138 Series, Rated up to 60 Amps, 115/200 VAC, 400 Hz

Product Facts

- TPST NO and TPDT NC
- Gasket sealed or Hermetically sealed
- 115/200 VAC, 400 Hz, 3 phase
- Auxiliary contacts available
- Meets the requirements of MIL-PRF-6106



Performance Data

Electrical Characteristics

Contact Arrangement — TPST NO and TPDT NC

Rated Operating Voltage — 115/200 VAC, 400 Hz, 3 phase

Current, Resistive — 60 Amps

Current, Inductive — 60 Amps Current. Motor — 60 Amps

Current, Rupture — 600 Amps

General Characteristics

Temperature Range — -55°C to +71°C

Operating Cycles (Life) at Rated Resistive Load, Min. — 50,000 cycles

Operating Cycles (Life)
Mechanical, Min. — 100,000 cycles

Dielectric Strength —

All Circuits to Ground — 1,500 Vrms Circuit to Circuit — 1,500 Vrms Coil to Ground and Aux. Contacts — 1,000 Vrms

Altitude Max. — 50,000 ft.

Weight, Nominal — 1.50 to 2.0 lbs

Coil Characteristics

Duty Cycle — Continuous or continuous with suppression

Operating Voltage, Nom. — 28 Vdc Pickup Voltage, Max. @ 85°C —

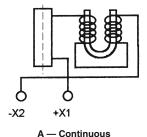
Dropout Voltage, Max. — 1.5 to 7 Vdc

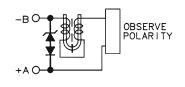
Coil Current @ 29 Vdc Max. @

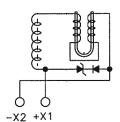
25°C — 0.5 Amps

Inrush — 5 Amps

Coil Type







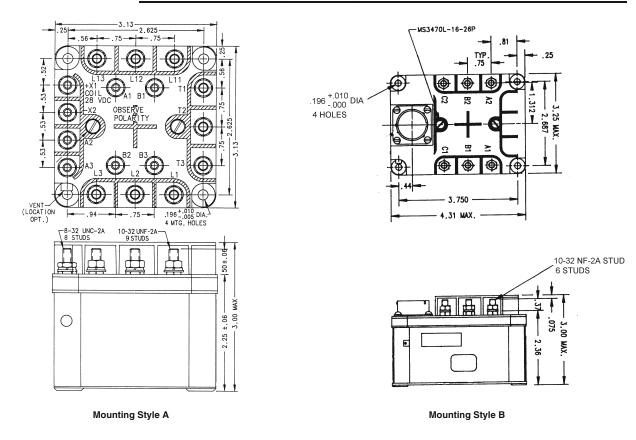
B — Continuous with Suppression

C — Continuous with Suppression

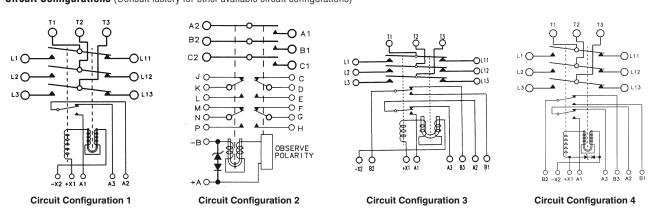
For factory-direct application assistance, phone 419-521-9500 or fax 419-526-2749.



B-138 Series, Rated up to 60 Amps, 115/200 VAC, 400 Hz (Continued)



Circuit Configurations (Consult factory for other available circuit configurations)



HARTMAN Part Number	Construction Type	Mounting Style	Coil Type	Circuit Config.	TE Part Number
B-138S	Gasket/Vented	В	В	2	1616002-5
B-138XEH	Gasket/Vented	Α	С	4	1616028-3
B-138BH	Gasket/Vented	Α	Α	1	1616028-1
B-138XAH	Gasket/Vented	Α	Α	3	1616028-2

For factory-direct application assistance, phone 419-521-9500 or fax 419-526-2749.

